

# Your Apple Can Pick a Winner

At the track—Harness Race Handicapper p. 68 At the tables—Viva Las Vegas p. 105





SPECIALLY TARGETED. Works in harmony with your z-card/cpm equipped Apple II. No more floppy shuffle. Fast one pass compiler that doesn't generate unnecessary intermediate files which require further assembly.

PROFESSIONALLY DESIGNED. Crafted by a project team with over 15 years of Pascal programming experience. A powerful Pascal that includes all the features necessary for professional program development including random files and dynamic strings.

INCREDIBLE SPEED. Resultant stand alone programs execute 10-20 times faster than the equivalent Basic or up to 4-1/2 times faster than U.C.S.D. programs.

CPM Apple UCSD Alcor Pascal TRADEMARK Digital Research Apple Computers University Calif. San Diego Alcor Systems POWERFUL TEXT EDITOR. Has Macro capability, reconfigurable and understands smart terminals.

EXCEPTIONAL DOCUMENTATION. Includes 250 page documentation pkg. that guides you step by step.

OPTIONAL ADVANCED DEVELOPMENT PKG. Includes Optimizer and Native Code Generator for even faster executing programs. ADP: \$125 + shipping.

ALCOR PASCAL: A new standard of excellence from the professionals at Alcor Systems.

CALL OR WRITE for a free 20 page technical brochure with all the facts. 214-226-4476. Pascal System: \$199 + shipping.

Alcor Systems
800 W. Garland Ave.
Garland, Texas 75040

**Dealer Inquiries Invited** 

Circle 1 on Reader Service card.



### AFTER YOUR FIRST DRIVE GO WITH AMDISK.

The AMDISK-I Micro-floppy disk system is an engineering breakthrough in disk size, storage capacity, media protection and user convenience. It's fully compatible with your Apple II\*® and Apple IIe and is furnished with an interconnect cable. Enjoy a full 286K storage† capability and the extra convenience of the new 3" hard plastic encased diskette. Packed 10 per box, the disk cartridge fits into a shirt pocket and is easy to mail.

Suggested Retail Price . . . . \$299 (3" cartridge \$6.99 ea.)

The Amdisk Single Drive system is ruggedly constructed for years of trouble-free operation and is backed with our 90 day warranty on parts and labor.

Just circle the reader service number for complete specifications.

\* Apple II is a registered trademark of Apple Computer, Inc.


† Requires recording on both sides

2201 Lively Blvd. • Elk Grove Village, IL 60007 (312) 364-4180 TLX: 25-4786





Your Apple can pick a winner, p. 68 and p. 105.



All-American Program, p.100.

### **DEPARTMENTS**

**Hot Cider** 

inCide Out

by Wayne Green

Fermentations	12
Letters	18
Applesoft Adviser	24
Basic Apple graphics	
The Assembly Advantage	36
Control structures	
Bent on Business	<b>52</b>
Goof-proof your program	
Fudge It!	<b>58</b>
Shape sequence animation	
Hints 'n' Techniques	147
New hope for the dead; the lowdow	
POKE 33,33; moving and restoring graph	nies: a
handy control character chart	
Cider Vinegar	148
///'s Company	156
Calendar	164
Hardware Reviews	168
Book Reviews	180
Software Reviews	182
New Software	196
New Products	202

# in\_ider...

### ARTICLES

### Harness Race Handicapper

68

The nearest thing yet to a crystal ball, this new program will let you pick the winner before the window closes. by Steven Schwartz

### The Power Intensifies

84 Our readers demand more information on the UCSD p-System and how it enables you to write software that runs on 40 different computers. by R. John Buczek

### Super-Text 40-56-70

This new wp software is less expensive than its older sibling, 40/80. That's the good news. Question is, can you live with the bad? by Leslie R. Schmeltz

### The Echo II Speech Synthesizer

If you want to make conversation with your computer, you'll have to hear what this new piece of hardware has to say.

by Chuck Doherty

### Spreadsheet Variables

Try "speed-sheeting" your way through your next "what if" session using these tips from a VisiCalc pro. by Archie Mason

### All-American Program

A flashy little program written especially for Independence Day! by Jeffrey A. Mills

### Save It!

DIFferent strokes will streamline your file data transfer technique and increase your productivity. by Trish McClelland

### Viva Las Vegas!

A fiendish little program for those who enjoy tangling with one-armed bandits.

by Larry Bohn

#### Word Processing The Easy Way 110

A new recipe for Apple Pie that doesn't call for all that much dough. by Sandra M. Abernathy and Timothy J. Pettibone

### Am I Using a Personal Computer?

Unleash the hidden powers of your Apple with this mighty macro assembler from Hayden Software. by Randall B. Reiss

### Apple Care and Repair

Save a bundle by using these reliable home remedies. by Matteo Leona and Earle Hancock

### DataOps: Anatomy of an Apple Pascal 1.1 Unit

Cutting generic programming chores down to size is the forte of this allpurpose data processing module. by John Stephenson

### Confessions of a Franklin Owner

An Apple turncoat regains his place in society. by Gerry Souter

### Ampersand Number Converter

Stymied by unwieldy hexa-deci conversion programs? Well then, this new converter just may be the answer to your prayers. by Richard L. Emerson

### Darrel's Computer


Using parts on hand, this five-yearold built his own Apple from scratch. by Tobi Hoffman

Downloaded from www.Apple2Online.com

Cover art by Erick Ingraham.

inCider (ISSN pending) is published 12 times a year by Wayne Green Inc., 80 Pine St., Peterborough, NH 03458. Phone: 603-924-9471. Second class postage pending at Peterborough, NH, and additional mailing offices. Subscription rates in U.S. are \$25 for one year and \$53 for three years. In Canada and Mexico, \$27.97-one year only, U.S. funds drawn on a U.S. bank. Canadian distributor: Micro Distributing, 409 Queen St. West, Toronto, Ontario, Canada M5V 2A5, BC Canadian distributor: Graymar Data Services, Ltd., #4 258 E. 1st Ave., Vancouver, BC V5T 1A6. Foreign subscriptions (surface mail), \$44.97-one year only, U.S. funds drawn on a U.S. bank. Foreign subscriptions (air mail), please inquire. In South Africa contact in Cider, P.O. Box 782815, Sandton, South Africa 2146, All U.S. and Canadian subscription correspondence should be addressed to inCider, Subscription Department, P.O. Box 911, Farmingdale, NY 11737. Please include your address label with any correspondence. Postmaster: Send address changes to inCider, Subscription Services, P.O. Box 911, Farmingdale, NY 11737. Entire contents copyright 1983 by Wayne Green Inc.

# 2nd Generation Spreadsheet for Apple II and //a





**MAGICALC**<sup>™</sup>

+

**EXPAND-A-RAM** 

# Everything VisiCalc can do and much more. Plus 64K or 128K RAM. Plus 80-column display for Apple //c at no extra cost.

MAGICALC is a completely new second generation spreadsheet program for Apple II. This state-of-the-art system includes 70-column upper and lower case video, full 80-column board display, hard disk compatibility, individual column widths, invisible columns for confidential data, and full compatibility with VisiCalc that lets you utilize existing VisiCalc models. Refer to the box below for a comparison of MAGICALC and VISICALC.

EXPAND-A-RAM 64K or 128K of additional RAM memory for expanded MAGICALC worksheets. Includes MEMORY MANAGEMENT SYSTEM — relocates DOS for more free memory in BASIC. You also get RAMDISK emulators for APPLE DOS, APPLE PASCAL, and CP/M a software package that emulates a standard Apple floppy disk drive but is 2 to 10 times faster. Plus more.

Registered trade marks: Apple... belongs to Apple Computer, Inc., Magicalc to Artsci, Inc., Expand-A-Ram to Prometheus Products, Inc., VisiCalc to Visicorp, CP/M to Digital Research, Inc. **EXPAND-A-RAM** for Apple II plugs into any slot and works with the many software programs that use 16K of RAM in slot 0 — including CP/M, APPLE PASCAL, LISA, MERLIN... and many others. EXPAND-A-RAM/80 for Apple IIe, which includes the 80-column display, goes into the auxiliary slot. No modification of your Apple is required.

SPECIAL LOW INTRODUCTORY
PRICES for the combination
MAGICALC plus EXPAND-A-RAM are
\$399 with 64K RAM and \$499 with
128K RAM. Apple IIe users (only),
please specify your choice of the standard EXPAND-A-RAM or EXPAND-ARAM/80 with 80-column
Display at no additional
charge.

See your local dealer for details:

### ARTSCI, INC.

5547 Satsuma Ave., North Hollywood, CA 91601, (213) 985-2922

PROMETHEUS PRODUCTS, INC. 45277 Fremont Blvd., Fremont, CA 94538, (415) 490-2370

COMPARE!	MAGI- CALC	VISI- CALC
Preboot required	NO	YES
70 column upper and lower case video display	YES	NO
Full 80 column board display	YES	NO
Individual column widths	YES	NO
Invisible columns for confidential data	YES	NO
Hard disk compatibility	YES	NO
Full compatibility with VisiCalc	YES	YES
Program plus 128K RAM	\$499	\$745

From

...and

artsci promettieu

Circle 383 on Reader Service card.

### **Hot Cider**

# Remarks from the Publisher... Wayne Green

hen the Apple folk announced the Lisa, despite the calm, assured outer mien of the firm, I'm sure there were all of the normal fears that accompany a new product. And this certainly had to be amplified by virtue of the newness of the concept of the product...the battles within the firm over it...and the intense scrutiny given this high-flying firm.

After having read a wide variety of reviews of the Lisa, I think the industry judgment is that the system may be easy to use but is just too expensive for the relatively small group at which it is aimed. Most of the reviews were mixed in that respect, perhaps opening the way for the promised Macintosh, which is supposed to do much that Lisa can do.

There is still silence on what may be coming for the low end market. That's a tough place to play ball these days, with the VIC-20 down to around \$89 in some stores and the Timex around \$50. Whew! Panasonic is about to jump in, joining T.I., Atari, Mattel and others in the blood bath. This is sure a good time to buy cheap computers.

And what about the Model 100 Radio Shack unit? Just about everyone at Wayne Green Inc. rushed out to pick the New Hampshire Radio Shack stores clean of these the day they arrived. It looks like a fair percentage of our people have a Model 100 under their arm when they come to work now. To digress, as is my wont, the 100 is almost exactly the computer that I described two years ago as the computer needed for the portable market. Unfortunately, we're not in the hardware business or

else we might have followed through. But if we could think of it here, how about the Apple people? I wonder if they've got one coming like that too? It was a most logical product development.



When the president of DEC announced the entry of his firm into the desktop computer market last year, he gave a statistic that half of the peo-

"Remember that the better Apple is able to do, the more support you are going to have for your particular Apple."

ple who have bought microcomputers have just put them away in the closet and forgotten them. I enjoy statistics like that and am not unknown to come up with them on demand myself.

Well, with all due lack of respect, there isn't any way to know what the magnitude of the disaster is, or if it even is a disaster. But there is no question that this is, at least, a miserable problem. perhaps edging dangerously on a disaster. Let's look at it.



Now you and I know that no Apple owner is going to put his Apple in the closet and forget it. But this obviously could be the fate of something as inexpensive as the Timex, and worse this situation could come to haunt all of us. Remember that the better Apple is able to do, the more support you are going to have for your particular Apple. You'll have more information, more accessories, more programs, more services and so on. You (and I) have a vested interest in Apple's success.

Okay, if we poison the minds of a growing number of the type of people who rush out to try new things, we could bring the small computer revolution to a grinding halt much sooner than we like to expect. We've been getting used to outlandish growth in the industry. . firms sprouting up one day, going public a few months later, and getting into the hundreds of millions in sales. All this depends on a fast growing market. . more people buying computers for the home, for the office, the store and for school.

So, if we start souring people on computers, we're just likely to screw up the whole blooming works. Okay, assuming that you agree with me, the obvious next question is: So what can I do about all this? Hell's bells, most of us are just a lonely voice in the wilderness. Aha...not as lonely as you might think. No, you have an ally in this misery...me. But I can't do much by myself...all I can do is put on the pressure, but I have to know from you where the pressure should be applied.

Let's all accept some responsibility

## AKK YOU

Because of the loyal patronage of smart shoppers, Micro Mountain has become one of the industry leaders in the sales of Apple \* hardware, software and accessories. We began our business on the idea that most computer owner/operators are sophisticated buyers and that they appreciate such features as:

- EFFICIENT SERVICE: The prompt delivery, courteous treatment, and attention to detail that comes form a company which has a huge inventory and years of experience.
- COMPETETIVE PRICES: The kind you get when you deal with substantial companies who buy in large quantity and pass the savings on to their customers
- DEPENDABILITY: So you know that the people who gave you the GEAT DEAL "Yesterday" are around "Tomorrow;; to be accountable for the goods and services they sell.

### **MICIO** mountain

MICROSOFT Multi Plan .... \$19950 CONTINENTAL SOFTWARE

**CPA Accounting Pkgs.** General Ledger, Payroll,

Accounts Receivable,
Accounts Payable

SOFTWARE TECHNOLOGY The Creator (for Apple) 1 ALSO AVAILABLE FOR IBM at \$199.50

PLATO SOFTWARE Physics ..... \$5850

(COMPLETE PLATO LINE AVAILABLE-CALL FOR PRICES

EDU-WARE Algebra V-VI (One disk) \$3950

16K Ram Card . . \$4950

Word Handler ... \$11950

SOFTWARE MASTERS The Visible

Computer: 6502 . . \$3950

KENSINGTON MICROWARE System Saver ... \$6550 CENTRAL POINT SOFTWARE COPY II PLUS . . . BRODERBUND Bank Street Writer \$5850 **EASTSIDE SOFTWARE** Wild Card \$11950 Includes Utility Disk for Apple II+ and Apple II e Market Analyzer . \$27550 MICRO SCI

-ASK FOR FREE CATALOG-

Any order of 3 or more programs entitles you to your choice of Original Adventure Game or Applesoft® Tutorial on disk FREE!

PHONE IN YOUR ORDER —TOLL FREE-(800) 854-5649

Disk Drive

Washington State residents see phone numbers in Order Blank at Right.

**ORDER PHONE HOURS:** Mon.-Fri. 9 to 6 (PST) Sat. & Sun. 10 to 2 (PST)

BE SURE TO ADD \$2.50 SHIPPING AND HANDLING FOR ALL SOFTWARE ORDERS, ADD ADDITIONAL \$3.00 FOR BLUE LABEL (Air). SHIPPING ON HARDWARE ITEMS—EXTRA. Washington residents add 61/4% sales tax. We accept MASTERCARD, VISA and AMERICAN EXPRESS. C.O.D.'s add \$5.00.

STREET \_\_\_

\_\_\_\_\_ STATE & ZIP\_\_

\_ EXP. DATE \_ CARD #.... SIGNATURE .

14617 N.E. 169th ST., WOODINVILLE, WA 98072 ORDER PHONE — Outside Wash. — (800) 854-5649 Wash. Residents & Cust. Service (206) 483-2000

PRICES SUBJECT TO CHANGE WITHOUT NOTICE

# STATISTICS

### **FLEXIBLE • ACCURATE EASY-TO-USE**

Human Systems Dynamics programs are used by leading universities and medical centers. Any program that doesn't suit your needs can be returned within 10 days for full refund. Designed for use with Apple II 48K, 1 or 2 Disk Drives, 3.3 DOS, ROM Applesoft.



### REGRESS II

\$150

Complete Multiple Regression Series Stepwise, Simultaneous Solutions Forward, Backward Solutions **Auto Power Polynomial Solutions** Data Smoothing, Transformations Correlation and Covariance Matrices Residuals Analysis, Partial Correlation Research Data Base Management Count, Search, Sort, Review/Edit Add, Delete, Merge Files Curve Fit. Hi-Res X-Y Plot

### **STATS PLUS**

\$200

Complete General Statistics Package Research Data Base Management Count, Search, Sort, Review/Edit Add, Delete, Merge Files Compute Data Fields, Create Subfiles Produce Hi-Res Bargraphs, Plots 1-5 Way Crosstabulation Descriptive Statistics for All Fields Chi-Square, Fisher Exact, Signed Ranks Mann-Whitney, Kruskal-Wallis, Rank Sum Friedman Anova by Ranks 10 Data Transformations Frequency Distribution Correlation Matrix, 2 Way Anova r, Rho, Tau, Partial Correlation 3 Variable Regression, 3 t-Tests

#### **ANOVA II**

\$150

Complete Analysis of Variance Package Analysis of Covariance, Randomized Designs Repeated Measures, Split Plot Designs 1 to 5 Factors, 2 to 36 Levels Per Factor Equal N or Unequal N, Anova Table Descriptive Statistics, Marginal Means Cell Sums of Squares, Data File Creation Data Review/Edit, Data Transformations File Combinations, All Interactions Tested High Resolution Mean Plots, Bargraphs



#### **HUMAN SYSTEMS DYNAMICS**

To Order — Call (213) 993-8536 or Write **HUMAN SYSTEMS DYNAMICS** 9010 Reseda Blvd. Suite 222

Northridge, CA 91324 Dealer Inquiries Invited



PUBLISHER/PRESIDENT Wayne Green EXECUTIVE VICE PRESIDENT Sherry Smythe-Green GENERAL MANAGER/VICE **PRESIDENT** Debra Wetherbee ASSISTANT TO PRESIDENT Matt Smith ASSISTANT PUBLISHER Jeff DeTray CORPORATE CONTROLLER/VICE PRESIDENT Roger Murphy ASSISTANT TO CONTROLLER Dominique Smith CIRCULATION MANAGER 603-924-9471 Patricia Ferrante

ADVERTISING, 603-924-7138 David Schissler, Director; Denis Duffy, Sales Manager; Craig Everett, Sales Representative; Michele Gilmore, Ad Coordinator.

**BULK & NEWSSTAND SALES** 

PRODUCTION

MANAGER

Ginnie Boudrieau

Nancy Salmon, Manager; Michael Murphy, Assistant; Frances Benton, Michael Ford, Phil Geraci, Marjorie Gillies, Donna Hartwell, Kimberly Nadeau, Lynn Parsons, Deborah Stone, Theresa Verville, Robert Villeneuve, Karen Wozmak; Ad Coordinators: Paula Ramsey, David Wozmak, Taylor Morris; Advertising Production: Bruce Hedin, Fiona Davies, Scott Philbrick, Jane Preston PHOTOGRAPHY Thomas Villeneuve, Supervisor; Katherine Coker, Sandra Dukette,

Laurie Jennison, Sturdy Thomas, Irene Vail **TYPESETTING** Sara Bedell, Supervisor; Darlene Bailey,

Melody Bedell, Michele DesRochers, Prem Gongaju, Lynn Haines, Nancy Massal, Debbie Nutting, Lindy Palmisano, Heidi Thomas DESIGN

Joyce Pillarella, Supervisor; Denzel Dyer, Howard Happ, Susan Donohoe, Laurie MacMillan, Dion Owens, Diane Ritson, Susan Stevens, Donna Wohlfarth CREATIVE DIRECTOR Jonathan Graves DESIGN DIRECTOR Christine Destrempes

for keeping our strange industry moving along. If you see someone...perhaps Timex...putting out a computer with lousy instructions, don't just sigh and forget it; write me a letter and bitch about it...offer constructive suggestions. If people struggle with the Timex...and I'm using that as an example, even if the shoe doesn't fit . . . if they struggle and lose, then all of us lose. For you know as well as I that every one of those people who figure that they got burned...got taken for a sucker... are going to bad mouth not Timex, but the whole computer field.

So find out what computers your friends are getting...and how they

"Heat brings light, generally...if you have enough of it."

are doing with them. If they are having any serious problems, get the facts on the situation and send me a letter I can publish. As obscure as some of my magazines may be, they are read by the industry. Messages for Timex...and any other firm...will reach the right people. Oh, they may get furious about them, but I'm ready for the heat. Heat brings light, generally...if you have enough of it.


What are we looking for? We're looking for people who have bought a computer and had a hard time of it...for reasons of hardware, service, documentation, instructions or stupidity. The more we can force the desktop computer industry to adjust to the customer, instead of demanding the reverse, the faster the industry is going to move ahead. So you see what is going on and pass the word . . . okay? And the end result will be a better industry, more Apple sales and more stuff for your Apple.

# 20 TONS OF THRUST PACKED INTO THE WORLD'S MOST ADVANCED AIRCRAFT

Pitted against cruisers, submarines, fighter planes, anti-aircraft guns, torpedos & sea-to-air missiles . . .

and

### YOU'RE THE PILOT!





NOW AVAILABLE FOR YOUR APPLE™ AT YOUR LOCAL COMPUTER STORE

And by calling AVANT-GARDE CREATIONS at (503) 345-3043

★ Write to us for our entire software catalog ★ P.O. Box 30160, Eugene, OR 97403

### **Fermentations**

by Bill O'Brien

# Counterpoint: In Defense of the III

pril's inCider was, as usual, stuffed full of insight and enlightenment about Apple products. Within its pages appeared the usual complement of articles, reviews and commentary, including the editorial by Wayne Green. He's the publisher of inCider as well as a bevy of other magazines about computers and what is probably the ham radio magazine, 73. (It was, in fact, the computer articles in 73 that got me interested in these beasts.)

Over the last five years I have alternately been impressed by Mr. Green's insight and angered by what appears to be his never-ending battle to stir the masses by issuing controversial verbiage.

The role of devil's advocate is, of course, not foreign to me. But this time my erstwhile benefactor has invaded a realm near and dear to my heart. One paragraph of his April editorial rubbed me so much the wrong way that I had to find someone to scratch his nails on a blackboard to calm me down.

"It's a good thing the Apple III bombed," quotes the sage.

Mr. Green, sir, in many things I respect your wisdom; after all, you are more deeply involved in the computer industry than I am. But please, there are some perspectives that cannot be gained even by talking to all the retailers in the world.

I was once a computer retailer. I have been interviewed by the *Times* (both *New York* and *London*) concerning matters computer, as well as a few other periodicals. I have been included in an opinion poll con-

ducted by the prestigious Rosen newsletter concerning IBM computers. I was even chosen as spokesperson for the Commodore computer line at a symposium of retailers held in Canada in 1981. With all that, and I will grant you it still costs me 75 cents to use the New York subways, I

"Do you blame Chrysler when your Reliant gets a bad tank of gas?"

would never have made as naive a statement about a computer as you made about the Apple III.

Without dredging up the entire history of the III, a painful tale I am sure most of us know, let me say that the III is quite alive, despite many attempts by retail computer outlets to kill it. I will grant you that sales have in no way approached those of its kin, the Apple II, but there is no reason they should. It's a completely different type of computer. Let's look at the facts.

The Apple III is standard with 128K of memory, and has an 80-column screen with upper and lower case. It has a numeric keypad and an integral disk drive. Why the drive is so small in capacity is a question sometimes raised. The simple answer—to maintain compatibility with Apple II software, something that a host of computer manufacturers have been trying to do but have yet to succeed at. Do we blame




the III because software manufacturers have incorporated physical devices or Integer/Applesoft token-passing protection schemes into some of their programs to bolster their paranoia? Do you blame Chrysler when your Reliant gets a tank of bad gas?

The III has excellent video-handling features, including screen partitioning; physical position formatting as well as the typical variable formatting; an inverse mode; four graphics levels; multiple and redefinable character sets (which, thanks to the efforts of Interactive Structures and their PKASO board, are printable on many dot matrix printers, not just the MX-80); non-destructive graphics-to-text or text-to-graphics switching with four distinct graphics display elements; and the inclusion of text into the graphics environment which, at maximum black and white levels, produces a character set identical to the screen character set and, at worst, is simply an over-emphasized low-resolution display, equal to the Apple II. The audio capabilities are equally impressive, but you can read about those in the January issue of inCider.

Basic on the III is unrivaled, with its ability to employ more than 64K of memory and to reroute output to any physical device without redefining the program steps that control the output flow. This allows the printing of reports to screen, printer or disk (for inclusion in word processor originated documents), and, in a program requiring all of these options, can cut programming steps by as much as two thirds.

# Color for the Price of Black and White



# Transtar 315 Color Printer for only \$599 suggested retail price

- New technology four-hammer print head
- Unique diagonal ribbon provides simpler and more reliable operation
  - Prints 7 colors plus more than 30 shades
- All colors and shades are printed in a single pass of the print head
- Built by Seikosha, the oldest manufacturing company of the famous Seiko group—providing precision products since 1892.

Included at no extra charge on the III is a software programmable serial port; an RGB color output port; a standard video monitor output connector for either black and white or color; a built-in disk drive controller for up to four drives; and an audio output connector and two joystick ports, one of which can double as a printer port for the inexpensive Apple Silentype printer.

I feel like Homer cataloging the ships that set forth against Troy.

Concerning the III's initial problems, Apple's response in exchanging all affected units is unparalleled. Did Ford do that with the Pinto?

I must also point out that the comparisons implied in the sales campaign for the IBM Personal Computer were based strictly on the Apple II. The only tenuous advantage the PC may have over the III is the use of an *almost* 16-bit 8088, and that was implemented with an oper-


ating system rumored to be below average in speed.

Vector Graphics' Series 4 computers, which contain both a Z-80 and an 8088 and perhaps state-ofthe-art equipment in its range, do not as yet have an operating system for the 8088. Nor will the Vector Graphics version of Basic make use of the 128K supplied with the machine. The Osborne has reliability problems, or at least so I assume from the rows of keyboards I've seen lined up in some repair facilities here in New York. Altos, although excellent in design and implementation in both 8-bit and true 16-bit versions, lacks anything that can be remotely called a support arm for its equipment. Commodore has proven to be the fickle company of computerdom, changing operating systems more often than most companies change models. Radio Shack-well. Mr. Green, you've said enough about Radio Shack for both of us. And I won't even bother to comment on the clones.

So then, why, if it's such a great machine, isn't the Apple III selling like 30-cent-a-gallon gasoline? The answer—lack of support.

One part of your editorial I totally agree with. Apple will shortly be forced to re-evaluate its dealer network in light of the complexity and direction of the machines it is now marketing. Dealers no longer have the leisure to sell the equipment and forget it, like they did the II.

Until such time as Apple comes to terms with the people who have purchased the III, we owners will muddle through on our own, discovering the true boundaries of this complex and sophisticated beast. It hasn't bombed, and it isn't dead. As was the understated Jacques Brell, the Apple III is alive and well. And, I believe we owners intend to keep it that way. ■



### BASEBALL BUFFS— PLAY BALL!

The flag waves in the breeze—your computer plays "Take Me Out To The Ball Game"—you hear the last bars of the National Anthem and then—Play Ball!

You're at bat. The pitcher hurls the "question ball" at you. Some are easy—right over the plate. Some are tricky curves. If you answer correctly, the ball zooms out of the infield and you race toward first. Depending on the difficulty of the question, you'll hit doubles, triples, even homers...but only if you really know your baseball. There are two levels of difficulty; so you can start in the minors and work your way up to the major leagues.

I.Q. Baseball features realistic animation and the sounds you hear at the real ball park. Hit a homer—and you'll even get a "high five" from your team mates.

If your computer has 48K and a disk drive, you can play I.Q. BASEBALL on Apple II+/IIe

### Only \$24.95

Available soon—Separate disks each containing questions on your favorite American League or National League Team. Or one entire disk of questions on the World Series. Only \$14.95

Ask for I.Q. BASEBALL at your favorite computer software store or order directly from DAVKA.

### Call Toll-Free 1-800-621-8227

In Illinois call 1-312-944-4070





845 North Michigan Avenue • Suite 843 • Chicago, Illinois 60611

Word processing.



# It's simple.

The typewriter was a wonder in its time. Letter Perfect is a wonder for today. Letter Perfect from LJK lets you use your computer to write letters and create reports and edit your work. Change a word. Move a line. Combine two paragraphs. You can do it all

with Letter Perfect, and more. Much more.

When it comes to practical software for Ataris and Apples, Letter Perfect is simple to learn. And hard to beat. Ask your dealer for a demonstration, or write LJK for more information.

LJK, INC. • 7852 Big Bend Blvd., St. Louis, MO 63119 • (314) 962-1855

# APPIE



If your Apple or Franklin isn't giving you all the power you need, it's not rotten. It just needs to be juiced up. With a Starfire™ Winchester hard disk drive from Corona.

It leaves Apple DOS in the dust.

For starters, the Starfire gives you all the power inherent in a hard disk drive. Lightning speed (up to 10 times faster than a floppy), enormous storage capacity (5 and 10 megabytes), and superb data reliability.

With none of the bottlenecks, headaches and

hassles of floppy drives.

But even better, it makes Apple DOS infinitely friendlier, faster and more powerful.

### A lot more slices from the pie.

Our version of Apple DOS is so powerful and friendly, it's like getting a whole new computer. You can work with files up to 400K. Boot into any program from the hard disk. And run programs with a single keystroke.

We've added other features from the Corona PC, our own 16-bit desktop and personal computers. You can automatically, selectively backup your volumes. Partition the disk and run up to 16 different operating systems, including Apple DOS, Pascal and CP/M!

And depend on our DataGuard™ and Fail-Safe™ data protection systems for the disk reliability and data integrity you need.



Your saving grace.

And if you're running programs that use a lot of K's, you're still okay because we don't use any of your main memory.

The Corona Starfire is softwarecompatible with industry-standard packages like VisiCalc; DBMaster.<sup>3</sup> dBASE II<sup>4</sup> an

and many others. So if your Apple is being squeezed,

juice it up with the Corona Starfire hard disk.

For the name of your nearest Corona dealer, just call us toll-free at 800-621-6746. Or write Corona Data Systems, 31324 Via Colinas, Westlake Village, CA 91361. (213) 991-1144.

conina

Circle 175 on Reader Service card.

FEEL THE POWER.

© Corona Data Systems 1983. 1: tm Digital Research. 2: tm Visicorp (needs Transporter from Omega Microwave). 3: tm Stoneware. 4: tm Ashton-Tate

### Letters

### **Graphics Dump Enhancement**

Thank-you for the article "From Screen to Printer" in the March edition with the Epson graphics dump program. That article alone has justified the price of subscription. I found that some of the hi-res screens did not look very good and suspected that I needed to invert the image. A Basic program will do just that.

10 FORJ = 8192 TO 16383 20 POKE J,255 – PEEK(J) 30 NEXT J

Unfortunately, it seems to take forever. Not being knowledgeable about machine code I was reluctant to take the plunge. However, the speed of the Basic program forced me. It was a matter of pointing to each location in memory and subtracting from \$FF to invert the byte. The code is entered by the monitor at 03C0 and called from Basic by CALL 960.

> Glen Roger Box 785 McBride, B.C. Canada

### Readers' Response To "It Works"

It worked! Did you see how that program of mine in "It Works" in the April *inCider* brought out the computer pros? Now, I could use an old teacher's ploy and excuse my mistakes by saying, "I wrote that program on purpose, just to see if you were paying attention." (But I didn't.) My program was a stab of desperation when the programming got rough.

As a result of publishing my article, I received two nice letters from other hackers who were willing to share their know-how in programming skills. Both solutions were similar, using IF X/12 = INT(X/12) THEN INPUT "RETURN...". With that one, neat line, I am now able to replace ten lines in my own program. You can bet that I'll never forget that solution! Thanks to Robert Tucker of New Jersey and Philip Sturmfels of Missouri.

Mr. Sturmfels also expressed an

idea for a "Problem of the Month" column for *inCider*. Just such a column would be a real aid. Right now in my programming, I'm trying to break out of a loop and there must be an easier way. How about it, readers?

Bob Blaske 8867 S.E. Colony Hobe Sound, FL 33455

Editor's note: We have forwarded an overwhelming number of letters to Bob from our readers giving a simpler solution to his problem.

### **Cassette Viewpoints**

You claim in the Hot Cider editorial (April '83) that "Apple...cut the cassette umbilical cord." And you ask what would it have cost to keep the cassette interface in the system. But both the Apple II Plus and the IIe still have the cassette interfaces. The only thing Apple dropped was the free cassette cable—still available for \$3.

However did you estimate a \$5 to \$10 saving on cassette software delivery over diskette? Software companies get their diskettes for less than \$2 each and packaging does not add much. A difference of \$1.50 is more likely the case.

If you have ever tried to help customers use cassettes to load and save programs as I used to do, then you would understand that the dealer would gladly absorb that difference in cost tenfold rather than deal with cassette recorders. The tapes are not with us because the users found that they were not pleasant to deal with. When I first got involved with Apples, tapes were common—in fact I still have a tape player hooked up to my third Apple (a IIe, which succeeded my II and II Plus). But I soon realized that I would not make good use of tapes. Later, in 1980 when I started to sell Apples, tapes were on the decline. Our users group continued with a tape library into 1981 but the last users converted to disk drives at that time. No one had regrets. Diskettes are wonderfully reliable, fast, and easy to work with. They are not very expensive, even though the disk drives are expensive compared to recorders.

Michael H. Carlson 1201 Lakeview Ave. Minneapolis, MN 55416

Your comments about preserving cassette tape simply reflect a failed technology. The Apple Corps of Dallas has a thousand members and we no longer support tape distribution, because the person who was handling it wasn't distributing any and bought disk drives. The Apple has never had a very good cassette management system and data storage is just plain difficult.

In my use of cassettes on the KIM-1, Apple and TRS-80 Color Computer, I have found cassette tapes to be less reliable than diskettes; or rather, the recorders are less predictable. In the time I have used diskettes, carrying my machine and the diskettes all round the city and the country, using 200-300 diskettes as a free-lance custom programmer and heavy business user of my own machine, less than five diskettes have failed, one from heavy constant use (anticipated with a backup), all the others failing initialization within the first few minutes of use and unique to a box.

> Mike Firth 104 N. St. Mary Dallas, TX 75214

After reading your editorial Hot Cider in the April '83 issue I just had to sit down and write to you. You stated Apple didn't do users any favors when they cut the cassette umbilical cord. I was most upset. I worked hard to earn the money to buy the Apple II. Within 16 months I could not buy a ready-made cassette program for my Apple. I am not proficient enough to write anything complicated so I am left with about 10 professional tapes and what I can do on my own.

It hurts when you pay \$1,400 for an Apple and there is no way to increase its use. In these times I have no way to get additional funds to pur-

# PKASO\*\* Printer Interface Family

Welcomes the New Apple //e...
We work together.



PKASO Interfaces come complete with Cable, Instructional Diskette and Comprehensive Manual.

# The PKASO family makes you and your Apple Computer a master of text and graphics.

PKASO makes it easy to use the features of your printer—select character sizes, vary line spacing, even print in colors. Simple PKASO commands make these features usable from the keyboard or a program.

PKASO also adds features to your system. Press a few keys and get a snapshot "dump" of the image you see on the screen—text or graphics. Add new characters and symbols that you couldn't print before, using our SuperFont ™ system. Add our new PipeLine ™ printing buffer and your printer can take its time while you and your Apple move on to the next task. The PipeLine is a modular add-on to the standard PKASO board.

The PKASO interface is designed for Apple II and Apple III in all the popular configurations. It prints in full color on the IDS Prism Printer, and in striking black on C. Itoh, Centronics, Epson, IDS, NEC, and Okidata matrix printers.

### **NEW!**

The IS Pipeline™ Printing Buffer with Random Access Printing stores paragraphs or pictures for printing in any order—any number of times!

- Universal—works with any parallel (Centronics style) computer/printer combinations.
- 8K to 128K Bytes of memory with data compression for efficient use of memory space.



Interactive Structures Inc. 146 Montgomery Avenue Bala Cynwyd, PA 19004 Telephone: (215) 667-1713

# Introducing the Most Powerful Business Software Ever!

TRS-80™ (Model I, II, III, or 16) • APPLE™ • IBM™ • OSBORNE™ • CP/M™ • XEROX™



### The Versabusiness™ Series

Each VERSABUSINESS module can be purchased and used independently, or can be linked in any combination to form a complete, coordinated business system.

### VersaReceivables"

\$99.95

VERSARCEUVABLES" is a complete menu-driven accounts receivable, invoicing, and monthly statement-generating system. It keeps track of all information related to who owes you or your company money, and can provide automatic billing for past due accounts. VERSARCEUVABLES" prints all necessary statements, invoices, and summary reports and can be linked with VERSALEDGER II<sup>TM</sup> and VERSALNVENTORY<sup>TM</sup>.

### VersaPayables"

VERSAPAYABLES" is designed to keep track of current and aged payables, keeping you in touch with all information regarding how much money your company owes, and to whom. VERSAPAYABLES" maintains a complete record on each vendor, prints checks, check registers, vouchers, transaction reports, aged payables reports, vendor reports, and more. With VERSAPAYABLES", you can even let your computer automatically select which vouchers are to be paid.

VERSAPAYROLL™ is a powerful and sophisticated, but easy to use payroll system that keeps track of all government-required payroll information. Complete employee records are maintained, and all necessary payroll calculations are performed automatically, with totals displayed on screen for operator approval. A payroll can be run totally, automatically, or the operator can intervene to prevent a check from being printed, or to alter information on it. If desired, totals may be posted to the VERSALEDGER I<sup>™</sup> system.

VERSAINVENTORY\*\*

\$99.95

VERSAINVENTORY\*\* is a complete inventory control system that gives you instant access to data on any item. VERSAINVENTORY\*\* keeps track of all information related to what items are in stock, out of stock, on backorder, etc., stores sales and pricing data, alerts you when an item falls below a preset reorder point, and allows you to enter and print invoices directly or to link with the VERSARECEIVABLES\*\* system. VERSAINVENTORY\*\* prints. all needed inventory listings, reports of items below reorder point, inventory value reports, period and year-to-date sales reports, price lists, inventory checklists, etc.

50 N. PASCACK ROAD, SPRING VALLEY, N.Y. 10977

### VersaLedger II™

\$149.95

VERSALEDGER II" is a complete accounting system that grows as your business grows. VERSALEDGER II" can be used as a simple personal checkbook register, expanded to a small business bookkeeping system or developed into a large

- corporate general ledger system without any additional software.

   Versaleder III\* gives you almost unlimited storage capacity
  (300 to 10,000 entries per month, depending on the system),

   stores all check and general ledger information forever,

  - prints tractor-feed checks, handles multiple checkbooks and general ledgers, prints 17 customized accounting reports including check registers, balance sheets, income statements, transaction reports, account

Versaledger II™ comes with a professionally-written 160 page manual designed for first-time users. The Versaledger II™ manual will help you become quickly familiar with Versaledger II™, using complete sample data files supplied on diskette and more than 50 pages of sample printouts.

### SATISFACTION GUARANTEED!

Every VERSABUSINESS" module is guaranteed to outperform all other competitive systems, and at a fraction of their cost. If you are not satisfied with any VERSABUSINESS" module, you may return it within 30 days for a refund. Manuals for any VERSABUSINESS" module may be purchased for \$25 each, credited toward a later purchase of that module.

### Write or call Toll-free (800) 431-2818 (N.Y.S. residents call 914-425-1535)

- add \$3 for shipping in UPS areas
- \* add \$5 to CANADA or MEXICO
- add \$4 for C.O.D. or non-UPS areas
- \* add proper postage elsewhere





DEALER INQUIRIES WELCOME

All prices and specifications subject to change / Delivery subject to availability.

\* TRS-80 is a trademark of the Radio Shack Division of Tandy Corp. - \*APPLE is a trademark of Apple Corp. - \*IBM is a trademark of IBM or Reader Service Card.

\*CP/M is a trademark of Digital Research - \*XEROX is a trademark of Xerox Corp. \*IBM is a trademark of IBM Corp. · \*OSBORNE is a trademark of Osborne Corp Circle 66 on Reader Service card.

chase a disk drive.

I think the Apple computer is the best, but I am sorry I invested my hard-earned money in one. I would not recommend it to anyone of limited means today. Apple made a great mistake; they cut off a lucrative market when they hurt me and others like me. True, the tapes were slow, but money was also slow coming in. I've never had any problems with my cassettes.

I hope cassette users will write Apple before other companies will fill this need for low-cost cassette use.

> Mrs. L. A. Duff 411 Garfield Ave. Palmyra, NJ 08065

### Not Accountable?

There is more to the problem of supporting local Apple dealers than the difficulties dealt Apple owners who have no local dealer in the area. The deeper aspect of this situation is that the local dealer system makes no one accountable for the products Apple sells.

This system might work if Apple supported its products. But when they reach the point of selling a dot matrix printer for several hundred dollars, and do not bother to provide any user's manual for it, how can the local dealer help you?

Naturally, I am not very sympathetic towards a system that leaves the purchaser of Apple products out in the cold, with nowhere to turn. To me it just seems like a way to avoid anyone being accountable. In fact, there ought to be a law against it.

Lola Lahtinen PO Box 10066 Glendale, CA 91209

### **Book Review Questioned**

As the author of a review of Marvin L. DeJong's book Apple II Assembly Language that has been accepted but not yet published by Microcomputing, I feel compelled to respond to the review of the same book in your March issue. While the reviewer does make some valid points, she also

levels a number of charges that cause me to wonder whether she has a copy of the same book I have.

Your reviewer is entitled to her opinions, but her facts are usually wrong. The book is much better than the reader of your review would be led to believe. It has its weaknesses, but it easily beats most of the competition.

F. Kuechmann 1921 S. 13th Ave. Maywood, IL 60153

### Real Estate Software Needed

We believe the use of computers in the real estate industry is a sleeping giant about to awake.

We plan to publish listings of all available real estate software programs we are made aware of, showing what the programs will do, the language they will operate on, the type of hardware they will run on, their price, and the name and address of the source.

We would appreciate receiving information from all sources outlining the information they would like to have included.

> J. Don Shields Shields Realtors Drawer 758 Shelby, NC 28150

### Portuguese Version

I have already purchased two Apple computers—a Plus and a IIe. But now I am deeply interested in the IIe International Version.

I am a Brazilian citizen who has been using Apple computers a lot, basically with the excellent Apple-Writer program. But when it comes to writing in my native language, Portuguese, there the problems start.

Not that Portuguese has that many characters English does not, but it has a few. And there are a few characters found in English and not in Portuguese.

I very much need a Portuguese version for the Apple IIe. And I believe that in Brazil, a country of 130 million people—not to mention Portugal and its African ex-colonies— I'm not the only one.

I would be immensely grateful if you could help me—and others like me.

Flavio de Campos 5160 Claremont Ave. #405 Oakland, CA 94618

Editor's note: Apple advises us that a Portuguese keyboard for the He will be available by the time this issue of inCider appears.

### Up with Games

Hooray for George Engel! His Fermentations, "In Defense of Gaming," hits the alien squarely with the phaser. Those of us who enjoy a good game are usually looked upon as indi-

"Society has conditioned us to believe that games are...for children."

viduals who suffered through an unhappy childhood. Society has conditioned us to believe that games are almost universally for children. The only acceptable games for adults are cards, chess, and checkers.

I, for one, will readily admit to being an avid gamer, both of board games and computer games. I am proud of my game collection and can honestly say that I probably have at least one game in every category for which a game is available. Gaming is my hobby.

One problem with board games is the necessity of a human opponent for the game to be fully enjoyed. This problem vanishes with computer games. A good computer game combines skill with a little luck, in order for the player to be victorious. The game forces the player to use skill, but also allows for the unexpected. By putting out little fires skillfully, the player achieves the ultimate goal and gets the chance to put out the big fire.

Therefore, can't we say that a

game mirrors life itself? Don't we have to put out a number of little fires before we get a crack at the big one? Don't we have to plan and reason before we can successfully attack the problem?

As human beings, we revel in a challenge. We enjoy tackling a tough problem, and relish our successful solution to it. Gamers are similar to early explorers. The early explorer probed to find the limits of what he was searching. Gamers probe to find the limits of their minds. Those limits haven't even been sighted yet.

> Martin J. Hrovat Rt. 1 Box 355-J Lot #109 Slidell, LA 70458

### Microline 92 Information?

I am in desperate need of information indicating how to access the special functions of the Okidata Microline 92 from the Apple II Plus using the AppleWriter II word processing program.

> Donald L. Amoroso 125 Prescott Court Athens, GA 30605

### **Bibliography Program Used** With Word Processing

As a reader, I must congratulate you on the excellent quality of the first few issues of inCider. As an author, I should point out that my own articles published here have prompted more reader response than I had previously received anywhere, so you must be doing something quite right, indeed!

One point I would like to pass on to

the readers. The REFCITED Pascal program of mine that was in the March 1983 issue can be used with manuscripts prepared with any word processing system that puts out files in the DOS 3.3 format—and that appears to include most of the popular word processors. To use it, the DOS textfile must be converted to a Pascal textfile: the VISITERM diskette includes a Basic program that does this, and the Nov/Dec 1981 issue of Call-A.P.P.L.E. included a Pascal program that does the same thing.

This should make my Pascal bibliography system more attractive to people who are already heavily committed to DOS-based word processing systems.

> James R. Florini, Ph. D. Biology Dept. Syracuse University Syracuse, NY 13210

### AGE PRINTER JC THE FULL SERVICE PICTURE PRINTER



### BEYOND CONVENTIONAL PROGRAMS.

The new, improved IMAGE PRINTER goes beyond the capabilities of conventional picture printing programs for the Apple //. Even owners of graphic printer interface cards will find that IMAGE PRINTER greatly expands their picture printing abilities!

#### **FULL SERVICE MEANS MORE FEATURES.**

IMAGE PRINTER starts you out on the fast track by helping you "capture" the HI-RES pictures from your favorite programs—even the copy-protected ones!

IMAGE PRINTER then lets you customize the picture the way you want by adding titles, lines, boxes, color filling portions of the screen, or even scrolling the entire picture in any of four directions.

After you polish your picture, IMAGE PRINTER lets you easily select any portion of it to be printed. The resulting image can be shrunk or expanded and then printed either vertically or horizontally, anywhere on the printed page..

FEATURES	IMAGE PRINTER	GRAPHIC PRINTER CARDS	OTHER PICTURE PROGRAMS
Capture pictures from programs Save pictures on diskette Menu driven for ease of use Unprotected, modifiable	X X X		X
Add titles, borders, lines & boxes Color fill portions of picture Scroll pictures 4 ways	×	=	
View picture before printing Print any portion of picture Select a portion of a picture using a graphic "window"	X X	<u>-</u>	××
Print ½ to 6x normal size Print horizontally or vertically Print anywhere on page	X X X	×	X

Image Printer works with over 30 different printers and 20 different interface cards.

DON'T SETTLE FOR LESS!

GET THE FULL SERVICE PICTURE PRINTER! \$49.95



6619 Perham Drive West Bloomfield, Michigan

Visa and Mastercard Welcome Add 1.25 postage and handling per program

# new standard



### amkey's pro 100 detachable keyboard for apple II \* and apple II plus \*

The PRO 100 detachable keyboard, with 5 foot cable, sets the new standard for the Apple II and Apple II plus personal computer. It combines the latest in state-of-the-art capacitance keyboard technology with the power and performance of your Apple.

The PRO 100 is a 100 key keyboard that features 3 modes requiring no chip changes. 18 software supported FUNC-TION keys, 25 APPLE BASIC keys and 22 VISICALC keys assist the programmer to access user commands into one key function. This feature reduces user training time and creates a friendlier computer.

The PRO 100 offers horizontal and vertical cursor movement (through all modes), separate number pad with enter key, relocated reset key (soft set) and full 128 ASCII coded keyboard.

The rugged lightweight PRO 100 has automatic repeat, typewriter style con-

figuration, 35 cps typing input and Amkey's highly reliable keyswitch (typically 100 million MCBF).

The Amkey promise....
If you are not completely satisfied with
the PRO 100, return it within 10 days, in
its original condition and Amkey will
refund the purchase price.

The PRO 100 is priced at \$265.00 (tax not included). An optional Upper/lower case chip (rev. 7+) and a Pre-boot Diskette containing: BASIC disk utilities, user friendly menu, keyboard information and a useful word processor and graphics program that demonstrates the programming flexibility of the function keys is

available for \$35.00.

**Amkey** 

Amkey, Inc. A Subsidiary of American Power Devices, Inc. 220 Ballardvale St., Wilmington, MA 01887 Tel. (617) 658-7800 Telex: 951-206

IF YOU WANT TO SET NEW STANDARDS WITH YOUR APPLE II AND APPLE II PLUS, CALL OR WRITE AMKEY TODAY TO ORDER YOUR PRO 100. MASTERCARD AND VISA ACCEPTED!

### The Applesoft Adviser

by Dan Bishop

# **Basic Apple Graphics**

his month I'll present some of the fundamental concepts involved with doing both lo-res and hires graphics, with the emphasis on lores graphics. Applications of these concepts can go beyond simple video games. The old adage that a picture is worth a thousand words can be applied to business programs and educational programs to make these more effective in transmitting information. Graphic displays of histograms or pie charts depicting a company's profit progress or expense distributions provide a more lasting impression than mere tables of numbers.

Educational programs that add graphic animation to illustrate concepts hold the student's attention longer than displays containing only written text, providing a greater opportunity for the concepts to seep in and be remembered. The real impact of the personal computer in our society will be felt only as more and more applications become available that make extensive and appropriate use of computer graphics.

The emphasis in the previous statement should be on the word appropriate, however. Graphics can impair the usefulness of a program as easily as enhance it. Graphics should not be used simply because they are available. The basic objectives of a given program should be kept uppermost in the programmer's mind at all times, and if graphics can enhance the achievement of those objectives, the added time and effort needed to incorporate the graphics display into the program will be worthwhile.

### Apple Graphics and Memory

The Apple supports two different types of graphics displays, lo-res (low resolution) and hi-res. In order to use the hi-res capability, the computer must have at least 16K of RAM memory. This is because the RAM reserved for hi-res displays in the Apple begins at address 8192 and extends up to 16383.

In order to explain just how RAM memory correlates with the video display, you need to consider the available memory in your computer in terms of a memory map, in which each byte of memory has a unique location that is specified by a memory address. The first byte of RAM has an address of 0, the second byte is addressed as 1, etc. You might imagine a street with the houses built along only one side (with a park on the other side of the street) and with the houses numbered sequentially from zero.

Now imagine the street broken up by cross streets, so that there are 256 houses in each block. The houses along the street are still numbered in sequence, so the first house in the second block has the number 256 (remember that we started numbering at 0). One byte of information is allowed to reside at each address. This illustration correlates with how RAM memory is organized. Each block is referred to as a *page* of memory, starting at page 0.

The video display screen is not a part of RAM memory in the Apple. However, each display position on the screen displays a byte of information that corresponds to a byte of information that is stored in RAM, sort of like a mirror. When the computer is displaying a screen full of text, the video monitor is actually reflecting pages 4, 5, 6 and 7 of RAM memory. (This corresponds to actual RAM addresses of 1024 through 2047.) The RAM memory that is reserved for display storage is referred to as a "buffer." Thus pages 4-7 are the memory buffer for the text display.

Your Basic program instructions are stored in memory, starting at location 2048 (page 8), right after this memory buffer. So when your program uses an instruction such as

10 HOME: PRINT"HELLO"

this instruction is placed in RAM somewhere just above location 2048 in page 8. When the program is run, pages 4–7 are cleared out and the ASCII codes for the word HELLO are placed in memory locations 1024–1028. In addition, those same codes are sent to the video driver that directs the five characters to be reproduced on the screen display.

Lo-res graphics use the same RAM buffer area that the Apple uses for text displays. As far as the Basic user is concerned, only two single word instructions, GR and TEXT, are needed to switch the computer's interpretation of how to send information stored in the buffer to the screen. The GR instruction tells the computer to send that data to the screen as graphics characters, while TEXT tells the computer to send the data as text characters. Of course, if the RAM is filled with graphics codes and the word TEXT is received, the display will fill with garbage as the text character generator produces characters to correspond to the graphics codes. The HOME command must then be used to clear the screen of the garbage.

There are actually two screen buffers for lo-res graphics display. The manual refers to these as "pages," but so as not to confuse this use of the word with a "page" of RAM (containing 256 bytes), I will refer to them as screen buffers. The secondary lo-res screen buffer coincides

Address correspondence to Dan Bishop, PO Box 429, Buena Vista, CO 81211.

# SPRING APPLE SAI

### FD-35 DISK DRIVE

By MA Systems

- \* Direct Replacement for Apple Disk II
- ★ Compatible with Apple Controller or other Apple compatible controllers
- ★ Specially designed electronics with low power consumption
- ⋆ DOS 3.3 and 3.2 compatible
- \* Owner's Manual and Warranty Card included
- ★ 90-day Warranty

MEW INTRODUCTORY OFFER

CONTROLLER CARD \$89.95

### APPLE II KEYBOARD \$99.95

From the Keyboard Co.

- \* Brand New Rev. 7 keyboard -NOT an imitation
- ★ Special Purchase Supply very limited
- \* Includes Encoder Board and Cable

### APPLE COMPATIBLE POWER SUPPLY \$99.95

- ★ Compact Switching Design
- \* All Outputs regulated
- \* Short Circuit and Overload Protection
- ★ Complete with Apple-type plug-in power cord
- ★ Apple Compatible Yet higher output allows more disk drives and cards without overheating
- ★ +5V @ 5A, +12V @ 3A. -5V @ .5A, -12V @ .5A
- ★ Shielded enclosure: 10¾" x 3½" x 23/16"

### VIEWMAX 80

A Full Function 80 column card for Apple II\*

> 2 YEAR WARRANTY **\$199**95

### **NEW IMPROVED** JDR COOLING FAN

FOR YOUR APPLE II

- ★ Easy modification no modification of Apple required
- Eliminates overheating problems
- Switch on front controls fan. Apple, and extra outlet
- \* Rotron whisper fan is the quietest, most reliable on the market

### **NOW WITH SURGE SUPPRESSION**

WITHOUT SURGE SUPPRESSION \$59.95

### INTERFACE CARDS

By Perisoft

### PRINTERLINK \$79.00

- ★ Centronics Standard Parallel Interface for Apple II
- ★ Simple to use Yet supports custom driver applications from ROM or Disk
- \* Includes card, cable and user's manual
- 1 Year Warranty

### MESSENGÉR \$119.00

- ★ Serial I/O for Apple II
- ★ Connects virtually any RS-232 serial device
- 6 switch selectable drivers:
  - 4 printer drivers
  - Terminal Driver 40 or 80 driver
- \* Includes card, cable and user's manual
- ★ 1 Year Warranty

### JDR 16K RAMCARD

For Apple II\*

- ★ Expand your 48K Apple to 64K
- ★ Fully compatible with Apple Language System — Use in place of Apple Language card
- \* Provides extra memory for Visicalc™
- ★ Run PASCAL, FORTRAN, Integer Basic with appropriate software
- ★ Highest quality card features: gold edge connector, sockets for all IC's

### NOW WITH 2 YEAR WARRANTY

ASSEMBLED & TESTED **\$44**95 WITH WARRANTY .....

KIT — INCLUDES ALL \$**40**95 PARTS & INSTRUCTIONS . . .

BARE PC CARD WITH INSTRUCTIONS ..... \$1495

### MONITORS

**GREEN PHOSPHOR** 

NEC JB1201M **\$169**00

ZENITH ZVM-121 **\$119**00

COLOR

AMDEK COLOR 1 \$33500

**IF YOU CAN FIND A PRICE LOWER** ELSEWHERE. LET US KNOW AND WE WILL MEET OR BEAT THEIR PRICE! (SEE TERMS BELOW)

### OKIDATA PRINTERS

- \* 120 cps, 9x9 Dot Matrix
- ★ 50% faster than EPSON
- \* Parallel and Serial interfaces are standard

ML-82A ..... \$479<sup>50</sup> ML-83A ..... \$699<sup>95</sup>

ML-84 PARALLEL . . . \$105900

CALL FOR PRICES ON 82A TRACTOR OPTION AND 82A, 83A GRAPHICS OPTION. CABLES AND INTERFACE CARDS AVAILABLE

### **54" DISKETTES**

ATHANA SS SD SOFT ... 24.95 MEMOREX SS SD SOFT 26.95 VERBATIM SS DD SOFT 29.95 VERBATIM 10 SECT. HARD 29.95

### NASHUA

TOP QUALITY - LOW PRICE!

Single Sided, Single Density Soft Sectored with Hub Ring

\$19.95 BOX OF 10

### ORDER TOLL

800-538-5000



CALL US FOR VOLUME OUOTES

\* APPLE IS A TRADEMARK OF APPLE COMPUTER CO.

(c) 1983 JDR MICRODEVICES, INC.

**MasterCard** 

with the same four pages of RAM that are used for program storage, pages 8–11. Because of this, rather unusual programming techniques are necessary to use this secondary screen buffer. Otherwise, your program would get clobbered. Consequently, the secondary screen buffer for lo-res graphics is not often used.

By the same token, there are two screen buffers for hi-res graphics. The first of these occupies pages 32-63 of RAM memory (addresses 8192-16383), and the second uses pages 64-95 of RAM (addresses 16384-24575). Of course, in order to use the secondary hi-res screen buffer, you must have over 24K of RAM. The instruction that tells the computer to switch from text mode or lo-res mode into hi-res mode is simply HGR to access the primary hi-res screen buffer, and HGR2 to access the secondary hi-res screen buffer.

Circle 87 on Reader Service card.

# "POWER FAILURE"

Goodbye valuable data. Unless you have a Guardian Angel uninterruptable power source on duty.

Guardian Angel switches to 150 watts of backup power in 1/100 of a second or less while alerting you of blackout or brownout conditions. Its rugged 12V battery gives you up to six minutes (15 at half-rated power), enough to save your data and shut down your system if line power does not return.

Guardian Angel is compatible with virtually every major microcomputer system, including Apple, IBM, H-P, TRS-80, Xerox, Eagle and Osborne. Its transient voltage suppressor also prevents system damage from power spikes.

Guardian Angel simply plugs in between your power source and your microcomputer. Its compact size permits either desktop use or out of the way placement.

Protect your investment: see your R.H. Electronics dealer today about

Guardian Angel or contact us at 566 Irelan Street, Buellton, CA 93427.



Guardian Angel\*, with LED power status indicator, automatically safeguards data from blackouts, brownouts for just \$595

RHELECTRONICS, INC.

\*Patents pending, UL listed, FCC approved, 240V/50 Hz version available. Dealers and OEM inquiries invited.

"Lo-res and hi-res graphics differ in the number of display positions that are available on the screen."

Since the RAM used for these two buffers is simply an extension of the RAM used for storing your Basic program, a long Basic program that extends above page 32 will restrict your use to the secondary screen buffer. You can use both buffers with long programs but, as with the secondary lo-res screen buffer, you'd have to take extraordinary measures to clear the buffer areas while still maintaining the integrity of your program. Figure 1 shows how these areas of RAM relate to each other.

### **Apple Graphics Screen Displays**

At this point you may be asking how lo-res and hi-res graphics differ. The main difference is in the number of display positions that are available on the screen. This in turn affects the size of each point that can be plotted on the screen, and the overall appearance of the display.

Lo-res graphics provide a full screen display that consists of 40 columns by 48 rows. Thus each point that is plotted in lo-res will have the same width as a text character and half the height. In other words, it will appear as a small square (half the

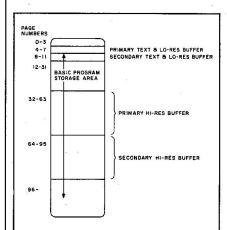


Figure 1. Memory Map of Apple II RAM, showing the locations of the four screen buffer areas used by the Apple for text, lores, and hi-res displays.

Thank Heaven We got a Guardian Angel.™ height of the cursor block). In RAM, each byte contains the color code for two of these blocks. The two blocks are stacked vertically, so memory address 1024 contains the codes for the blocks located in column 0, rows 0 and 1.

Hi-res graphics provide displays that consist of 280 columns and 192 rows. To get that many dots (53,760) on the screen, you can expect the individual dots to be pretty small. This is super for any diagonal lines (they won't have a stair-step appearance) and curves that look like curves. Of course, much more RAM is required to buffer a hi-res screen display (32 pages vs. 4 for lo-res).

The lo-res graphics allows selection of up to 16 different colors (0-15), using the COLOR = ## command. In order to support that many colors in hi-res graphics, considerably more memory would be required. Thus a compromise of sorts is reached, and the number of hi-res colors is restricted to 8 (0-7), using the command HCOLOR = ##. Figure 2 lists the colors available for both lores and hi-res graphics along with the corresponding number appropriate to that color. The number code for hi-res colors is misleading, however, in that the dot's position on the screen has as much to do with determining that dot's color as the number selected for HCOLOR. But more about this next month.

With the Apple it is no simple matter to mix text with graphics on the same area of the screen. In hi-res, this can be done by plotting the letters in or by defining the individual letters as shapes and drawing the shapes on the screen in the desired location. In lo-res, only large block letters may be drawn on the screen. However, it is possible to reduce the size of the screen in either hi-res or lo-res mode so that the bottom four text rows (corresponding to 8 lo-res graphics rows or to 32 hi-res graphics rows) are left open for text. In fact this is the normal result when either GR or HGR commands are used to access these modes. On the other hand, HGR2 results in full screen graphics rather than mixed text and graphics.

To switch between full screen

graphics mode and mixed text and graphics, in which the bottom four lines are opened as a "text window," the following instructions are used:

POKE -16301,0 changes graphics display from full screen to mixed text plus graphics. POKE -16302,0 changes graphics display from mixed text plus graphics to full screen graphics.

In either case, to be able to easily use the four rows of text (using PRINT statements or whatever), you must be using the primary screen buffer area, whether in lo-res or in hi-res graphics. This is because the text buffer area that is displayed on the bottom four rows corresponds to the graphics buffer area then in use, whether it is the primary or secondary area. And recall that the secondary buffer area for lo-res (and thus also for text) coincides with the RAM area used to store your program.

What this means, then, is that if

Circle 91 on Reader Service card.



Lo-Res	Lo-Res	Hi-Res
0—black	8-brown	0—black
1—magenta	9—orange	1—black or green
2—dark blue	10—grey	2-violet or black
3—purple	11—pink	3-violet, green or white
4—dark green	12—green	4—black
5—grey	13—yellow	5—black or red
6—medium blue	14-aqua	6—blue or black
7—light blue	15—white	7—blue, red or black

Note: In Hi-Res mode, the first color listed applies to dots plotted in even columns, the second to dots plotted in odd columns. Two dots side by side horizontally will appear white if the color is 3 or 7.

Figure 2. Color codes that are used in lo-res and hi-res graphics modes to specify the color of the pixel or block to be plotted next.

```
HLIN aa,bb AT ce

aa = starting column for horizontal line
bb = ending column for horizontal line
cc = row (0-47) in which the horizontal line will be drawn

VLIN aa,bb AT cc

aa = starting row for vertical line
bb = ending row for vertical line
cc = column (0-39) in which the vertical line will be drawn
```

Table 1. Graphic short cuts.

	SELECT HI-RES GRAPHICS MODE SELECT LO-RES GRAPHICS MODE
	SELECT SECONDARY DISPLAY BUFFER SELECT PRIMARY DISPLAY BUFFER
	SELECT MIXED GRAPHICS + TEXT MODE SELECT FULL SCREEN GRAPHICS
	SELECT TEXT MODE SELECT GRAPHICS MODE
CALL -1994	CLEAR UPPER 40 LINES OF LO-RES PRIMARY BUFFER AREA
CALL -1998	CLEAR FULL SCREEN (48 LINES) OF LO-RES PRIMARY BUFFER AREA
CALL 62450	CLEAR HI-RES BUFFER AREA (WHICHEVER ONE THAT IS CURRENTLY IN USE) TO BLACK.
CALL 62454	CLEAR HI-RES BUFFER AREA (WHICHEVER ONE THAT IS CURRENTLY IN USE) TO THE LAST COLOR SPECIFIED BY AN HOOLOR COMMAND AND USED BY A PLOT COMMAND.

**Table 2.** Switch controls that can be used to specify the screen display attributes at any given time, and some useful CALL instructions.

you're using full screen graphics in hires mode, in the secondary buffer area, and then POKE -16301,0 to switch from full screen graphics to mixed text and graphics, the bottom four lines of display will reveal part

of your program code!

To place text material into the bottom four lines of the screen display when using the primary screen buffer in mixed text and graphics mode, use the VTAB instruction to locate the printed material on the line desired (21–24). To return to text mode when the screen is displaying graphics, use the command TEXT:HOME. The reset key will return the screen to text mode also.

Figure 3 lists several commands that, when used as a group, define the specific screen mode at any time. Four "switches" are controlled by the POKE commands. These switches determine the following four attributes of the screen display:

- 1. Text display or graphics display.
- 2. Primary buffer or secondary buffer.
- 3. Hi-res or lo-res (if in graphics mode).
- 4. Full screen or mixed text and graphics (if in graphics mode).

In addition to these commands, four other useful assembly-language subroutines can be called from Basic using the CALL commands listed in Figure 3. They provide functions that are similar to the HOME instruction for the text mode.

### **Lo-Res Graphics**

When working with graphics on any system, you will find that a tablet of graph paper is your most valuable tool. This is true whether you are using lo-res graphics or hi-res graphics. Outline the screen on the paper, encompassing the same number of squares that your particular graphics mode supports on the video display (e.g., 40 by 48 for lo-res full screen mode). Then sketch in your figure(s) just as you would have them appear on the display, filling in the squares completely. If you wish, you might use colored pencils to correspond to the colors you will use in the display. You should then number the columns (0-39) and rows (0-47).

Your Basic program will now begin the graphics display by using the following procedure: first select lo-res graphics mode and, if desired, switch the display to full screen graphics. You may also wish to blacken the full screen (GR just cleared the top 40 lines) with a CALL -1998. Then specify the color you plan to use for the first block to be drawn.

# NAVIC SOFTWARE

Circle 167 on Reader Service card.

# \$900 SPECIAL

BUY ONE OF NAVIC'S POPULAR LO-COST PROGRAMS AT REGULAR PRICE, AND GET YOUR CHOICE OF ANY OTHER NAVIC PROGRAM FOR JUST \$9.00. (OFFER EXPIRES SEPT. 1, 1983).

### STOCKROOM MANAGER

### 1000 — Item Inventory Program

There are 5 separate files of 200 items each recorded on the diskette. Each entry is classified by its own part number and description up to 14 characters long. The item no. includes a file designator, and each entry also carries a location code, unit price and minimum stock level number.

Items may be retrieved from the files by searching for part number or description.

Printout routines are included for -(1) listing the entire inventory, (2) listing lowstock items below the preset minimum levels, and a separate routine for calculating the dollar value of the entire inventory.

\$30.00

### PORTFOLIO II

### Stock Market Investments

Price information entered on a daily, or weekly basis is compared with the purchase price to establish gains and losses for up to 40 individual securities and for the whole portfolio.

The program accumulates the history of each security's price flutuations. Trends are then presented as line graphs, with the stop-loss and profit-taking limits an integral part of the video screen display.

Portfolio II also has flexible routines for additions, changes, and deletions.

Printouts of portfolio contents, and lists of designated sell-offs are preformatted and selectable from the main menu.

\$27.50

# BUSINESS ANALYST Budgeting and Financial Planning

This program is designed for analyzing the expenses of a small company, by comparing historical to projected data. It calculates the effects of changes in income, labor costs, material costs, overhead and G&A expense on company operations

Up to 50 individual expense accounts are proportionately allocated to separate overhead and G&A expense pools. The user can adjust the proportions to test the effect on burden rate percentages.

Printouts of complete expense plans are available, and burden rate percentages are instantly computed for cost accounting and bidding purposes.

\$55.00

# MORTGAGE MAKER installment Payments & Amortization Tables

This program is useful for accountants, attorneys, brokers and others who are in business or arranging financing on monthly payment plans.

There are 2 separate routines included. The first routine quickly calculates the amount of the monthly payment required for a loan of any value, term and interest rate. The user simply enters the essential data, and the computer responds with the exact amount of the monthly payment.

The computer then prints out the schedule of payments, detailing the allocation of principal and interest, as well as the principal balance for each monthly payment.

\$19.95

### **CLIENT LIST**

### Personal Filing and Mail List Program

This program sorts and prints alphabetized lists with optional categories. It records Name, Address, Affiliation and Phone No. and prints labels up to 3-across arranged by zip code. Its applications are limited only by the users imagination. It accommodates up to 250 names.

Keep track of dues payments, and sort names by active or non-active membership status. Print alphabetical lists for fund raising activities and mailing labels for monthly bulletins.

Lists customers and prospects which are sorted by product interest and territory.

\$35.00

### CASH CONTROLLER

### A Special Accounts Payable

This program is specifically intended for the small businessman who is always short of cash. It helps him to apply available funds in the most judicious manner, by combining both age of invoice and dollar amount in the pay decision.

CASH CONTROLLER accommodates up to 300 invoices at a time, with routines for totalizing, finding, deleting, correcting, updating and listing the entire data base.

Printouts sorted by age, amount, complete list and combined payout list are selectable from the main menu. The program does not print checks.

\$30.00

### TAX SHELTER

### Personal Income Tax

This program is based on the 1983 Federal Income Tax Rate tables. It accepts entries for each of the IRS specified income categories, adjustments, deductions, credits and payment methods, and projects "bottomline" tax liability.

This program makes subsidiary calculations on income averaging, alternate taxes, capital gains, exemptions etc. before displaying a summary of the various categories of income and expense.

Separate data bases can be stored by varying situations or for different individuals.

TAX SHELTER is an invaluable tax planning and estimating tool. It is not intended for printing IRS forms.

\$45.00

### **MEDICAL ADVISOR**

### Diagnose Common Illnesses

FAMILY MEDICAL ADVISOR is a program to analyze overt symptoms and identify the most probable causative medical condition. It uses the power of the computer to diagnose common ailments, obscure diseases, or simple childhood illnesses using nearly 10,000 possible combinations of symptoms.

Simple "yes' or "no" answers to a series of questions prompted by the computer establish a unique data pattern. A special algorithm then enables the computer to analyze the accumulated data, and diagnose the most probable medical condition from a data base of nearly 200 common (and some not-so-common) illnesses.

\$37.50

ALL PROGRAMS RUN ON APPLE II PLUS OR APPLE IIE WITH SINGLE DISK DRIVE AND PRINTER



ORDER TOLL FREE 1-800-327-2133 IN FLORIDA CALL (305) 627-4132 OR SEND YOUR CHECK TO:



NAVIC SOFTWARE • BOX 14727 • NORTH PALM BEACH • FLORIDA • 33408

```
10 REM DEMONSTRATION PROGRAM THAT FRAMES A BOX IN ONE COLOR
                   AND FILLS IT WITH ANOTHER COLOR. TO CH
BOX POSITION AND DIMENSIONS, CHANGE THE
11 REM
                                                         TO CHANGE
12 REM
13 REM
                   VALUES IN LINE 30.
20 HOME
30 C1=15: C2=10: R1=8: R2=20
50 COLOR=2: GOSUB 100
60 COLOR=1: GOSUB 200
70 END
100 REM SUBROUTINE TO DRAW BOXES: .C1 % R1 ARE UPPER LEFT CORNER
                     COLUMN AND ROW; C2 & R2 ARE WIDTH AND HEIGHT
101 REM
110 IF C1+C2 > 40 THEN C2 = 40-C1
120 IF R1+R2 > 40 THEN R2 = 40-R1
130 HLIN C1, C1+C2-1 AT R1
140 HLIN C1, C1+C2-1 AT R1+R2-1
150 VLIN R1, R1+R2-1 AT C1
160 VLIN R1, R1+R2-1 AT C1+C2-1
170 RETURN
200 REM SUBROUTINE TO PAINT BOXES IN; C1 & R1 ARE UPPER LEFT
201 REM
                     CORNER OF BOX FRAME. C2 & R2 ARE WIDTH
202 REM
                     AND HEIGHT.
210 FOR I=R1+1 TO R1+R2-2
220
         HLIN C1+1, C1+C2-2 AT I
230 NEXT I
240 RETURN
```

Listing 1. Two subroutines that can be used to frame a box in any color specified and to fill the box in with a second specified color.

### 10 GR: POKE - 16302, 0: CALL - 1998 Now if you have an orange block to fill in at column 18, row 15, use the instruction

### 20 COLOR = 9: PLOT 18,15

The color may be redefined at any time with another COLOR = ## command. In this way you may fill the entire screen, one block at a time.

Fortunately, there are several short cuts to this technique. If you wish to draw a horizontal line with blocks having the same color, the HLIN...,... AT ... instruction may be used. Similarly, for vertical lines there is the VLIN...,... AT ... command. Both of these commands require that three numbers be included to complete the command. Table 1 indicates what these numbers represent for each of the two commands. So if we wanted to draw a vertical line through the center of the screen (column 19) in blue, we would add

### 30 COLOR = 2: VLIN 0,47 AT 19

and to add a horizontal line through the center of the screen that is green on the left side of the vertical line and yellow on the right side you would need:

```
40 COLOR = 12: HLIN 0,18 AT 23
50 COLOR = 13: HLIN 20,39 AT 23
```

So much for individual blocks, horizontal and vertical lines. With that we can draw boxes on the screen. But what if we want a diagonal line? For example, we may wish to draw a bright red X across

the screen. To make the X symmetrical, start at row 4 for the top of the letter and end at row 44 for the bottom. In that way you will traverse 40 rows as you traverse the 40 columns of the screen.

The FOR/NEXT loop can be used to good advantage for diagonal lines. In this case, you want the diagonal line to be drawn by incrementing both the column and row values by I after each block is drawn. That is, you want to plot point 0,4 first, then point 1,5; then point 2,6; etc. To accomplish this with a simple loop, the following lines should be added to your program:

```
60 COLOR = 1
70 FOR I = 0 TO 39
80 PLOT I, 4 + 1
90 NEXT I
```

As you can see, the loop counter I is used for determining both the column position and the row position. Also note that the PLOT instruction (as well as the HLIN and VLIN instructions) can use variables or mathematical expressions to specify the column and row positions.

Lines 60 through 90 plot half of the X. The loop counter steps the program through 40 PLOT instructions. In order to draw the other half of the X, it will be necessary to step through another 40 PLOT instructions. A similar loop could be written to accomplish this task. The program can be made more efficient, however, if you plot the second diagonal line within

the same loop that has already been set up. Add the following line to your program:

### 85 PLOT I, 44 - 1

This takes care of the second diagonal line. Notice the difference in the two PLOT commands of line 80 and 85 as far as the row specification is concerned. In line 80, each time through the loop the row position is incremented by 1 (just as the loop counter is incremented by 1). In line 85, each time through the loop, the row position is decreased by 1.

#### **Paint**


Some Basics have a PAINT command that allows the programmer to fill in geometric figures on the screen. However, proper use of FOR/NEXT loop instructions, using the loop counter as part of the PLOT instruction, enables any Basic to accomplish this task. Usually the filling in of a figure on the screen will require two nested loops. In Applesoft Basic, however, the HLIN and VLIN instructions act as built-in loops and their use can allow a figure to be "painted in" with just one FOR/NEXT loop.

Listing 1 contains a short program that uses two subroutines. The first will outline a rectangular box on the screen in a given color, while the second will fill the box in with a second color. Before calling the subroutines, the column and row position (C1 and R1) of the top left corner of the box must be defined. Similarly, the width of the box (C2) and its height (R2) must be given. By changing the values in line 30, you can construct boxes of any size anywhere on the screen. You can even make the entire screen into a box, with lots of smaller boxes inside it.

### **Lo-Res Animation**

Now the fun begins. It is just a short step from creating static displays to drawing objects that appear to move across the screen. The secret to motion is that if an object is drawn in the same color as the background color, the effect is the same as if the object were erased. Thus by drawing an object on the screen in some color

# APPLES APPLES APPLES



### I'll Tell You What . . .

Now you can put a bigger byte in your Apple. **NOT JUST** 

or 64K RAM on one Board or even 128K RAM on one Board

NEW from the legendary leader, you get the extraordinary S-CARD combination, only from Legend, to increase your Apple's byte from 64K RAM to one Megabyte on one RAM Board.

The fantastic **S-CARD** combination! From 64K RAM to one Megabyte user upgradable with just one RAM Board only from Legend Industries, Ltd. the legendary leaders in Apple compatible products.



### Legend Industries Ltd.

2220 Scott Lake Rd. Pontiac, MI 48054 (313) 674-0953

Ask about our complete line of products at your local dealer.

### AUTHORIZED DISTRIBUTORS:

EUROPE B.I.P. 220 Joseph Disjon 75018 Paris, France (1) 255-4463 WEST COAST Group 3 2613 Manhattan Beach Bwd. Redondo Beach, CA 90278 (213) 973-7844 NEW ENGLAND CDS 226 Route #122 Amherst, NH 03034 (603) 673-7375

FLORIDA
World Wide Products
Electronics, Inc.
10818 N.W. 6th Court
P.O. Box 680279
Miami, FL 33168
(305) 754-5475

EAST COAST and MIDWEST Legend Industries, Ltd. 2220 Scott Lake Rd. Pontiac, MI 48054 (313) 674-0953 Ask for Joe Krajenke or Norm Dybowski

```
REM JUMPING JACK - SIMPLE LO-RES ANIMATION EXAMPLE
     GR
 20
     COLOR=2: GOSUB100
 40
     COLOR=13: GOSUB 400: GOSUB 200: REM DRAW FIGURE A
     COLOR=0:
                  GOSUB 400:
                                                REM ERASE FIGURE A
     COLOR=13: GOSUB 500: GOSUB 210: REM DRAW FIGURE B
                  GOSUB 500:
     COLOR≂O:
                                                REM ERASE FIGURE B
    GOTO 40
HLIN 15,25 AT 39:RETURN: REM DRAW PLATFO
FOR I=1 TO 200: NEXT I: RETURN: REM LONG PAUSE
 80
100
                                                REM DRAW PLATFORM
200
     FOR I=1 TO 50: NEXT I: RETURN:
                                                REM SHORT PAUSE
400
    REM SUBROUTINE TO DRAW FIGURE STANDING STRAIGHT
    VLIN 34,38 AT 18
VLIN 33,38 AT 19
VLIN 33,38 AT 20
420
430
    VLIN 34,38 AT 21
440
     RETURN
500
    REM SUBROUTINE TO DRAW FIGURE B STRADDLED
    PLOT 17,32: PLOT 22,32
    PLOT 17,32: PLOT 22,32
HLIN 17,22 AT 34
PLOT 17,33: PLOT 22,33
VLIN 33,36 AT 19
VLIN 33,36 AT 20
PLOT 18,37: PLOT 21,37
520
530
540
560
    PLOT 17,38: PLOT 22,38
580
    RETURN
```

Listing 2. Jumping-Jack program to illustrate fundamental principles involved with computer animation.

(with black background), then redrawing that object, using exactly the same coordinates but using COL OR = 0 (black), then drawing the object again in the original color but using slightly different coordinates, you will have made the object appear to have moved.

The simplest example of this technique is a short program that causes a block to appear to move across the screen from left to right. A pause loop is inserted into the program at line 50 so the progress of the block can be more easily observed.

```
10 GR
20 FOR I = 0 TO 39
30 COLOR = 12
40 PLOT I,20
50 FOR J = 1 TO 50: NEXT J
60 COLOR = 0
70 PLOT I,20
80 NEXT I
```

To get the block to return from right to left, add line 120 (below) and repeat lines 30 through 80 using line numbers 130 through 180.

```
120 FOR I = 39 TO 0 STEP -1
Then add line 200:
```

You now have a block that seems to bounce back and forth across the screen.

To achieve the same effect with a more complicated figure, use a subroutine filled with the necessary PLOT information to define the figure. Then in lines 40, 70, 140 and 170 use a GOSUB instruction instead of the PLOT commands to jump to this subroutine. In this way a static figure (such as a ball, flying saucer or submarine) can be drawn, erased and redrawn, causing the figure to move back and forth across the screen.

If the figure itself is to show movement, such as an animal, human figure or bird, in which arms, legs or wings alternate between different positions, then two or more subroutines must be called in succession, with each subroutine showing the figure in a different position. Each cycle through the loop will take the figure through all of its various positions. The basic principle of drawing the figure, erasing it and then redrawing it in a different position and location remains the same as before.

Listing 2 contains a very simple example of this technique. Although not very sophisticated with the block graphics of lo-res, and using only slow Basic commands, this program does illustrate the concepts described above. The figures must be kept small so that the Basic PLOT commands can complete the figure as quickly as possible. The same techniques work with hi-res graphics as well, and can produce some

really astonishing effects, particularly when more sophisticated imaging techniques are used.

### Detecting a Hit

Only one additional command needs to be introduced in order to complete the repertoire of lo-res graphics commands (with the exception of a a few POKEs to be mentioned later). Many games are designed around the idea of shooting at or bombing a target or intercepting a ball. There must be some way of determining when an attempt to plot a point on the screen results in placing the point over a screen position that has already been plotted. The command that does this uses the SCRN(aa,bb) function. This function "looks at" the screen position that has column aa and row bb and returns a number that corresponds to the color found at that location. If the screen display is using black for a background, then the statement

#### X = SCRN(15,32)

will return a value of 0 if position 15,32 has not been lit up with a PLOT instruction, or some value between 1 and 15 if it has been lit. So before plotting the new position for the tennis ball, for instance, the proposed position is checked to see if the SCRN() value for that position is still 0. If it is, the ball is redrawn to the new position. If the SCRN() value for that position is not 0, then a hit must have been made with either the racket or with the border at the edge of the screen. By using different colors for the racket and the border, the value of X will also tell you which object the ball bounced against.

### Lo-Res Histogram Construction

Listing 3 illustrates a useful application of lo-res graphics to business applications. Again, this program has been designed to illustrate the concepts presented in this article and thus lacks frills. Even so, it stands as a useful program without further additions. The program allows the user to construct a histogram (bar graph) for up to five different sets of data. Each set will be represented by a different color, with bars drawn side by side on the screen. A total of

200 GOTO 20

### **VR DATA ANNOUNCES:**

# THE PRICE WAR IS OVER!



DISK CART

10 MEG — \$1249. 10 - 10 MEG - \$1999. 15 - 15 MEG - \$2299.

15 MEG — \$1449.

5MEG DISK CARTRIDGE \$75.00

### **ADAPTOR KIT**

For APPLE II & IIe \$150. For FRANKLIN 150. 150. For IBM-PC/XT 150 For TRS-80 MOD i For TRS-80 MOD III 150. 150. For LNW-80/11 **Under Desk Mounting Bracket** 34.95 1 Yr Ext. Warranty \$150.

As with our Winchester Hard Disk Drive, all our designs are tested, re-tested and "burned in." We're so proud of our quality control that we offer an unconditional extended warranty covering full costs of parts and labor on all VR Data products.

INTRODUCTORY SPECIAL PACKAGE

**SAVE \$75.00** 

**5Meg Winchester** fixed drive **5Meg removable Disk** Cartridge drive

**Adaptor** 

(your choice) 5Meg Disk Cartridge

\$150.

\$995.

\$595.

FREE

\$1740.

If You Don't See It Advertised Call Us & Ask For It.

777 Henderson Boulevard N Folcroft, PA 19032 (215)461-5300



**Call Toll-Free** 800-345-8102

CABLE "VRDATA" TELEX 845-124



**MasterCard** 

Published prices reflect cash discount. All prices are subject to change without notice. TRS-80 and TRSDOS are trademarks of Tandy Corp. DISK III is a trademark of VR Data Corp. 8:30AM-7PM E.S.T. Mon.-Fri., Sat. 10AM-3PM

```
REM LO-RES HISTOGRAM (BAR GRAPH) PLOTTER
                           NUMBER OF DATA SETS
NUMBER OF ELEMENTS IN EACH SET
 20
30
               SD$ & SD
     REM
               NE$ & NE
D$(I)
     REM
 4450
                            NAME FOR EACH DATA SET
     REM
                            COLOR FOR EACH DATA SET
     REM
               C(I)
  6ŏ
                            J'TH DATA ELEMENT FOR SET I
     REM
               D(I,J)
                            MAXIMUM DATA VALUE ENTERED
 70
     REM
               MX
                            LOOP COUNTERS USED INTERNALLY
               I & J
     REM
  90
     REM
 100
     HOME
     DIM C(5), D$(5)
GOSUB 500
GOSUB 1000
 110
 120
 130
     GOSUB 800
     VTAB 24: INPUT"PRESS (RETURN) TO END..."; X$
 160
     TEXT: HOME: END
     REM DATA ENTRY SUBROUTINE
INPUT"HOW MANY SETS OF DATA (5 MAX)? ";SD$
SD=VAL(SD$): IF SD<1 OR SD>5 THEN 500
PRINT"HOW MANY ELEMENTS IN EACH SET (";INT(40/SD);" MAX)?";
INPUT" ";NE$: NE=VAL(NE$)
 510
     IF NE(1 OR NE)INT(40/SD) THEN PRINT"TOO MUCH DATA": GOTO 500 FOR I=1 TO SD
 540
 550
 560
           PRINT"KEY NAME FOR DATA SET #"; I;
 570 IN
580 NEXT I
           INPUT": "; D$(I)
590
600
     DIM D(SD,NE)
C(1)=1: C(2)=7: C(3)=9: C(4)=12: C(5)=2
 610
 620
     FOR I=1 TO SD
           HOME: PRINT"DATA FOR "; D$(I)
 630
 640
           FOR J=1 TO NE
 650
                PRINT"SET #"; I;" - ELEMENT "; J;": ";
                INPUT""; D$
                D(I,J)=VAL(D$)
IF D(I,J)> MX THEN MX=D(I,J)
 670
680
 690
           NEXT J
 700 NEXT I
 710
      RETURN
 800 GR: HOME: REM BAR GRAPH PLOTTING SUBROUTINE
     FOR J=1 TO NE
FOR I=1 TO SD
 820
 830
                 COLOR=C(I)
                VLIN 40-D(1,J),39 AT I+SD*(J-1)-1
VTAB 21: IF J/2=INT(J/2+.1) THEN VTAB 22
PRINT LEFT$(D$(I),1);
 840
 850
 860
 870
           NEXT I
 880 NEXT J
 890
      RETURN
 990 REM SUBROUTINE THAT NORMALIZES DATA TO FIT SCREEN DISPLAY
1000 FOR I=1 TO SD
           FOR J=1 TO NE
1010
                 D(I,J) = INT(D(I,J)*40/MX)
1020
1030
           NEXT J
1040 NEXT I
1050 RETURN
```

Listing 3. Business Application for lo-res graphics. This program plots a histogram (bar graph) for up to 40 elements which may be divided into up to five sets or categories.

40 different elements may be displayed. So if a single set of data is being used, 40 elements from that set may be entered. If two sets are being compared, then each set may have up to 20 elements. If five sets are used, then each set is limited to eight elements.

For example, suppose you wished to illustrate the relative GNP for the United States, Germany, Great Britain and France over the past ten years. You will have four sets of data, and each set will contain ten data elements. The program will ask for the number of sets you wish to have displayed (five max) and will ask you to provide a name for each set. The

display will use only the first letter of the name, so choose names for each set that start with a different letter. For example, the four countries listed above could be named United States, Germany, Britain and France.

You are then asked for the number of elements to be included in each set. The computer will reject any entry here that will result in more than 40 total elements to be plotted. The program uses this information to dimension the data array, and you are then prompted to enter the data elements for each set, one complete set at a time.

In order to make the most use of the screen height, the program keeps track of the data elements as they are entered and saves the single element with the largest value as MX. This element is then used to adjust the relative heights of all of the other elements so that MX will rise from the base line to the top of the screen. This process might be referred to as a normalization, with each element being multiplied by 40 and divided by the value of MX. Thus their relative values will remain the same, but all of the elements will now have values between 0 and 40 and will thus fit onto the video screen.

The plotting routine displays the first elements from each set, side by side; then the second elements of each set; then the third; etc. Each set is represented by a different color, as well as a one-letter prompt on the text display line in rows 21 and 22, so the different sets can be differentiated and compared with ease.

Another example using this program might be to compare the number of older homes sold vs. new homes sold for the last 20 months within the city or county. Or how about comparing interest rates vs. number of real estate sales over the last 20 months. A note of caution about the values you choose when comparing different items, however. This program assumes that all values will be in the same ball park. So if your interest rates run from 9 percent to 18 percent and the property sales run from 120 to 350, then multiply the interest rates by 15 before entering them. The range of interest rates then becomes 135 to 270 (relative values), which can then be plotted side by side with the property sales.

#### Conclusion

With the procedures described in this column mastered, you will find little difficulty in jumping into hi-res graphics, which will be the subject for next month's column. I will demonstrate a method for using the shape table capability of the Apple that is simpler to use than the method described in the Applesoft Manual, and suggest a method for allowing the use of both hi-res buffer areas, even when the Basic program extends into one or both of these areas.

YOU DON'T HAVE TO GET HIT OVER THE HEAD TO REALIZE HOW QUICKLY APPLE TECHNOLOGY

IS CHANGING."

"It used to be that those one-size-fitsall computer magazines were fine for learning more about computing. In fact, they were about all one could find. And it was a treasured issue indeed that contained more than one article about your particular system.

The gravity of this situation was beginning to dawn when suddenly it struck me...and I made the greatest discovery of my career, inCider.

inCider is a monthly magazine devoted exclusively to the Apple\* computer. Each issue contains more Applespecific information than any other magazine, including:

- programs
- articles
- applications
- •new product announcements
- reviews
- tutorials
- utilities

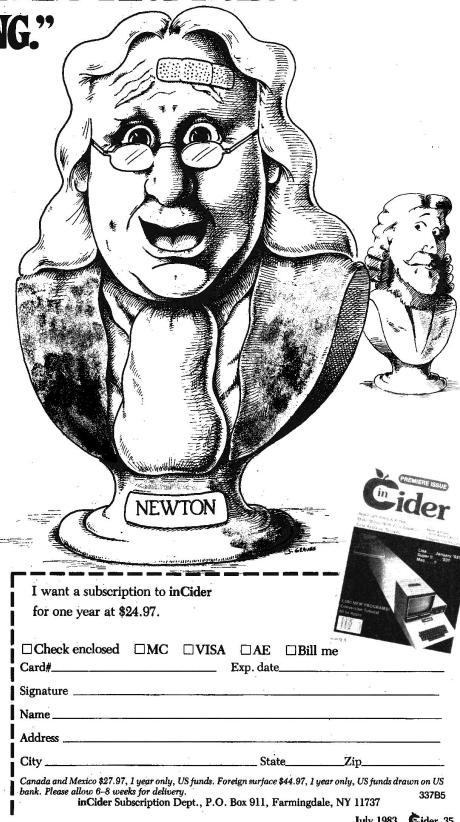
inCider promises to revolutionize the world of Apple computers and for only ---\$24.97. You'll receive 12 monthly issues of inCider loaded with money-saving ads and advise, each issue saving you several times your initial investment. It doesn't take a genius to know a great deal when he sees one."

Send in the attached order form, the coupon below, or call toll free

1-800-258-5473

inCider Subscription Department PO Box 911, Farmingdale, NY 11737

\*Apple is a trademark of Apple Computer Inc.



### The Assembly Advantage

by Randy Hyde

### **Control Structures**

In the previous three installments of this column I've described how to define and use SPEED/ASM variables and how to perform the standard integer arithmetic operations, and I've discussed some 6502 code necessary to write complete SPEED/ASM programs. With most of the basics behind us, its' time to begin a consideration of SPEED/ASM's control structures.

### The FOR...NEXT Loop

SPEED/ASM supports two variations on Basic's FOR. NEXT loop: FOR and FOR0. The FOR subroutine is a generalized FOR loop that allows variable initial/ending values and a stepsize. The FOR0 routine is a specialized version of FOR that assumes the initial and ending values are constants and that the stepsize is one. Since the FOR0 loop is used better

than 90 percent of the time, I will describe it first.

The FOR0 loop uses the structure:

JSR FORO

ADR IVAR, STARTVAL, ENDVAL

; Body of loop

ISR NEXT

IVAR must be the name of a SPEED/ASM integer variable; STARTVAL and ENDVAL must be integer constants. If you specify a

10 FOR I = 1 TO 20

20 PRINT "I = ";I

30 NEXT I

40 END

Listing 1a. Sample Basic FOR...NEXT routine.

SPEED/ASM variable name for STARTVAL or ENDVAL, SPEED/ASM will use the *address* of the variable, not the contents of the variable, as the initial or final value.

Since most FOR loops take the form:

FOR I = 1 TO 10

the FOR0 routine turns out to be quite adequate for most applications. See Listing 1 for a sample Basic FOR... NEXT routine and its SPEED/ASM equivalent.

As in Basic, it is illegal to jump into the middle of a FOR... NEXT loop in SPEED/ASM. Unlike Basic, SPEED/ ASM isn't nice enough to tell you that you've executed a NEXT without a

Address correspondence to Randy Hyde, 925 Lorna St., Corona, CA 91720.

```
EXIT
          EQU $FF69
                 INIT
                            ;Always before running a SPEED/ASM PGM.
          JSR
                 FOR0
          ADR
               I,1,20
;Body of loop
          ISR
                 "I = ",0
          BYT
          JSR
                PRINT
          ADR
          LDA
                #CR
                            :Print the return at the end
                PUTC
                            of the line.
          JSR
                NEXT
          IMP
                EXIT
:Variable declaration(s)
          ADR
          END
                  Listing 1b. SPEED/ASM equivalent.
```

```
ISR
                 FOR0
          ADR I,1,10
  ;Body of loop
                 EXITLP
          IMP
          ISR
                 NEXT
          JMP
                 DIDNTXIT
  Exit condition at this point.
  EXITLP PLA
          PLA
          PLA
          PLA
          PLA
          PLA
          PLA
          PLA
  DIDNTXIT:
Listing 2. Popping data off a stack.
```

The new Transtar 130 daisy wheel printer generates a full-page letter in 78 seconds. The least expensive 40 cps printer does it in 36. Only 42 seconds difference...for twice the price. At only \$895, the Transtar 130 letterquality printer makes speed its only compromise. Shannon-text rated at 16 cps, the Transtar 130 gives you better printing quality than any 40 cps printer. It allows you the full range of wordprocessing functions such as proportional spacing, superscript, subscript, underscoring and a true boldface. The 130 is "plug and go" compatible with the bestselling word processing packages. It's quiet: only 65dB. It's durable. It boasts a unique new autoload feature that automatically loads paper to one of four preselected positions with the touch of a button. And, as if that weren't enough, its end-user warranty runs a full six months-twice that of most of its competitors.

Affordable and loaded with all the features of printers costing twice as much, the Transtar 130 letter-quality printer retails for less than \$900. But it's up to you: Is 42 seconds really worth \$1000?

Box C-96975, Bellevue, Washington 98009

Circle 280 on Reader Service card.

matching FOR. Instead, the system simply hangs up (or begins doing bizarre things to the screen or accessing your peripheral devices). Therefore, you should always make sure that there are no jumps into the range of a FOR loop. For example, the following is definitely forbidden:

```
JMP ENTERFOR; Can't dol
JSR FOR0
ADR I,1,10
;
ENTERFOR:
;
JSR NEXT
```

It is in equally bad taste to jump outside the range of a FOR...NEXT loop from within a FOR loop. Basic also disallows this, but is much more forgiving. The latter won't catch the error until you overflow the FOR... NEXT stack (by doing it too many times). SPEED/ASM, on the other hand, explodes spectacularly the next time you execute an RTS or otherwise attempt to access the top of the stack.

The reason a jump into or out of a FOR... NEXT loop causes problems is that the FOR subroutine pushes data onto the top of the stack and leaves it there. This data is popped off and processed by the NEXT subroutine later on. Obviously, if you call the FOR routine from within a subroutine and then execute an RTS without first completing the loop by calling the NEXT routine, the 6502 will attempt to use the data pushed onto the stack by the FOR routine as the return address. Typically this will not return you to the spot you're interested in.

For those of you who regularly use the POP command in Applesoft, yes, you can pop this data off the stack and prematurely exit a FOR...NEXT loop. The SPEED/ASM FOR...NEXT loop pushes 8 bytes of data onto the stack so you can repair the stack by popping 8 bytes off. This is accomplished by executing eight PLA instructions in a row. See Listing 2.

The FOR subroutine is similar to the FORO subroutine. The major difference is that the FOR subroutine allows variable starting and ending values and a variable stepsize. The exact syntax for the FOR subroutine is:

```
JSR FOR
ADR <index var>,<start var>, <end var>,
<step var>
```

where index var is the name of the variable used as the loop index, start var is the name of the variable containing the starting value, end var is the name of the variable containing the ending value, and step var is the name of the variable containing the stepsize. To simulate the Basic statements:

```
10 FOR I = J TO K STEP STP
20 NEXT I
you would use the SPEED/ASM code:
JSR FOR
ADR I,J,K,STP
```

```
JSR NEXT
```

Note that the FOR loop accepts only variable names; constants are not allowed. If either the starting or ending value must be a variable, or your loop requires a stepsize, then you must use a FOR loop and all the values must be specified as variables. For example, consider the Basic loop:

```
10 FOR I = J TO 100
20 NEXT I
```

Because the starting value (J) is specified as a variable, the FOR0 routine cannot be used. The FOR routine, however, requires that the starting, ending and stepsize values all be specified as variables. Therefore, to convert the statement above into SPEED/ASM code you will need to create two "dummy" variables: one to hold the ending value constant (100) and one to hold the stepsize constant (1). Use the code in Listing 3.

Note that the constants/variables C100 and C1 are sandwiched between a JMP instruction and the beginning of the loop. Since these values are static (they do not change) they should be incorporated into the code instead of standing at the end of the program with the variables. Although they are constant values they still must not be executed as 6502 instructions. Hence, a JMP instruction was executed to skip past the constants.

The FOR subroutine is very powerful, even though it may be somewhat cumbersome to use if the starting, ending and/or stepsize values are

```
JMP STRTLP
C100 ADR 100
C1 ADR 1
;
STRTLP JSR FOR
ADR I,J,C100,C1
;
;
;Body of loop
;
JSR NEXT
```

Listing 3. A FOR routine using "dummy" variables.

```
1 J = 2
5 I = 1
10 IF I> = 10 THEN GOTO 20
11 I = I*J
12 GOTO 10
20 END
```

Listing 4a. Sample Basic IF routine incorporating a GOTO statement.

	EXIT	EQU	<b>\$FF6</b> 9
		JSR	INIT
		JSR	LOAD
		ADR	2,J
		JSR	LOAD
		ADR	l,I
	L10	JSR	IFI0
		ADR	I,GE,10
15		BTR	L20
		JSR	MUL
		ADR	I,J,I
		JMP	L10
	;		
	L20	JMP END	EXIT

Listing 4b. SPEED/ASM equivalent using BTR.

constants instead of variables. The inconvenience is actually minimal since most of the time the FOR0 subroutine is used instead of the FOR subroutine.

### The SPEED/ASM IFI And IFI0 Routines

SPEED/ASM uses two routines to compare integer values: IFI and IFI0. IFI compares two integer variables; IFI0 compares an integer variable to an integer constant. Six types of comparison are possible. The IFI and IFI0 routines return "true" if a com-

to 20 Megabyte Units Available rices Begin at	\$1600.00
SPECIAL OF THE MONTH: IEW "Star Gemini" Printer Iot Matrix With Graphics, 100 CPS Model 10 — Reg. Retail \$499.00 Parallel — Sa Model 15 — Reg. Retail \$699.00 Parallel — Sa Reg. Retail \$799.00 Serial — Sa IcC-Itoh F10 Starwriter" Printer Ises "Diablo" Printwheels & Ribbons, 40 CP Iotroma Tractor	ale \$ 459.90 Sale \$ 525.00 ale \$ 615.00
BROTHER" HR1 DAISYWHEEL PRIN	
ffordable/Letter Quality/17 CPS — Limited Qu Serial — New Low Price Parallel — New Low Price	
MICROLINE OKIDATA" DOT MATRIX	
acemark 2350 (350 CPS/136 Col.) acemark 2410 (350 CPS/136 Col.)	\$ 349.00 \$ 499.95 \$ 799.00 \$ 659.00 \$1200.00 Parallel \$1295.00 Serial \$1395.00 Parallel \$2659.00 Serial \$2800.00 Parallel \$2959.00 Serial \$3100.00
EW! "TRANSTAR 140" DAISY WHEE 40 CPS • "Diablo" Compatible Printwheel an Iterface • 256 Byte Buffer	
PRISM'' COLOR IMPACT'' MATRIX I rints in For Basic Mixable Colors! (A Rainbov Prism 132" with Sheetfeed • Graphics • Sprin Apple To Pris	v Of Colors)
GRAPHITTI" GRAPHICS/PARALLEL I NTERFACE	
VERSAbox'' SPOOLER/BUFFER /ith Optional Real Time Clock Interface Displa	ay Your Price \$ 224.00
VERSAcard" our Cards On One + Two New Options	Your Price \$ 179.00
OK12" APPLE PRINTER INTERFACE onnects Your Apple II To "Okidata" Or "Star	
EXPANDA-A-RAM" 6K To 128K Expandable RAM Card	16K <b>\$ 202.50</b> 32K <b>\$ 224.00</b> 64K <b>\$ 337.50</b> 128K <b>\$ 445.50</b>

#### "MICRO-SCI" FLOPPY DISK DRIVES FOR APPLE II & III VAILABLE

Programme For Apple II Direct Replacement For Apple Disk II (256 Bytes Only \$ 300.00 Only \$ 360.00 Only \$ 95.00 acks) 3 For Apple II (143 Bytes - 35 Tracks) Your Price dels Available - Call For Prices!

#### **FOR LESS**

1/4" Lifetime Limited Warranty

ded Double density Reg. \$44.95 **\$24.90** bx of 10 ided Double density \$31.90 bx of 10

AL complete with hub rings & lifetime warranty

led Single density \$18.70 bx of 10 led Double density \$20.70 bx of 10 ided Double density \$27.80 bx of 10

Only \$179.95/case of 100 ded Single density

skette Storage Box — Holds 75 Disks, Smoked Acrylic Up Lid Only \$24.95

rademarks • Limited Time Offer/Limited Quantities • Prices subject to change without es do not include state taxes

To order or for FREE literature, call TOLL-FREE



phone or by mail. We accept Visa, MasterCard, cashier's certified checks, and money orders. With personal checks, litional time for bank clearance. Your bankcard will not be until your order is shipped. On orders over \$1,000, we pay surface only) and insurance; please add \$3.00 shipping and under 50 lbs. Over 50 lbs., add \$5.00 for orders under IO. Texas residents add 5% sales tax. Allow 2 to 4 weeks for

Name			20
Company Name _			
Address			
City		State	Zip
Phone Number (	)		
Quantity	Item	Unit Price	Subtotal
	· . ·		
Charle ana: Ctr	to Colon Toy /T	avaa raaidanta aabu)	
	53	exas residents only)	
payment enclo		handling charge	
🗌 Visa 🔲 Ma:	sterCard*	Total	
*If Master Card.		Expiration	
numbers above na	ame.	Date:	$\Box\Box$ - $\Box$
HUITIDEIS ADOVE IN	2111C	Date.	

#### CCESS UNLIMITED

T. K3/401 N. Central Expwy./Richardson, Texas 75080 Tel. 1-800/527-3475 214/340-5366 214/690-0207 — Sat. and Evenings Only

```
Listing 6. IF and FOR Demo.
0800
                                           TTL "Listing 6 : IF and FOR Demo"
0800
0800
0800
0800
0800
                                         SPEED/ASM Equates
0800
0800
                              **********
0800
                        10
                        11
                        12
0000
0800
                        14
15
0800
0800
0800
0800
0800
                        16
                        17
                        18
                              * CONSTANTS *
                        20
21
22
0800
0800
0800
0800
0800
                        23
24
25
26
                                The following symbols are constants for the values "FALSE", "TRUE", and Carriage Return (respectively).
0800
0800
0800
                        27
28
29
                                 These symbols should only appear
0800
                                as immediate operands to a 6502 instruction or in the operand field
                        30
31
0800
0800
                                 of a pseudo-opcode like BYT.
                        32
33
34
35
36
37
38
39
0800
0800
0800
                              FALSE
0000
                                           EQU 0
0001
008D
                                           EQU $80
EQU $87
                             TRUE
CR
0087
                        40 41 42 43 44 45
                             BELL
0800
0800
0800
0800
0800
0800
                        46
47
                                 "IF" STATEMENT EQUATES
0800
0800
0800
                        48
49
50
51
52
53
54
55
56
57
58
59
60
61
62
                                The following symbols should only
be used in the ADR pseudo-opcode
following a call to the SPEED/ASM
0800
0800
0800
                             DO NE
00BD
                                           EQU "="
                                          BQU "$"
00A3
00BE
                                           ĐQU "<"
00BC
                             LT
BOBE
                             GE
                                           BQU ">"|"="+256
                                           EQU "<" | "="+256
0800
0800
                        63
64
65
0800
0800
                        66
0800
                        67
0800
                        68
0800
                        69
0800
                             * SPEED/ASM ENTRY POINTS *
0800
                        71
                              ******
0800
                        72 73 74 75 76
0800
0800
0800
                                NOTE: THE EQUATE OF PUTC MOST
0800
                        77
                                BE CHANGED IF YOU RELOCATE
                        78
79
                                SPEED/ASM TO SOME LOCATION
0.900
0800
                                OTHER THAN $7800
0800
                        80
0000
                        81
82
83
84
85
86
87
0800
                             PUTC
GETC
                                           EQU $7800
7800
7803
                                           EQU PUTC+3
7806
7809
                             SAGL
                                           EQU GETC+3
EQU SAGL+3
                                                                        FOR USE BY S/A ONLY- SEE DOC.
780C
                              HOME
                                           EQU SAPC+3
                                                                        HOME AND CLEAR
                              READLN
780P
                        88
89
90
91
92
                                           EQU HOME+3
7812
                             INIT
                                           EQU READEN+3
EQU INITY+3
7815
                             FOR
7818
781B
                              FORO
                                           EQU FOR+3
```

parison holds, "false" if it does not. You can call the IFIO routine with the format:

IFI0 ISR ADR <varl>,<op>,<value>

where varl is a SPEED/ASM integer variable, value is any integer constant, and op is the operator specifying which comparison to perform. The latter may be: EQ—test for equality; NE-test for inequality; LT-test for less than; LE—test for less than or equal to; GT—test for greater than; or CE-test for greater than or equal to. For example, to see if IVAR is less than 4376 use the statement:

IFI0 ADR IVAR.LT.4376

The EQ, NE, GT, GE, LT and LE symbols are defined for you in SPEED/ASM Equates, Listing 7. Refer there for the values corresponding to these symbols.

The IFIO and IFI routines return "true" or "false" in the 6502 accumulator (where true = 1 and false = 0), and set the 6502 z bit in the P register so that the BTR and BFL (branch-iftrue and branch-if-false) instructions can be used immediately after the call to IFIO or IFI. To emulate the Basic IF statement you need only add a branch statement to the IFIO or IFI statement to make it fully functional. Refer to Listing 4 for an example.

This relatively complete SPEED/ ASM program (it still needs the

IF I < >10 THEN J = -I

Listing 5a. Sample Basic IF routine.

```
ISR
         IFI0
        I,NE,10
  ADR
  BFL
         INE<sub>10</sub>
  JSR
         MOVE
  ADR
        I,J
         NEG
  JSR
  ADR
        J
INE10:
```

Listing 5b. SPEED/ASM equivalent using

Listing continued.

781 E

NEXT

TPT

EQU FOR0+3

EOU NEXT43 EQU IFI+3

# COMPUTER SYSTEMS

MAIL ORDER

SOFTWARE

WORD HANDLER	130.00
RENDEZVOUS	29.50
ZORK I, II, III	28.25
DEADLINE	39.00
STARCROSS	39.00
SOFTCARD	250.00
GOLD RUSH	26.00
LISA 2.5	60.00
ULTIMA II	42.00

MASTERCARD & VISA

CALL or SEND for CAT.

(702)727-4274

PO BOX 1207 PAHRUMP,NV 89041

#### CHECK - POINT

-LOAD OR SAVE 64K VISICALC MODELS IN 13 SECONDS-

MAKE BACKUP COPIES OF MEMORY RESIDENT 48K AND 64K SOFTWARE -FREEZE GAMES AT CRITICAL PLAY POINTS-

-DEBUG TROUBLESOME SOFTWARE-

II or IIe

II or He



CHECKPOINT is a sophisticated hardware/software system that captures/restores the memory image and operation of your Apple II or IIe including display and graphic modes. 
CHECKPOINT reates an image of your system on dise with a single push of a button. 
CHECKPOINT is undestenable until called into action. CHECKPOINT disengages after backup is created and Apple operation returnes automatically at point of interruption. 
Reloading is just as easy. No Technical knowledge is required.

#### COMPARE OUR FEATURES -

lo complicated codes or instructions like nibble copiers, Just press one button

No complicated code or instructions like elibble copiers, Just insex one button. 
No complicated for time consuming coversions utilities. 
Extre fact operation, copy/seams or load g86\_coffees in 10 sections, 69K; in 12 is 
Full two data Copyration if factine, load or from one data, expert to the other 
Full function hardwers, 16K card hQT\_respirate. No chips to path. 
Full function hardwers, 16K card hQT\_respirate. No chips to path. 
File Card, if it extraits, in rot situred not one is reset to be removed 
Firedry, easy to use: mean driven and self prompting. 
ALL CHICK-POTH for throwers and file centeral are DGC comparible and copysisis. 
Easy installation, just should not wearn told. 
Easy installation, just should not wearn told. 
No need to lift cover to operate 
Comprehensive, non-technical users meanal 
Comprehensive, non-technical users meanal 
East installation. 
Software found to without any additional hardwers on its.

Software locate without any additional hardwers on its.

-DON'T SETTLE FOR LESS, OURS IS THE BEST-

INTRODUCTORY PRICE: \$134.95

Free shipping with check or money order COO \$5 extra (Conn. residents add 7.5% sales tax)

APPLITEK INC. BOX 5114 BRIDGEPORT, CT 06610 203 - 378 - 0623

ents: 48K or 64K Apple II plus. or IIe, 1 or 2 disc drives with DOS 3.3

CHECKPOINT IS INTENDED FOR LEGITIMATE BACKUP AND SYSTEM USES AND SHOULD NOT BE USED FOR ILLEGAL PURPOSES

### G

#### **IBM® Personal Computer Products**

**Davong** 5 MB Hard Disk System - \$1495.00 12 MB - \$1995.00

IBM PC-2 Drive System

3" DUAL DRIVE SUBSYSTEM

S CALL \$725.00

**Guadram** — Quadboard with Parallel

Port, Serial Port, Clock/Calendar, Expandable to 256K

64K on brd. - \$340.00 192K on brd. - \$439.00 128K on brd. - \$395.00 256K on brd. - \$499.00

#### **Quadram Memory Expansion**

192K Maximum

64K on brd. - \$230.00

128K on brd. - \$290.00

192K on brd. - \$350.00

AST & PERSYST MEMORY EXPANSION PRODUCTS

S CALL

#### **Amdek Monitors**

Mod 300 Phosphor - \$150.00

Composite Color III - \$345.00

IBM RGB Compatible Color II - \$599.00

Color I - \$300.00

#### IBM/TRS 80 Disk Drives/Cabinets

TM 100 Single 40 Track Drive - \$189.00 TM 100-2 Double 40 Track Drive - \$280.00

TEAC 51/4" SLIM SINGLE & DOUBLE DRIVE SUBSYSTEMS

\$ CALL

#### Apple II® Computer Products

SYSCOM APPLE COMPATIBLE SYSTEM Apple Compatible Controller Card...... Apple Compatible Disk Drive w/Cabinet & Cable. . . . . . . . 249.00 w/Controller ...... 315.00

TEAC SLIM LINE 51/4" DRIVE \$265.00 DUAL SLIM LINE \$525.00 Printer/Graphics Interface.....

Davong 5 MB Hard Disk System - \$1495.00 — 12 MB - \$1995.00 

#### Epson/Smith-Corona Printers

MX80 \$425.00 FX80 \$550.00 MX100 \$675.00 TRS 80 / Parallel Printer Cable \$20.00 IBM Parallel Printer Cable \$35.00

STAR MICRONICS GEMINI 10 S CALL

GEMINI 15 & CALL

Smith Corona TP-1 Letter Quality Daisy Wheel, ..... \$575.00

#### MR ELECTRONICS

TRS-80 MOD III Disk Controller Linck Disk Controller, Power-Supply, Mounting Hardware, Cables & Instruction Manuals \$239.00

POWER SUPPLIES AND CABINETS

Dual 8" Stim Line - \$180.00 Dual 514" - \$ 99.00

Single 51/4" - \$ 69.00

3" DUÁL DRIVE SUBSYSTEM FOR IBM ......\$725.00

FREE SHIPPING IN CONTINENTAL U.S.

(213) 993-4804

VISA, MASTERCARD (\$100 Min., Add 2%) Or Certified Check 90 Day Warranty (Parts & Labor) TRS 80 is a Registered Trademark, Tandy Corp.

Prices Subject to Change Without Notice.

DATA - MAIL P.O. Box 818, Reseda, CA 91335 1-800-635-5555

July 1983 Cider 41

```
Listing continued.
                                               FOU TETO+3
           7824
7827
                               95
96
97
98
99
                                    IFS0
                                                EQU IFS+3
           782A
782D
                                    MOVE
                                                    IFS0+3
                                    LOAD
                                               BOU MOVE+3
           7830
                                               EQU LOAD+3
                                    MOVS
           7833
                                    LDSTR
                                               EQU MOVS+3
           7836
                              101
                                    PRINT
                                               FOU LDSTR+3
           7839
                              102
                                    PRISTR
                                               EQU PRINT+3
                                               BQU PRISTR+3
           783F
                              104
                                    ROSTR
                                                EOU PRIINT+3
           7842
7845
7848
                              105
                                                ĐQU
                                                    RDSTR+3
                                     ROINI
                                    ONXGOTO
CASE
                              106
                                               EQU RDINT+3
                              107
                                                EQU ONXGOTO+3
           784B
784E
                                    CASEI
                                                    CASE+3
                              109
                                    TANCET
                                               EOU CASET+3
           7851
                                    NOTINSET BOU INSET+3
                              110
                                                EQU NOTINSET+3
           7854
           7857
                              112
                                    NEX:
                                               EOU ABS+3
           785A
                              113
                                                EOU NEG+3
                                    MUL
           785D
                                    DIV
           7860
                              115
                                    MOD
                                               EQU DIV+3
                              116
           0800
           0800
                              118
           0800
                              119
                                    ; Apple DOS equates:
           0800
03 EA
                              120
                                     INITOOS EQU $3EA
                              121
                                                                        DOS init routine.
           0084
                                                                        Control-D character
           0800
                              123
           0800
                              124
                                    ; Apple Monitor equates
           0800
FF59
                              126
                              127
                                     EXIT
                                                EQU SFF59
           0800
                              129
                              130
           0800
                              131
                              132
           0800
                              133
                                     ;
           0800
                              134
           0800
                              135
           0800
                              136
                                        IF and FOR demonstration pgm.
           0800
                              137
                                        This program creates a text file on the disk (it's named "NUMBERS") and writes out a
           0800
                              138
           0800
           0800
                              140
                                        series of numbers to the disk.
           0800
                              141
           0800
                                        The second half of this pro-
                              143
144
                                        gram reads the data back in
(in various formats) and dis-
           0800
           0800
           0800
                              145
                                        plays the input info on the
                              146
           0800
                              147
           0800
                                    *********
           0800
                              149
           0800
                              150
           0800
                              152
                               153
           0800
                              154
                                      Initialization sections
                              155
           0800
                               156
           0800
                              157
           0800 20 12 78
                              158
                                     SA.PGM.4 JSR INIT
                                                                        :Always do this first!
           0803
           0803
                              160
                                      The following call activates Apple DOS by "reconnecting" the input/output hooks at locations #36..#39 (See
           0803
                              161
           0803
                               162
           0803
0803
                              163
                              164
                                       "Beneath Apple DOS" page 5-5).
           0803
                              165
           0803 20 EA 03
0806
                              166
                                                JSR INTITIOS
                              167
           0806
                              168
           0806
                                       Emulate the BASIC statement:
                              169
           0806
                              170
           0806
                                         PRINT CHR$ (4); "NOMON O, I,C"
                              171
           0806
0806
           0806 20 36 78
0809 80 84 CE
080C CF CD CF
080F CE AO CF
0812 AC C9 AC
                                                JSR PRINT
                              173
                                                BYT CR,CTLD, "NOMON O,I,C",CR,0
           0815 C3 8D
0818
                              175
           0818
                               176
           0818
                              177
           0818
                              178
           0818
           0818
0818
                              180
                              181
                                       File creation section:
           0818
           0818
                              183
           0818
                               184
                                       Open the file "NUMBERS" in the typical
                                       Apple DOS fashion. Note that a
                                                                                        Listing continued.
```

SPEED/ASM equates at the top) exactly duplicates the Basic program. Note that the BTR (branch-if-true) instruction branches if the condition D = 10 is true.

Sometimes you may want to execute an instruction other than a GOTO if an expression is true. For example, both Integer Basic and Applesoft Basic allow IF statements of the form IF <cond> THEN <statement>. This is easily simulated in SPEED/ASM by using the BFL (branch-if-false) instruction to branch around the statement you wish to execute. Listing 5 illustrates SPEED/ASM code of this type and a Basic equivalent.

In addition to setting the 6502 Z flag so that the BTR and BFL instructions can be used after an IFI0 instruction, the IFI0 routine returns "false" or "true" (0 or 1) in the 6502 accumulator register. This feature can be applied to several situations. Consider the Basic statement I = J < = 10. This assignment stores 0 into I if J is not less than or equal to ten; it stores 1 into I if J is less than or equal to ten. This action can easily be accomplished using the SPEED/ASM statements that follow:

```
JSR IFI0
ADR J,LE,10
STA I
LDA /0
STA I+1
```

Don't forget that the high order byte of I must be set to 0. The LDA /0 and STA I+1 statements take care of this problem.

You use the IFI routine to compare two integer *variables*. IFI's syntax is almost identical to that of IFI0. The only difference is that you specify a second SPEED/ASM variable instead of a numeric constant. The format for the IFI routine is:

```
JSR IFI
ADR <varl>,<op>,<var2>
```

#### **Interfacing to Apple DOS**

While I could go on discussing how the FOR and IF subroutines work, the best way to explain their use is through some concrete examples. Listing 6 uses FOR and IF to demonstrate how to create and access text files under Apple DOS.

As in Basic, in order to interface to Apple DOS you must print a control-D followed by a DOS command. Normally, Apple DOS only allows text files to be accessed from a running Basic program. Since SPEED/ASM is definitely not Basic, we must trick DOS into thinking that a Basic program is running. This is easily accomplished by storing the value \$80 into locations \$75 and \$D9 in the Apple's 0 page memory space. This feat is accomplished using the 6502 code:

LDA #\$80 STA \$75 STA \$D9

Storing \$80 into location \$D9 tells DOS that an Integer Basic program is running; storing \$80 into location \$75 informs DOS that an Applesoft program is running. Whenever DOS receives a command to manipulate a text file it looks to see which Basic is currently active and then checks the appropriate 0 page location to determine whether or not the Basic is running. If location \$75 contains \$FF and Applesoft is active or if location \$D9 is positive (less than \$80) and Integer Basic is active, then a NOT DIRECT COMMAND error is issued and everything stops. Since many SPEED/ASM programs will be running under the control of Apple DOS, the SPEED/ ASM INIT routine automatically stores \$80 into locations \$D9 and \$75 for you. While this is ideal for Apple DOS users, if attempting to run your SPEED/ASM program under a different operating system (like ANIX, OS/A, or APEX) you should be aware of the fact that SPEED/ASM manipulates these two locations on power-up.

This month's demonstration program is quite simple. It writes out a sequence of numbers to a random access file and then reads them back, displaying them on the screen. Next month I will begin discussing string variables and expand this sample program into a mini database/mailing list program.

```
Listing continued.
        0818
                                        carriage return is printed first
in order to insure that the DOS
                               188
189
        0818
                                         command is recognized.
        0818
                               190
        0818
                               191
        0818 20 36 78
081B 8D 84 CF
081E DO C5 CE
                              192
                                                   JSR PRINT
                                                   BYT CR,CTLD, "OPEN NUMBERS, S6,D1,L8",CR,O
        0821 AO CE D5
        0827 D2 D3 AC
        082A D3 B6 AC
        082D C4 B1 AC
0830 CC B8 8D
0833 00
        0834
                               194
195
        0834 20 18 78
0837 63 0D 01
                                                   JESR FORO
                               196
                                                   ADR 1,1,10
        083A 00 0A 00
083D
                               197
        083D
                               199
                                         Emulate the BASIC statement:
        083D
                               200
        083D
                                           PRINT CHR$(4); "WRITE NUMBERS, R"; I; ", BO"
        083D
                               202
                               203
        083D 20 36 78
                                                   JSR PRINT
        0840 84 D7 D2
0843 C9 D4 C5
0846 A0 CE D5
0849 CD C2 C5
0846 D2 D3 AC
                                                   BYT CTLD, WRITE NUMBERS, R*, 0
        084F D2 00
        0851 20 3C 78
                                                   JSR PRITINT
                                                   ADR I
        0856 20 36 78
0859 AC C2 B0
                               208
                                                        ",B0",CR,0
        085C 8D 00
        085E
085E
                               209
                               210
        085E
                                         Now output the value I to the textfile.
        085E
                               212
213
        085E
                                        This code emulates the BASIC statement:
        085E
                               215
                                             PRINT I
        085E
                               216
        085E 20 3C 78
0861 63 0D
                              218
219
                                                   JSR PRITINT
                                                   ADR I
                                                                                Output a CR to finish
        0865 20 00 78
                               221
                                                                                off the line
        0868
                               222
        0868
                               223
        ORES
                               224
                                          Repeat for 10 numbers
        0868
        0868 20 1B 78
                               226
                                                   JSR NEXT
                               227
        086B
        086B
086B
                               228
                               229
                                         At this point a random access file has been created with 100 records.
        086B
086B
                               231
232
                                         Each record contains the record
                                        number of that particular record.
To insure the integrity of the
file, it must be closed. The fol
SPEED/ASM code emulates the BASIC
                               234
235
                                                                             The following
        086B
        086B
        086B
                               237
                               238
        086B
                                            PRINT CHR$ (4); "CLOSE NUMBERS"
        086B
                               239
        086B 20 36 78
086E 84 C3 CC
0871 CF D3 C5
0874 A0 CE D5
0877 CD C2 C5
                                                   JSR PRINT
                                                   BYT CILD, "CLOSE NUMBERS", CR, 0
        087A D2 D3 8D
087D 00
         087E
                                      **** End of file creation section.
         087E
         087E
        087E
                               246
                               247
        087E
                               248
249
        087E
                               250
         087E
                               251
252
         087E
                                        The following section re-opens
         087E
                                         the text file just created and
         087E
                               254
255
                                         prints the records onto the screen
This verifies proper operation
of the file creation process.
         087E
        087E
                               256
257
258
         087E
        087E
        087E 20 36 78
0881 8D D6 E5
                               260
                                                   JSR PRINT
                                                   BYT CR, "Verifying Records", CR, CR, 0
                                                                                                        Listing continued.
```

```
Listing continued.
    0887 F9 E9 EE
                                                                                                                 0912
                                                                                                                                 306
                                                                                                                                      3
    088A E7 A0 D2
                                                                                                                 0912
                                                                                                                                 307
    0880 E5 E3 EF
                                                                                                                 0912 20 36 78
                                                                                                                                 308
                                                                                                                                               JSR PRINT
     0890 P2 E4 F3
                                                                                                                 0915 8D D2 E5
                                                                                                                                 309
                                                                                                                                               EYT CR, "Reading records in reverse order", CR, CR, 0
    0893 8D 8D 00
                                                                                                                 0918 El E4 E9
                    262 ;
     0896
                                                                                                                 091B EE E7 A0
     0896
                    263 ;
                                                                                                                 091E F2 E5 E3
                                                                                                                 0921 EF F2 E4
    0896 20 36 78
                    264
                                  JSR PRINT
    0899 8D 84 CF
                    265
                                  BYT CR,CTLD, "OPEN NUMBERS, L8", CR, 0
                                                                                                                 0924 F3 A0 E9
                                                                                                                 0927 EE AO F2
     089C DO C5 CE
     089F A0 CE D5
                                                                                                                 092A E5 F6 E5
                                                                                                                 092D F2 F3 E5
     08A2 CD C2 C5
                                                                                                                 0930 AO EF F2
     08A5 D2 D3 AC
     08A8 CC B8 8D
                                                                                                                 0933 E4 E5 F2
    08AB 00
                                                                                                                 0936 8D 8D 00
                    266 ;
                                                                                                                 0939
                                                                                                                                 310
     08AC
                                                                                                                 0939 4C 42 09
                                                                                                                                 311
     08AC 20 18 78
                    267
                                  JSR FORO
                                                                                                                                               JMP DOFOR
                                                                                                                                                                   :Hide the following constants
    08AF 63 0D 01
                                                                                                                 093C
                                                                                                                                 312
                    268
                                  ADR 1,1,10
     08B2 00 0A 00
                                                                                                                 093C FF FF
                                                                                                                                 313
                                                                                                                                     CMI
                                                                                                                                               ADR I-1
                                                                                                                                 314
                                                                                                                 093E 01 00
                                                                                                                                     CI
     08B5
                    269
                                                                                                                                               ADR 1
                                                                                                                 0940 OA 00
                                                                                                                                 315
                                                                                                                                     C10
     08B5 20 36 78
                    270
                                  JSR PRINT
                                                                                                                                               ADR 10
    08B8 84 D2 C5
                                  BYT CTLD, "READ NUMBERS, R", 0
                                                                                                                 0942
                                                                                                                                 316
                    271
                                                                                                                                      3
                                                                                                                 0942
                                                                                                                                 317
     08BB C1 C4 A0
                                                                                                                 0942 20 15 78
                                                                                                                                318 DOFOR
    08BE CE D5 CD
                                                                                                                                               JSR FOR
                                                                                                                 0945 63 00 40
                                                                                                                                319
     08C1 C2 C5 D2
                                                                                                                                               ADR I,Cl0,Cl,CM1
                                                                                                                                                                   ;Stepsize of -1
     08C4 D3 AC D2
                                                                                                                 0948 09 3E 09
     08C7 00
                                                                                                                 094B 3C 09
                                                                                                                 094D
    08C8 20 3C 78
                    272
                                  JSR PRITINT
                                                                                                                                 320
                                                                                                                                     3
    08CB 63 0D
                                                                                                                 094D 20 36 78
                                                                                                                                321
                    273
                                  ADR I
                                                                                                                                               JSR PRINT
     0800 20 36 78
                    274
                                  JSR PRINT
                                                                                                                 0950 84 D2 C5
                                                                                                                                 322
                                                                                                                                               BYT CILD, "READ NUMBERS, R", 0
                                                                                                                 0953 C1 C4 A0
     08D0 AC C2 B0
                    275
                                  BYT ",BO",CR,0
     0803 80 00
                                                                                                                 0956 CE D5 CD
     08D5
                     276 ;
                                                                                                                 0959 C2 C5 D2
                                                                                                                 095C D3 AC D2
                                  JSR READLN
     08D5 20 OF 78
                    277
                                                       :Force a new line to be read.
    08D8 20 42 78
                    278
                                  JSR RDINT
                                                                                                                 095F 00
                                                                                                                 0960 20 3C 78
                                                                                                                                323
     08DB 65 0D
                     279
                                  ADR J
                                                                                                                                               JSR PRIINT
                    280
                                                                                                                 0963 63 0D
                                                                                                                                 324
                                                                                                                                               ADR I
     0800
    0800
                    281
                         ; Print the record's value.
                                                                                                                 0965 20 36 78
                                                                                                                                325
                                                                                                                                               JSR PRINT
                    282
                                                                                                                 0968 AC C2 B0
                                                                                                                                326
                                                                                                                                               BYT ",BO",CR,0
     0800
     08DD 20 36 78
                    283
                                  JSR PRINT
                                                                                                                 096B 8D 00
     08E0 D2 E5 E3
                    284
                                  BYT "Record number ",0
                                                                                                                 0960
                                                                                                                                 327 ;
                                                                                                                 096D 20 OF 78
                                                                                                                                328
     08E3 EF F2 E4
                                                                                                                                               JSR READIN
                                                                                                                                                                   :Fetch a new line
     08E6 A0 EE F5
                                                                                                                 0970 20 42 78
                                                                                                                                329
                                                                                                                                               JSR RDINT
    08E9 ED E2 E5
                                                                                                                 0973 65 0D
                                                                                                                                 330
                                                                                                                                               ADR J
     08EC F2 A0 00
                                                                                                                 0975
                                                                                                                                 331
                                                                                                                                     3
     08EF 20 3C 78
                                  JSR PRTINT
                                                                                                                 0975 20 36 78
                                                                                                                                332
                                                                                                                                               JSR PRINT
     08F2 63 OD
                     286
                                  ADR I
                                                                                                                 0978 D2 E5 E3
                                                                                                                                333
                                                                                                                                               BYT "Record number ",0
    08F4 20 36 78
                    287
                                  JSR PRINT
                                                                                                                 097B EF F2 E4
    08F7 AO E3 EF
                    288
                                  BYT " contained "",0
                                                                                                                 097E AO EE F5
    OSFA EE F4 EL
                                                                                                                 0981 ED E2 E5
     08FD E9 EE E5
                                                                                                                 0984 F2 A0 00
     0900 E4 A0 A7
                                                                                                                 0987 20 3C 78
                                                                                                                                               JSR PRIINT
     0903 00
                                                                                                                                 335
                                                                                                                                               ADR I
                                                                                                                 098A 63 CD
     0904 20 3C 78
                                  JSR PRIINT
                                                                                                                 098C 20 36 78
                    289
                                                                                                                                336
                                                                                                                                               JSR PRINT
    0907 65 OD
                     290
                                  ADR J
                                                                                                                 098F AO E3 EF
                                                                                                                                337
                                                                                                                                               BYT contained '",0
    0909 20 36 78
                    291
                                  JSR PRINT
                                                                                                                 0992 EE F4 E1
                                  BYT "I",CR,0
    090C A7 8D 00
                    292
                                                                                                                 0995 E9 EE E5
    090F
                    293
                                                                                                                 0998 E4 A0 A7
     090F
                     294
                           Move on to the next record.
                                                                                                                 099B 00
    090F
                    295
                                                                                                                 099C 20 3C 78
                                                                                                                                338
                                                                                                                                               JSR PRITINT
    090F 20 1B 78
                    296
                                  JSR NEXT
                                                                                                                 099F 65 OD
                                                                                                                                 339
                                                                                                                                               ADR J
    0912
                    297
                                                                                                                 09A1 20 36 78
                                                                                                                                340
                                                                                                                                               JSR PRINT
    0912
                    298
                                                                                                                 09A4 A7 8D 00
                                                                                                                                341
                                                                                                                                               BYT "'",CR,0
    0912
                    299
                           ** End of record verification.
                                                                                                                 09A7
                                                                                                                                 342
    0912
                    300
                                                                                                                 09A7 20 1B 78
                                                                                                                                343
                                                                                                                                               JSR NEXT
    0912
                    301
                                                                                                                 09AA
                                                                                                                                 344
    0912
                    302
                         ******
                                                                                                                 09AA
                                                                                                                                 345
                                                                                                                                      ********
    0912
                    303
                                                                                                                 09AA
                                                                                                                                 346
                    304
    0912
                         ; Now print the file out backwards
                                                                                                                 09AA
                                                                                                                                347
    0912
                    305
                                                                                                                 09AA
                                                                                                                                348
                                                                                                                                                                                          Listing continued.
```

Listing continued.							,
09AA			t the bounds for output	OA4C E1 EC F5		8	
09AA 09AA	350 351	; from t	the keyboard.	0A4F E5 BA 00	205	20	
09AA 20 36 78 09AD 8D 84 8D	352 353		JSR PRINT This turns off the DOS	0A52 0A52 20 0F 78	385 386	3	JSR READLN
09AD 8D 84 8D 09B0 00	353		BYT CR,CTLD,CR,0 ;READ mode.	0A55 20 42 78	387		JSR ROINT
09Bl	354	1		0A58 69 0D 0A5A 70 DB	388 389		ADR ENDVAL BVS REREADL ; In case of error
09B1 20 36 78 09B4 C9 EE F0	355 356	REREADU	JSR PRINT BYT "Input a lower bounds:",0 ;Get first record #	0A5C	390	1	35000000 2000000000000000000000000000000
09B7 F5 F4 A0				0A5C 0A5C			to make sure that ENDVAL is e range 110.
09BA EL AO EC 09BD EF F7 ES				0A5C	393	;	
09C0 F2 A0 E2				0A5C 20 21 78 0A5F 69 0D BE	394 395		JSR IFIO ADR ENDVAL,GT,0
09C3 EF F5 EE 09C6 E4 F3 BA			•	0A62 00 00 00			
0909 00	H-10000000			0A65 D0 30 0A67	396 397		BIER ENDORO
09CA 09CA 20 0F 78	357 358	;	JSR READLN	0A67 20 36 78	398	;	JSR PRINT
09CD 20 42 78	359		JSR ROINT	0A6A 8D 87 C5	399		BYT CR,BELL, "Ending value must be greater than zero", CR,0
0900 67 00 0902 70 00	360 361		ADR FIRST BVS REREADO	0A6D EE E4 E9 0A70 EE E7 A0			
0904	362	; FIRST	must be greater than zero	OA73 P6 E1 EC			F
0904	363	; and le	ess than or equal to 10.	0A76 F5 E5 A0 0A79 ED F5 F3			
09D4 09D4 20 21 78	364 365	;	JSR IFIO	0A7C F4 A0 E2			
0907 67 0D BE	366		ADR FIRST,GT,0	0A7F E5 A0 E7 0A82 F2 E5 E1			
09DA 00 00 00 09DD D0 29	367		HIR FIRSTOKO	0A85 F4 E5 F2			
09DF	368	;		0A88 A0 F4 E8			,
09DF 20 36 78 09E2 8D 87 D6	369 370		JSR PRINT	OASB EL EE AO OASE PA ES F2			
0925 EL EC PS	3/0		BYT CR,BELL, "Value must be greater than zero", CR, 0	0A91 EF 8D 00			
09E8 E5 A0 ED				0A94 4C 37 0A 0A97	400 401		JMP REREAD1
09EB P5 F3 F4 09EE A0 E2 E5				0A97 20 21 78		; ENDORO	JSR IFIO
09F1 AC E7 F2				0A9A 69 0D BC	403		ADR ENDVAL, LE, 10
09P4 ES EL P4 09P7 ES P2 A0			·	OASD ED OA OO OAAO DO 2A	404		BITR ENDOKL
09FA F4 E8 E1				0AA2	405	3	3
09PD BE AO PA 0AOO ES P2 EF				0AA2 20 36 78 0AA5 8D 87 CS	406		JSR PRINT BYT CR,BELL, "Ending value must be less than 11",0
0A03 8D 00				OAAS EE E4 E9			22. 44
0A05 4C B1 09 0A08	371 372		JAP REREADO	OAAB EE E7 AO OAAE P6 EL EC			
0A08 20 21 78		PIRSTORO	JSR IFIO	OABL F5 E5 AO			t .
OAOB 67 OD BC	374		ADR FIRST, LE, 10	0AB4 ED F5 F3			
0A0E BD 0A 00 0All D0 24	375		BUR FIRSTOKI	OAB7 P4 A0 E2 OABA E5 A0 EC			
0A13	376	7		OABID ES F3 F3			
0Al3 20 36 78 0Al6 8D 87 D6	377 378		JSR PRINT  BYT CR, BELL, "Value must be less than 11", CR, 0	OACO AO F4 E8 OAC3 EL EE AO			
OA19 EL EC PS	0			0AC6 Bl Bl 00	40.5		
OAIC ES AO ED OAIF FS F3 P4				OACS 4C 37 OA OACC	408 409	,	JMP REREAD1
0A22 A0 E2 E5				0ACC	410	j	
0A25 A0 EC ES 0A28 F3 F3 A0				OACC OACC	411	) Now go	et a stepsize value from the user.
0A2B P4 E8 E1			4	0ACC	413	ENDOR1:	
0A2E EE A0 B1 0A31 B1 8D 00				0ACC 20 36 78 0ACF 80 C5 EE	414 415	REREAD2	JSR PRINT BYT CR, "Enter a stepsize value:",0
0A31 R1 8D 00	379		JMP REREADO	OAD2 F4 E5 F2	413		DIT AN THERE & DESPONDE AUTHOR IA
0A37	380	7	2000	OADS AO EL AO			
0A37 0A37	361 382	; FIRSTOR1	:	0AD8 F3 F4 E5 0ADB F0 F3 E9			
0A37 20 36 78	383		JSR PRINT	OADE PA ES AO			
0A3A 8D C5 EE 0A3D P4 E5 P2	384		BYT CR, "Enter the final value:",0	OAE1 P6 E1 EC OAE4 P5 E5 BA			7
0A40 A0 F4 E8				0AE7 00			e
0A43 E5 A0 E6 0A46 E9 EE E1			a e	0AE8 0AE8 20 OF 78	416 417	1	JSR READIN
OA49 BC AO P6				0AEB 20 42 78	418		JSR ROINT Listing continued.



# YA GOTTA

The most exciting things to happen to the Apple since Eve... MOCKINGBOARD™ the peripheral card that brings sound effects and synthesized speech to your Apple and MOCKINGBOARD™ SOUND AND SPEECH ENHANCED PROGRAMS by your favorite software companies.

Here's a sampling of some of the great programs you can HEAR with MOCKINGBOARD™.\*

ZAXXON	RENDEZVOUS	SPACE ARK	COVETED MIRROR
Datasoft	Edu-Ware	Datamost	Penguin Software
ULTIMA I	DESECRATION	MICROBE	ASTEROID BELT
California Pacific	Mind Games	Synergistic Software	Superior Software
SPELLING BEE	NIGHT STRIKE	HUMAN FLY	MATING ZONE
Edu-Ware	Sierra On-Line	Datamost	Datamost
PIE MAN	ROUND-ABOUT	THUNDERBOMBS	EXODUS, ULTIMA III
Penguin Software	Datamost	Penguin Software	Origin Systems
TACTICAL ARMOR CO	MMAND MAZE CRA	AZE CONSTRUCTION SE	ET BROADSIDE

DTI Data-Trek

Avalon Hill Software

to be announced

46 Circle 222 on Reader Service card

<sup>\*</sup>This partial list was compiled in April to meet publishing deadlines. Many more programs supporting MOCKINGBOARD may be available at press time.

It took tremendous cooperation to make this dream come true but, when great companies support a great product, you enjoy great programs. Here are some of the great companies supporting MOCKINGBOARD™:

BRODERBUND • SIERRA ON-LINE • EDU-WARE • AMI • PENGUIN • DATAMOST • MIND GAMES • AVANT-GARDE • H.A.L. LABS • SIR-TECH • DATASOFT • GYST • SUPERIOR • AVALON HILL • SAMS SOFTWARE • SYNERGISTIC • GEBELLI • BUDGECO • CALIFORNIA PACIFIC • MICRO LAB • LIGHTNING • HAYDEN • NEXA • MORNINGSIDE • DESIGNWARE • AMERICAN EDUCATIONAL • EARTHWARE WINNER'S CIRCLE
 EASI
 FUNTASTIC BANDINELLI • LEGEND • VAGABONDO • ORIGIN SYSTEMS • SILICON VALLEY SYSTEMS • ARTSCI • OH NO SOFTWARE • and more!

#### And it's just the beginning. See? YA GOTTA HAVE ONE!

Inspect and experience MOCKINGBOARD™ at fine computer stores everywhere. Or, if presently unavailable in your area, you can still hear what's going on risk free. Call 1-800-341-8001 and order MOCKINGBOARD™ Sound/Speech I for only \$179.00. If you are not 100% satisfied, return MOCKINGBOARD™ within 30 days for a no questions asked refund.\*\* By telephone: Amex/Mastercard/Visa. By mail: major credit card (with expiration date), money order or personal check. Please add \$3.50 for shipping and handling.



Sweet Micro Systems, 150 Chestnut Street, Providence, Rhode Island 02903 401-273-5333 MOCKINGBOARD™ is Apple II, Apple II-Plus and Apple IIe compatible.

Apple is a registered trademark of Apple Computer Company. \*\*Refund policy applies to sales made by Sweet Micro Systems and does not obligate individual retailers.

July 1983 Cider 47 Circle 222 on Reader Service card

```
Listing continued.
     OAEE 6B OD
                      419
                                    ADR STEPSIZE
                                                                                                                 OBSE BD OA OO
     0AFO 70 DA
                      420
                                    BVS REREAD2
                                                                                                                 0B71 2D 6D 0D
                                                                                                                                 466
                                                                                                                                                AND BOOLEAN
                      421
     0AF2
                                                                                                                 0B74 PO 03
                                                                                                                                                BFL BADSS
                                                                                                                                 467
                      422
     0AF2
                           ; The stepsize must be checked to
                                                                                                                 0B76 4C 1E 0C
                                                                                                                                               JMP GOODSS
                                                                                                                                 468
     0AF2
                      423
                           ; make sure that it matches the
                                                                                                                 0B79
                                                                                                                                 469
     OAF2
                      424
                           ; following conditions:
                                                                                                                 0B79
                                                                                                                                 470
     0AF2
                      425
                                                                                                                 OB79 20 36 78
                                                                                                                                 471 BADSS
                                                                                                                                               JSR PRINT
     0AF2
                      426
                             It must be in the range 1..10
                                                                                                                                                BYT CR, BELL, "STEPSIZE must be in the range 1..10", CR, 0
                                                                                                                 OB7C 8D 87 D3
                                                                                                                                 472
     0AF2
                      427
                                 or -1..-10.
                                                                                                                 0B7F D4 C5 D0
     OAP2
                      428
                                                                                                                 0B82 D3 C9 DA
     OAF2
                      429
                             If ENDVAL is greater than FIRST,
                                                                                                                 0B85 C5 A0 ED
     0AF2
                      430
                              STEPSIZE must be positive.
                                                                                                                 OB88 F5 F3 F4
     0AF2
                      431
                                                                                                                 0B8B A0 E2 E5
     OAF2
                      432
                              If ENDVAL is less than FIRST,
                                                                                                                 OBSE AD ES EE
     0AF2
                      433
                              STEPSIZE must be negative.
                                                                                                                 0B91 A0 F4 E8
     0AF2
                      434
                                                                                                                 0B94 E5 A0 F2
     OAF2
                      435
                                                                                                                 0B97 EL EE E7
     OAF2 20 21 78
                      436
                                    JSR IFIO
                                                                                                                 OB9A ES AO BL
     OAFS 6B OD BD
                      437
                                    ADR STEPSIZE, EQ, 0
                                                                                                                 OBOD AE AE BL
     OAF8 00 00 00
                                                                                                                 OBAO BO BD 00
     OAFB FO 26
                      438
                                    BFL SSOKO
                                                                                                                 OBAS 4C CC OA
                                                                                                                                 473
                                                                                                                                                JMP REREADS
     OAFD
                      439
                                                                                                                 OBA6
                                                                                                                                 474
     OAFD 20 36 78
                      440
                                    JSR PRINT
                                                                                                                 0BA6
                                                                                                                                 475
     0B00 8D 87 D3
                      441
                                    BYT CR, BELL, "Stepsize must not equal zero", CR.0
                                                                                                                 OBA6
                                                                                                                                 476
     0B03 F4 E5 F0
                                                                                                                 OBA6
                                                                                                                                 477
                                                                                                                                      ; STEPSIZE < 0, make sure that ENDVAL <= FIRST.
     0B06 F3 E9 FA
                                                                                                                 OBA6
                                                                                                                                 478
     0B09 ES AO ED
                                                                                                                 OBA6 20 1E 78
                                                                                                                                 479
                                                                                                                                      SSISNEG
                                                                                                                                               JSR IFI
     0B0C F5 F3 F4
                                                                                                                 0BA9 69 0D BC
                                                                                                                                 480
                                                                                                                                                ADR ENDVAL, LE, FIRST
     OBOF AO EE EF
                                                                                                                 OBAC BD 67 00
     OB12 F4 A0 E5
                                                                                                                 OBAF DO 24
                                                                                                                                 481
                                                                                                                                                BIR CHKNEGSS
     OB15 F1 F5 E1
                                                                                                                                 482
                                                                                                                 OBB1
     OB18 EC AO FA
                                                                                                                 OBBL 20 36 78
                                                                                                                                 483
                                                                                                                                                JSR PRINT
     OBIB ES F2 EF
                                                                                                                 0BB4 8D 87 D3
                                                                                                                                                BYT CR, BELL, "STEPSIZE must be positive.", CR, 0
     OBLE 8D 00
                                                                                                                 0BB7 D4 C5 D0
     0B20 4C CC 0A
                      442
                                    JMP REREAD2
                                                                                                                 OBBA D3 C9 DA
                      443
     0B23
                          ;
                                                                                                                 OBBID C5 AO ED
     0B23
                      444
                                                                                                                 OBCO F5 F3 F4
     0B23 20 21 78
                      445
                          S90K0
                                    JSR IFIO
                                                                                                                 OBC3 AO E2 E5
     0B26 6B 0D BE
                      446
                                    ADR STEPSIZE, GT, 0
                                                                                                                 OBC6 AO FO EF
     0B29 00 00 00
                                                                                                                 0BC9 F3 E9 F4
     0B2C F0 78
                                    BFL SSISNEG
                                                                                                                 OBOC E9 P6 E5
     OB2E
                      448
                                                                                                                 OBCF AE 8D 00
     OB2E
                      449
                          ; STEPSIZE > 0, make sure that ENDVAL >= FIRST.
                                                                                                                 OBD2 4C CC OA
                                                                                                                                                JMP REREAD2
                                                                                                                                 485
     OB2E
                      450
                                                                                                                 OBD5
                                                                                                                                 486
     OB2E 20 1E 78
                      451
                                    JSR IFI
                                                                                                                 0BD5
                                                                                                                                 487
     0B31 69 0D BE
                      452
                                    ADR ENDVAL, GE, FIRST
                                                                                                                 0BD5
                                                                                                                                 488
                                                                                                                                        Make sure that STEPSIZE is in the range -10..-1.
     0B34 BD 67 0D
                                                                                                                 OPD5
                                                                                                                                 489
     0B37 D0 23
                      453
                                    BUR CHKPOSSS
                                                                                                                 OBD5 20 21 78
                                                                                                                                 490
                                                                                                                                      CHKNEGSS JSR IFIO
     0B39
                      454
                                                                                                                 OBD8 6B OD BE
                                                                                                                                 491
                                                                                                                                                ADR STEPSIZE, GE, 1-10
     0B39 20 36 78
                      455
                                    JSR PRINT
                                                                                                                 OBOB BD P6 FF
     OB3C 8D 87 D3
                                    BYT CR, BELL, "STEPSIZE must be negative", CR, 0
                                                                                                                 OBOE 80 60 0D
                                                                                                                                 492
                                                                                                                                                STA BOOLEAN
                                                                                                                                                                    ;Save for compound test
     0B3F D4 C5 D0
                                                                                                                 OBEL 20 21 78
                                                                                                                                 493
                                                                                                                                                JSR IFIO
     0B42 D3 C9 DA
                                                                                                                 OBE4 6B OD BC
                                                                                                                                                ADR STEPSIZE, LE, !-1
                                                                                                                                 494
     0B45 C5 A0 ED
                                                                                                                 OBE7 BD FF FF
     0B48 F5 F3 F4
                                                                                                                 OBEA 2D 6D 0D
                                                                                                                                 495
                                                                                                                                                AND BOOLEAN
     0B4B A0 E2 E5
                                                                                                                 OBED DO 2F
                                                                                                                                 496
                                                                                                                                                BITR GOODSS
     OB4E AO EE E5
                                                                                                                 OBEF
                                                                                                                                 497
     OB51 E7 E1 P4
                                                                                                                 OBEF 20 36 78
                                                                                                                                 498
                                                                                                                                                JSR PRINT
     0B54 E9 F6 E5
                                                                                                                 OBF2 8D 87 D3
                                                                                                                                                BYT CR, BELL, "STEPSIZE must be in the range -1..-10", CR, 0
     0B57 8D 00
                                                                                                                 OBF5 D4 C5 D0
     OB59 4C CC OA
                     457
                                    JMP REREAD2
                                                                                                                 OBF8 D3 C9 DA
     0B5C
                      458
                                                                                                                 OBFB C5 AO ED
     0B5C
                      459
                          ; Make sure that STEPSIZE is in the range 1..10.
                                                                                                                 OBFE P5 F3 F4
     OB5C
                      460
                                                                                                                 OCO1 AO E2 E5
     0B5C 20 21 78
                     461
                          CHRPOSSS JSR IFIO
                                                                                                                 OCO4 AO E9 EE
     OBSF 6B OD BE
                      462
                                    ADR STEPSIZE, GE, 1
                                                                                                                 OC07 AO F4 E8
     0B62 BD 01 00
                                                                                                                 OCOA ES AO F2
     0B65 8D 6D 0D
                      463
                                    STA BOOLEAN
                                                        ,Save for compound test.
                                                                                                                 OCOD EL EE E7
                     464
     OB68 20 21 78
                                    JSR IFIO
                                                                                                                 OC10 E5 A0 AD
     OB6B 6B OD BC
                     465
                                    ADR STEPSIZE, LE, 10
                                                                                                                 OC13 BL AE AE
                                                                                                                                                                                                Listing continued.
```

```
Listing continued.
OC16 AD B1 B0
                                                                         OCAD
                                                                                                                                                      0D41 D4 E8 E1
OC19 8D 00
                                                                                         543
OCLB 4C CC OA
                              JRIP REREAD2
                                                                         OCAD 20 21 78
                                                                                         544
                                                                                                        JSR IFIO
                                                                                                                                                      0D44 F4 A7 F3
                                                                                                                                                      0047 AO E1 EC
OC1E
                501
                                                                         0CB0 63 0D BD
                                                                                         545
                                                                                                       ADR I,EQ,2
                                                                                                                                                      OD4A EC AO E6
                                                                         OCB3 00 02 00
OC1E
                502
                                                                                                                                                      ODAD EF EC EB
                                                                         0CB6 F0 1F
                                                                                                        BFL >2
OC1E
                503
                     ; If STEPSIZE contains an appropriate value
                                                                                          546
                                                                                                                                                      0D50 F3 AL 8D
                                                                                          547
OCLE
                504
                     ; print the records as requested.
                                                                         OCER
                505
                                                                                                                                                      OD53 00
OC1E
                                                                         OCB8 20 36 78
                                                                                         548
                                                                                                        JSR PRINT
                                                                                                                                                      0D54
OCLE
                                                                         OCBB D4 E8 E5
                                                                                         549
                                                                                                       BYT "The 2nd record contains ".0
                                                                                                                                                                      587
                506
                                                                         OCBE AO B2 EE
                                                                                                                                                      0054
                                                                                                                                                                      588
OCLE A9 8D
                507
                     COODSS
                             LDA ICR
                                                                                                                                                                      589
                                                                                                                                                      0D54
OC20 20 00 78
                508
                              JER PUTC
                                                   Init for DOS.
                                                                         OCC1 E4 A0 F2
                                                                                                                                                      0054
                                                                                                                                                                           : Close all open files.
                                                                         OCCA ES ES EF
                                                                                                                                                                      590
0C23
                509
OC23 20 15 78
                                                                                                                                                      0D54
                                                                                                                                                                      591
                                                                         OCC7 F2 E4 A0
                510
                              JSR FOR
OC26 63 0D 67
                                                                         OCCA E3 EF EE
                                                                                                                                                      0D54 20 36 78
                                                                                                                                                                      592
                                                                                                                                                                                     JSR PRINT
                              ADR I, FIRST, ENDVAL, STEPSIZE
OC29 OD 69 OD
                                                                         000D F4 EL E9
                                                                                                                                                      0D57 8D 84 C3
                                                                                                                                                                      593
                                                                                                                                                                                     BYT CR,CILD, "CLOSE", CR,0
0C2C 6B 0D
                                                                                                                                                      ODSA OC OF D3
                                                                         OCDO EE F3 AO
                                                                                                                                                      0050 C5 8D 00
                                                                         OCD3 00
OC2E
                512
                                                                         0CD4 4C 25 0D
                                                                                                        JMP PRIREC
                                                                                                                                                      0060
                                                                                                                                                                      594
                                                                                         550
OC2E
                513
                     ; Read the specified record
OC2E
                514
                                                                         0CD7
                                                                                          551
                                                                                                                                                      0D60
                                                                                                                                                                      595
                    3
                                                                                              2
                                                                         OCD7 20 21 78
                                                                                         552
                                                                                                        JSR IFIO
                                                                                                                                                      0D60 4C 59 FF
                                                                                                                                                                      596
                                                                                                                                                                                     JMP EXIT
OC2E 20 36 78
                515
                                                                                         553
0C31 '84 D2 C5
                516
                              BYT CILD, "READ NUMBERS, R", 0
                                                                         OCDA 63 OD BD
                                                                                                        ADR I,EQ,3
                                                                                                                                                      0D63
                                                                                                                                                                      597
0C34 C1 C4 A0
                                                                         OCDID 00 03 00
                                                                                                                                                      0D63
                                                                                                                                                                      598
                                                                                                                                                      0D63
                                                                                                                                                                      599
                                                                                                                                                                           ; Variable declarations
0C37 CE D5 CD
                                                                         OCEO, FO 1F
                                                                                         554
                                                                                                        BFL >3
                                                                         OCE2
                                                                                          555
                                                                                                                                                      OD63
                                                                                                                                                                      600
0C3A C2 C5 D2
                                                                         OCE2 20-36 78
                                                                                         556
                                                                                                                                                      0063
                                                                                                                                                                      601
                                                                                                       JSR PRINT
0C3D D3 AC D2
                                                                         OCES D4 E8 E5
                                                                                         557
                                                                                                       BYT "The 3rd record contains ",0
                                                                                                                                                      OD63 00 00
                                                                                                                                                                      602
                                                                                                                                                                                     ADR 0
OC40 00
OC41 20 3C 78
                517
                                                                         OCE8 AO E3 F2
                                                                                                                                                      0065 00 00
                                                                                                                                                                      603
                                                                                                                                                                                     ADR 0
                              JSR PRIINT
                                                                         OCEB E4 A0 F2
                                                                                                                                                                      604
                                                                                                                                                                           FIRST
                                                                                                                                                                                    ADR 0
OC44 63 0D
                518
                              ADR I
                                                                                                                                                      0067 00 00
                                                                                                                                                                      605
                                                                         OCEE ES ES EF
                                                                                                                                                      0069 00 00
                                                                                                                                                                           ENDVAL
                                                                                                                                                                                    ADR 0
OC46 20 36 78
                519
                              JSR PRINT
                                                                         OCF1 F2 E4 A0
                                                                                                                                                      0006B 00 00
                                                                                                                                                                      606
                                                                                                                                                                           STEPSIZE ADR 0
0C49 AC C2 B0
                520
                              BYT ",BO",CR,0
                                                                         OCP4 E3 EP EE
                                                                                                                                                      00 GD 00
                                                                                                                                                                      607
                                                                                                                                                                           BOOLEAN
                                                                                                                                                                                    BYT 0
0C4C 8D 00
                521
                                                                         OCF7 F4 E1 E9
                                                                                                                                                      OD6E
                                                                                                                                                                      608
OC4E
                                                                         OCFA EE F3 AO
                                                                                                                                                      CD6E
                                                                                                                                                                      609
OC4E 20 OF 78
                522
                              JSR READLN
                                                                         OCED 00
                                                                                                                                                      CD6E
                                                                                                                                                                      610
OC51 20 42 78
                523
                              JSR RDINT
OC54 65 0D
                524
                                                                         OCFE 4C 25 0D
                                                                                                        JMP PRIREC
                              ADR J
                                                                                          559
0C56
                525
                                                                         0001
                    2
                526
                                                                                          560
                                                                                                                                                      **** END OF ASSEMBLY
0C56
                                                                         0001
0C56 20 1E 78
                527
                                                                         ODO1 20 36 78
                                                                                         561
                                                                                                        JSR PRINT
                              TET SEEL.
OC59 63 OD BD
                528
                              ADR I, EQ, FIRST
                                                                         0D04 D4 E8 E5
                                                                                                       BYT "The ".0
OCSC 00 67 00
                                                                         0D07 A0 00
OCSF F0 21
                              BFL >0
                                                                                                        JSR PRTINT
                                                                         0D09 20 3C 78
                530
                                                                                          564
                                                                                                                                                      Verifying Records
                    ,
                                                                         0D0C 63 0D
                                                                                                       ADR I
                531
0061 20 36 78
                              JSR PRINT
                                                                         QDOE 20 36 78
                                                                                         565
                                                                                                        JSR PRINT
0C64 D4 E8 E5
                              BYT "The first record contains ".0
                                                                                         566
                                                                                                       BYT "th record contains ",0
                                                                         OD11 F4 E8 A0
                                                                                                                                                      Record number 1 contained '1'
0C67 AO B6 E9
                                                                         0D14 F2 E5 E3
006A P2 F3 F4
                                                                                                                                                      Record number 2 contained '2'
                                                                         9D17 EF F2 E4
006D A0 F2 E5
                                                                                                                                                      Record number 3 contained '3'
                                                                         ODLA AO E3 EF
                                                                                                                                                      Record number 4 contained '4'
OC70 E3 EF F2
                                                                         ODID EE F4 E1
                                                                                                                                                      Record number 5 contained 151
OC73 E4 A0 E3
                                                                         OD20 E9 EE F3
0C76 EF EE P4
                                                                         0D23 A0 00
                                                                                                                                                      Record number 6 contained '6'
                                                                                                                                                      Record number 7 contained '7'
                                                                                         567
OC79 EL E9 EE
                                                                         0D25
                                                                         OD25
                                                                                          568
                                                                                                                                                      Record number 8 contained '8'
OC7C F3 A0 00
                                                                         OD25 20 36 78
                                                                                         569
                                                                                                                                                      Record number 9 contained '9'
                                                                                              PRIREC
                                                                                                       JSR PRINT
OCTF 4C 25 0D
                533
                              JMP PRIREC
                                                                         0D28 BA AO AO
                                                                                         570
                                                                                                                                                      Record number 10 contained '10'
                                                                                                       BYT ": "".0
                534
                     40
                                                                         0D2B A7 00
OC82 20 1E 78
                535
                              TED TET
0C85 63 0D BD
                536
                              ADR I, BO, ENDVAL
                                                                         002D 20 3C 78
                                                                                         571
                                                                                                       JSR PRIINT
                                                                                                                                                      Reading records in reverse order
                                                                         0D30 65 0D
                                                                                          572
OC88 00 69 0D
                                                                                                       ADR J
                                                                         0032 20 36 78
                                                                                         573
                                                                                                                                                      Record number 10 contained '10'
                                                                                                       JSR PRINT
OC8B FO 20
                537
                              BFL >1
                                                                                         574
                                                                                                       BYT "",CR,0
                                                                                                                                                      Record number 9 contained '9'
                                                                         0035 A7 8D 00
OCSD
                538
                    .
                                                                                                                                                      Record number 8 contained '8'
                                                                         0038
                                                                                         575
0C8D 20 36 78
                .539
                              TSR PRINT
                                                                                                                                                      Record number 7 contained 171
OC90 D4 E8 E5
                540
                              BYT "The last record contains ".0
                                                                         QD38
                                                                                         576
                                                                         0D38 20 1B 78
                                                                                         577
                                                                                                        JEER NEGET
                                                                                                                                                      Record number 6 contained 161
OC93 AO EC E1
                                                                                                                                                      Record number 5 contained 151
                                                                                          578
0C96 P3 F4 A0
                                                                         0D3B
                                                                         OD3B
                                                                                          579
                                                                                                                                                      Record number 4 contained '4'
0C99 F2 E5 E3
                                                                                          580
                                                                                               *********
                                                                                                                                                      Record number 3 contained '3'
                                                                         OD3B
0C9C EF F2 E4
                                                                                         581
                                                                                                                                                      Record number 2 contained '2'
OCOF AO ES EF
                                                                         OD3B
                                                                         CD3B
                                                                                         582
                                                                                                                                                      Record number 1 contained '1'
OCA2 EE F4 E1
                                                                                             ; All Done ...
OCA5 E9 EE F3
                                                                         0D3B
                                                                                         583
                                                                                         584
                                                                                                                                                      Input a lower bounds:1
OCA8 AO OO
                                                                         ODR
                                                                                         585
                541
                              JMP PRIREC
                                                                         0D3B 20 36 78
                                                                                                        TER DRIVE
OCAA 4C 25 OD
                                                                                                                                                                                              Listing continued.
OCAD
                542 ;
                                                                                         586
                                                                                                       BYT CR.CR.CR. "That's all folks!", CR.0
                                                                                                                                                      Enter the final value:7
                                                                         003E.8D 8D 8D
```

Listing continued.

```
Enter a stensize value:2
The first record contains : '1'
The 3rd record contains: '3'
The 5th record contains: '5'
The last record contains: '7'
That's all folks!
Verifying Records
Record number 1 contained '1'
Record number 2 contained 121
Record number 3 contained '3"
Record number 4 contained '4'
Record number 5 contained '5'
Record number 6 contained '6'
Record number 7 contained '7'
Record number 8 contained '8'
Record number 9 contained '9'
Record number 10 contained '10'
Reading records in reverse order
Record number 10 contained '10'
Record number 9 contained '9'
Record number 8 contained '8'
Record number 7 contained '7'
Record number 6 contained '6'
Record number 5 contained '5'
Record number 4 contained '4'
Record number 3 contained '3'
Record number 2 contained '2'
Record number 1 contained '1'
Input a lower bounds:9
Enter the final value:3
Enter a stepsize value:-2
The first record contains: '9'
The 7th record contains: '7'
The 5th record contains : '5'
The last record contains : '3'
That's all folks!
Verifying Records
Record number 1 contained '1'
Record number 2 contained 121
Record number 3 contained '3'
Record number 4 contained 4
Record number 5 contained '5'
Record number 6.contained 161
Record number 7 contained 171
Record number 8 contained 181
Record number 9 contained '9'
Record number 10 contained '10'
Reading records in reverse order
```

```
Record number 10 contained '10'
Record number 9 contained '9'
Record number 8 contained '8'
Record number 7 contained '7'
Record number 6 contained '6'
Record number 5 contained '5'
Record number 4 contained '4'
Record number 3 contained '3'
Record number 2 contained '2'
Record number 1 contained '1'
Input a lower bounds:0
Value must be greater than zero
Input a lower bounds:11
Value must be less than 11
Input a lower bounds:1
Enter the final value:0
Ending value must be greater than zero
Enter the final value:12
Ending value must be less than 11
Enter the final value:4
Enter a stepsize value:-3
STEPSIZE must be positive.
Enter a stepsize value:0
Stepsize must not equal zero
Enter a stepsize value:4
The first record contains : '1'
That's all folks!
```

```
Listing 7. SPEED/ASM Equates.
0800
                          TTL "Listing 7 : SPEED/ASM Equates"
               1
0800
               2 ;
0800
               3
0800
                  ************
0800
0800
0800
               7 *
                         SPEED/ASM Bouates
               8 *
0800
                  ************
0800
               Q
0800
               10
                 *
               11
0800
0800
               12
               13
0800
               14
0800
0800
               15
0800
               16
               17
0800
0800
               18
                  ; GENERAL FURPOSE EQUATES
0800
               19
```

```
0800
                    ; The following variables are used
0800
                    ; by the SPEED/ASM package and
0800
                    ; shouldn't be used by the SPEED/ASM
0800
                    ; programmer.
0000
0800
                 25
                 26
0800
0800
                 27
0000
                    FORASAV EPZ 0
0001
                 29
                    PORXSAV EPZ FORASAV+1
0002
                30 FORYSAV EPZ FORXSAV+1
0003
                31 FORZEG
                             EPZ FORYSAV+1
0005
                32 DESTADR
                             EPZ FORZPG+2
0007
                 33 PTRADR
                             EPZ DESTADR+2
0009
                 34 , ISTREED
                            EPZ PIRADR+2
000A
                 35
                    OP
                             EPZ ISIMMED+1
000C
                 36
                    MAXLEN
                             EPZ OP+2
000D
                 37
                    VALUE
                             EPZ MAXLEN+1
COOF
                38
                    DIGIT
                             EPZ VALUE+2
0010
                39
                    LEADO
                             EPZ DIGIT+1
0011
                 40
                    JAPADR
                             EPZ LEADO+1
0013
                 41
                    COUNT
                             EPZ JMPADR+2
0014
                 42
                    COLLN
                             EPZ COUNT+1
0015
                 43
                    LINEINDX EPZ GOTLN+1
0016
                    SIGN
                             EPZ LINEINDX+1
0017
                 45
                    ACL
                             EPZ SIGN+1
0018
                 46
                    ACH
                             EPS ACL+1
0019
                47
                    XTMD(.
                             EPE ACHA)
001A
                 48
                    XINDH
                             EPZ XINDL+1
001B
                49
                    AUXL
                             EPZ XINOH+1
001C
                 50
                    AUXH
                             EPZ AUXIA1
0800
                51
0033
                52
                    PROPER
                             EPZ $33
004E
                53
                    RNDL
                             EPE $4E
004F
                54
                    ROH
                             EPZ $4F
0100
                55
                    STACK
                             EOU $100
0200
                    INPUT
                             EOU $200
0800
                57
0800
                58
                59
0800
0800
                60
0800
                61
0800
                62
0800
                63
0800
0800
                    * CONSTANTS *
                65
                    *****
0800
0800
                67
0800
                68
0800
                69
0800
                70
                    ; The following symbols are constants
0800
                    ; for the values "FALSE", "TRUE", and
0800
                72 ; Carriage Return (respectively).
0800
                73
0800
                74 ; These symbols should only appear
                    ; as immediate operands to a 6502
0800
0800
                   ; instruction or in the operand field
0800
                   ; of a pseudo-opcode like BYT.
                78 ;
0800
0800
                79
                    2
0800
                80
0800
                81 ;
0800
                82
0000
                83
                    PALSE
                             BOU 0
0001
                84
                    TRUE
                             BOU 1
008D
                85
                    CR
                             EOU $8D
0800
                86
                    ;
0800
                87
                    3
0800
                88
                    3
0800
                89
```

Listing continued.


0800	90	;	
0800	91	1	
0800	92	, "]	IF" STATEMENT EQUATES:
0800	93	3	
0800	94	: T	ne following symbols should only
0800	95		used in the ADR pseudo-opcode
0800	96		ollowing a call to the SPEED/ASM
0800	97		r routines.
0800	98	;	
0800	99	•	
0800	100	•	
OOHD .	101	ÉO	EOU "="
00A3	102	NE	EQU "#"
OOBE	103	GT	EQU ">"
00BC	104	LT	200 °<"
BOBE	105	GE	EQU ">" "="*256

BDBC	106	LE	EQU "<"1"=	***256
0800	107	1		
0800	108	;		
0800	109			
0800	110	•		1
0800 -	111	•		
0800	112	•		
0800	113	,		
0800	114	****	*******	*****
0800	115	* SPEE	D/ASM. ENTRY P	OTMES *
0800	116		******	
0800	117			
0800	118	;		
0800	119	,		
0800	120	•		
0800	121	: NOTE	: THE EQUATE	OF PUTC MUST
0800	122		HANGED IF YOU	

Circle 365 on Reader Service

\*





0800 123 ; SPEED/ASM TO SOME LOCATION 0800 124 OTHER THAN \$7800 0800 125 126 127 0800 0800 128 PUTC GETC 7800 EQU \$7800 129 130 131 7803 EQU PUTC+3 EQU GETC+3 7806 SAGL FOR USE BY S/A ONLY- SEE DOC. 7809 SAPC EQU SAGL+3 132 133 HOME 780C EQU SAPC+3 HOME AND CLEAR 780F READLN EQU HOME+3 7812 134 INIT EQU READLN+3 EQU INIT+3 7815 135 FOR 7818 136 **FORO** EQU FOR+3 781B 137 NEXT EQU POR0+3 781E 138 IFI EQU NEXT+3 7821 139 EOU IFI+3 IFIO 7824 140 IFS EQU IF10+3 7827 141 IFSO MOVE EQU IFS+3 142 782A EQU IFS0+3 782D 7830 143 LOAD EQU MOVE+3 144 MOVS EQU LOAD+3 7833 145 LDSTR EQU MOVS+3 7836 146 PRINT EQU LDSTR+3 7839 147 PRISTR EQU PRINT43 783C 148 PRITINI EQU PRISTR+3 783F 149 ROSTR EQU PRITINI+3 150 151 7842 RDINT EQU ROSTR+3 7845 CINIXIGOTO EQU RDINT+3 7848 152 CASE EQU ONXGOTO+3 784B 153 CASEI EQU CASE+3 784E 154 INSET EQU CASEI+3 7851 155 NOTINSET EQU INSET+3 **EQU NOTINSET+3** 7854 156 157 ABS 7857 EQU ABS+3 158 MUL 159 DIV 160 MOD EQU NEG+3 785A 785D EQU MUL+3 7860 EQU DIV+3 7863 7866 161 RND EQU MOD+3 162 SUBSTR EQU RND+3 7869 786C 163 INDEX EQU SUBSTR+3 164 LENGTH EQU INDEX+3 786F 7872 165 CONCAT EQU LENGTH+3 166 **GETWZPG** EQU CONCAT+3 JUSED BY SPEED/ASM 7875 167 RDFP EQU GETWZPG+3 7878 168 PRTE EQU RDFP+3 787B 169 PRTF EQU PRTE+3 170 FADD 787E EQU PRIT+3 7881 171 FSUB EQU FADD+3 7884 172 FMUL EOU FSUB+3 7887 173 PDIV EQU FMUL+3 174 FLT 175 FIX 788A EQU PDIV+3 788D EOU FLT+3 7890 7893 176 FNEG EQU FIX+3 BOU FNEG+3 177 FADOTN 178 FSUBIN EOU FADDIN+3 7896 EQU FSUBTN+3 7899 179 FTIMES 789C 180 FINIO BOU FTIMES+3 789F 181 IFF EOU FINTO+3 182 MOVFP 78A2 EQU IFF+3 0800 183 184 ; 0800 ; 185 0800 ; 186 END 0800

\*\*\*\*\* END OF ASSEMBLY

Ö

Box 604,

Sunset Beach,

Ca. 90742

(213) 592-1032

#### **Bent on Business**

by Gregory R. Glau

# Goof-Proof Your Programs

h, you've seen 'em and I have too. They're your secretaries and bookkeepers and the guy who takes care of your inventory.

We've all seen them sitting in front of your Apple, staring at its screen, trying to interpret what it says.

And you can almost hear them thinking: "What in the world do I do now?"

Sure, you explained the programs to them. And you did a good job, too; after all, you wrote them. You went over all the details and menu selections and they told you they understood how to run the things, but nowmore often than they should—your people seem to end up staring at your Apple's video screen, frustrated because they can't tell what to do next.

But maybe it really isn't their problem—perhaps there are a few areas in the design of the programs that might cause difficulties. Maybe the best way to say it is there are some specific guidelines that will make your programs better, easier to use, more efficient in their operation, and "goof-proof" to anyone who uses them.

Now those commercial systems you use are probably pretty good this way. That's part of what you pay for.

But when we write programs ourselves, we understand how they work and what they're supposed to do, but sometimes we just don't consider that others will one day use them. And they'll need more help than we do.

The place to begin is even before you start to code your program. Flowcharting—making a visual map of where you want a program to go and what you want it to do—is out of style right now. Where once it seemed you had to start with a flowchart before you sat down to write a program, too many of us simply plunk ourselves at our Apple and start typing away.

That's probably not a major difficulty for those of you who are outstanding programmers. But I know when I do that—write before I think —it causes all sorts of problems down the road both in terms of program organization and in how well the program works.

And it's doubly true if others will one day use those programs.

So even if you don't want to buy one of those cute plastic flowchart rulers with all its neat holes and scales, at least try to plan a program before you start to code it.

Just a list of what you want a program to do, along with a general outline of where in the system you'll do certain things, will be a big help. You should also have a list of your variables here; it's helpful. You might call this a pseudo-flowchart. Figure 1 is an example.

Once you have a flowchart in mind, its listing will give you some idea of what type of routines you'll want to use.

The purpose of this program is to maintain a list of about

1000 inventory items, along with the ability to produce

Figure 1. Pseudo-flowchart of a simple inventory program.

Address correspondence to Gregory R. Glau, PO Box 1627, Prescott, AZ 86302.

And so on...

#### Lee McFadden makes learning to use your computer and its programs an easy, rewarding experience.

Mastering a new system or even a new program is not easy. It takes a lot of study, a lot of trial and error, a lot of back-and-forth between dense manuals and your computer. Wouldn't it all be so much easier if you had a knowledgeable friend sitting by your side? Lee McFadden is that friend. He's been producing widely acclaimed teaching tapes

Lee McFadden is that friend. He's been producing widely acclaimed teaching tapes for over ten years. He knows what information you need, and exactly when you need it. Team his skill with the know-how of technical experts, and you get a faster, easier way to master your computer and all its power.

#### **Patented Audio Cassettes**

Lee guides you patiently, step-by-step, while you're sitting at your keyboard. No connection between the computer and your cassette player is necessary. You learn by doing, instead of by reading. And even the tapes are special—a patented FlipTrack system lets you go at your own pace.

covering as much or as little detail as you want.

#### **Ideal for Training**

Use the courses over and over again. Share them with friends, family, students and staff. Make "computer literacy" a reality in your local schools. Bring a new employee "up to speed" in just hours, instead of weeks. The fully indexed Guide included with each course is, by itself, an invaluable, on-going reference.



#### Moneyback Guarantee

You may order any of the FlipTrack courses from us on a 15-day "right of return" basis. Try a lesson or two yourself. Share them with others. If you're not delighted at how quickly and easily you begin to learn, simply return the program in its original condition for a full refund. No questions asked.

#### How to Order

Drop by your local dealer for a demonstration. Or Visa and MasterCard holders may add \$2.50 shipping and handling to the prices, and order toll-free:

#### 1-800-227-1617, Ext. 439

(In California, call 1-800-772-3545, Ext. 439.)

Choose from these rewarding courses:

**How to Operate the Apple II** <sup>®</sup> (specify "e" or "Plus") 3 audio cassettes & Operator's Guide . . . . . . \$49.95

How to Operate the Apple///®

4 audio cassettes, 1 diskette & Operator's Guide. \$95.00

How to Use VisiCalc®

4 audio cassettes & Lesson Summary ...... \$65.00

How to Use WordStar®


Learn by listening to a friend.



A Division of Mosaic Media, Inc. 526 N. Main St., Dept. IC-B Post Office Box 711 Glen Ellyn, IL 60137 312-790-1117

FlipTrack is a registered trademark property of Mosaic Media. In Apple is a registered trademark of Apple Computer. In BM Personal Computer is a registered trademark of Usik Cop. VisiCale is a registered trademark of Digital Research. In VisiCale is a registered trademark of VisiCop. WordStar is a registered trademark of MicroPro International Cor

Circle 46 on Reader Service card.



```
1000 PRINT "ANSWER 'Y' FOR YES, 'N' FOR NO:"

1010 PRINT

1020 PRINT "DO YOU WANT TO ADD MORE ITEMS"

1030 INPUT "TO THE INVENTORY FILES "; A$

1040 IF A$="Y" THEN 2000

1050 IF A$="N" THEN 3000

2000 HOME: REM THIS SECTION PRINTS A PRICE LIST...
```

Figure 2. An example of a problem in entry input.

```
1000 PRINT "ANSWER 'Y' FOR YES, 'N' FOR NO:"

1010 PRINT

1020 PRINT "DO YOU WANT TO ADD MORE ITEMS:"

1030 INPUT" TO THE INVENTORY FILES "; A$

1040 IF A$="Y" THEN 2000

1050 IF A$="N" THEN 3000

1060 GOTO 1000

2000 HOME: REM THIS SECTION PRINTS A PRICE LIST...
```

Figure 3. Corrected data entry sequence.

Generally, the more GOSUBs you use in a program, the better it is. This means you can access about any part of the program with a GOSUB command and use the code over and over.

For instance, in an inventory program you'd want to display the inventory items on your screen, to determine whether you want to change them, correct prices, and so on. But you'll also probably want to print much the same type of information.

If you put the items in your display section into a format that you can also use when you print them, then it's a simple matter to use the same subroutine(s) to display and also to print the information. You just have to indicate to your Apple if you wish to print to the screen or to your printer. You write the code only once.

You'll also notice the pseudo-flowchart in Figure 1 is written in blocks; you map a section of the program for each function. You only need to know the approximate number of program lines to save for a particular task, and with a little experience you'll have a good idea. Better to leave too many than too few.

It's also helpful to have all of your dimensioning in one spot, the menus in one area, the printing off by itself, and so on. You always know what is where.

A good rule to remember in any menu a user might see is to give them an exit. Few things are more frustrating and confusing than to confront five or six possible choices of action, to understand none of them, and yet have no way to escape the situation.

So always have a menu selection that allows an exit from that particular part of the program. You may want to have the user return to a former level in the system, or pull up a HELP screen, or just to stop. But always allow an exit.

On that same line, why not incorporate HELP messages, with access to them from any menu in the program?

More and more programs come with them now, so why shouldn't the businessperson/programmer also use this valuable tool?

Just put a menu selection in every menu inside your programs that allows a user to request a HELP screen. Many will be similar, but all that's required is a basic explanation of what's going on in the program at this point, as well as what's expected from the user. And what better place is there to put your program instructions, anyway, than right in the program itself?

It's also helpful to use single-digit menu selections. Why have the user type in five or six (or even two) characters where one will suffice?

Along this same line, always check the entry data for correctness.

Now there's no way for a programmer to determine if a specific entry amount is right or wrong, but you can design in parameters that won't allow a user to enter data that simply *can't* be right.

For instance, in that inventory program your part numbers may run from 1 to 1000. You'd want a line in your program to reject any number less than 0 (<0), and another line to reject any number larger than 1000 (>1000). Nothing complex, and you can just tell the program to return to the line that asks for the entry until the user enters a proper figure.

You also want to check the Yes/No responses inside your programs, as much as possible, for correct input. For instance, you may have a menu that allows five selections. You'd want lines following it to reject any number or selection that is not on the menu.

Along this same line, I like to use 1 or 2 to indicate Yes or No in our programs, rather than Y or N. This is because a line in a program that asks for the input of a number will keep saying REENTER if you just press return, while a line that asks for a string variable (like Y or N) will accept a return and simply move on.

Take a look at Figure 2. What do you think happens to the program if you just press return instead of answering Y or N?

#### Bent on Business-

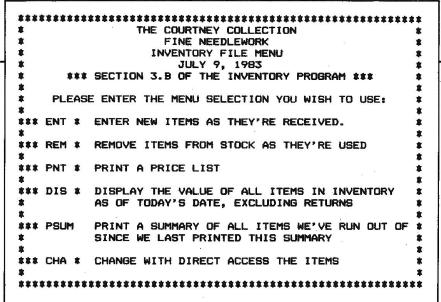


Figure 4. A cluttered and unclear menu display.

#### INVENTORY UPDATE PROGRAM

PLEASE SELECT --->

- 1. ADD NEW ITEMS
- 2. DEDUCT ITEMS
- 3. CORRECT / CHANGE AN ENTRY
- DISPLAY THE VALUE OF ALL ITEMS IN-STOCK
- PRINT A REORDER SUMMARY
- 6. PRINT A PRICE LIST
- 7. LOOK AT A HELP SCREEN DISPLAY
- 8. STOP NOW

ENTER YOUR SELECTION HERE --->....

Figure 5. The inventory menu as it should be.

The program will move to line 1500, as that's the next logical place for it to go. Someone in a hurry may intend to press Y or N but just hit return instead and find him/herself in a part of the program where she/he didn't really want to be. You can fix it, of course, by adding in a line (1060) that tells the program to ask again if an incorrect response was made, as shown in Figure 3.

It's also a good idea to start your programs at line 50 or higher. Too often I've run into this problem: I have, say, ten menu selections on the main menu. The user is asked to pick one, with #10 as a stop (10. STOP NOW).

Well, when I've dimensioned things or put GOSUBs in low-numbered lines, I often find a user will press 10 to stop for a moment (to change disks, get some coffee or whatever) and then when he starts over, he forgets to

Yes, you guessed it. Perhaps he wanted to do the first menu selection (remember the menu will still display on the screen), so he enters the number 1 and presses return. This eliminates line 1 from the program.

So...if he realizes what hap-

#### **MPERGRAPE**

AMPERGRAPH is a powerful, easy-to-use relocatable graphics utility for the Apple II +/e. AMPERGRAPH adds twenty-two Applesoft commands that allow effortless generation of professional-looking plots of scientific or financial data. All of the necessary scaling and screen formatting is accomplished with just a few, simple Applesoft lines.

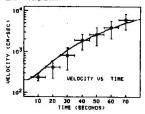
Unlike most other plotting systems for the Apple II which are stand-alone systems, the AMPERGRAPH utility provides extended BASIC graphics language macros that you can use directly in your own Applesoft programs. The additional commands are &SCALE, &LIMIT, &AXES, &GRID, &FRAME, &LOG X, &LOG Y, &LABEL AXES, &LABEL, &VLABEL, &CENTER LABEL, &CENTER VLABEL, &DRAW, &PENUP, &CROSS, &OPEN SQUARE, &COSED SQUARE, &OPEN CIRCLE, &CLOSED CIRCLE, &ERROR BARS, &DUMP (to dump the graph on a Scientific Action of the Control o Silentype printer) and & DUMP (to link with AMER-DUMP, see below).

\$45.00

SAMPLE AMPERGRAPH PROGRAM LISTING: 10 &SCALE, 0, 80, 80, 13000 15 LX\$ = "TIME (SECONDS)":LY\$ = "VELOCITY

15 LTS = TIME (SECONDS) .ETS = VECONDS (CM/SEC)" 20 &LOG Y: &LABEL AXES, 10, 10 25 LABEL\$ = "VELOCITY VS. TIME":&LABEL, 30,

- 30 FOR T = 0 TO 80:&DRAW, T, 150 + T12:NEXTT 35 FOR T = 10 TO 70 STEP 10 40 &CLOSED SQUARE, T,
- (150 + T12)\*(.8 + .4\*RND(3) ) 45 &ERROR BARS, 5, T12/2
- 50 NEXT T:&DUMP



#### amperdump

AMPERDUMP is a high-resolution graphics dump utility which can be used either in menu-driven mode, or directly from your Applesoft program, with, or without AMPERGRAPH. The following printers will work with AMPERDUMP: Epson MX-80, FX-80, MX-100; Apple DMP, NEC PC-8023A-C, C. ITOH 1550, 8510A/B, 8600. AMPERDUMP offers many features which are not available in other graphics dump

- Horizontal magnifications: 3 with Epson printers (2.33 to 6.99 inches); 12 with all others (1.75 to 7.78
- Vertical magnifications: 9 with Epson printers (0.88 to 7.96 inches); 6 with all others (1.33 to 8.00 inches)
- Horizontal and vertical magnifications can be specified independently.
  - Normal / Inverse dumps
- Fast
- Adjustable horizontal tab Easy to use Compatible with AMPERGRAPH \* Relocatable

\$40.00

The AMPERGRAPH and AMPERDUMP graphics utilities require an Apple II +/e (or Apple II with language card). The AMPERDUMP utility requires one of the following interface cards: Epson, Apple, Grappler, Interactive Structures, Mountain Computer, Epson Type2, Tymac, or Microbuffer II.

AMPERGRAPH and AMPERDUMP are available from your dealer or order direct. Include \$2.00 for shipping and handling; Wisconsin residents add 5% sales tax.



121 N. Allen St. Madison, WI 53705

608-238-4875



#### NEW OPTION SOFTWARE

ASOC will improve the profit potential of both option buyers and writers. With simplified data entry on multiple options you wish to analyze and compare, the Automatic Summarized Option Comparator processes results for easier reading and retrieval.

For speculators and market professionals who use Apple computers. Utilizes a dividend-corrected Black-Scholes model and an elective Expectation model developed by experienced option traders. Summarized output includes fair price, percentage under/over priced, expectation, hedge ratio, probabilities of various stock price movements and much more. Extremely usable and practical. Requires DOS 3.3 and 48K. Free descriptive brochure upon request.

Send \$80.00 for program, backup disk, volatility up-date file disk and manual.

#### Mehrtens Financial Data Systems

P.O. Box 45 Ardsley, New York 10502 (914) 693-8546

#### **Bent on Business**

- 1. Use a flowchart or a list, a pseudo-flowchart, to outline what you want to do and where in the program you want things to happen. List your variables here; while you may not know them all to start with, you'll at least have a starting point.
- Use as many subroutines as possible; this gives you a lot of flexibility and makes the program work faster and better.
- 3. Write each program section in blocks.
- 4. Give each part of the program (menus, printing, etc.) its own area in your program.
- 5. Always give the user an exit from any part of the program.
- 6. Let the user request HELP screens to tell him what's happening inside the program.
- 7. Make each menu selection a single-digit item.
- 8. Check data input within value ranges, if possible. If you have no inventory items with a part number higher than 2755, don't let the user *enter* a larger number.
- 9. Check all menu selections as they're entered. If you have only six selections, don't allow the user to enter #7 or #-12 and so on.
- Check Yes/No responses to make sure the program doesn't skip somewhere it should not. Error-trap all responses.
- 11. Start your program lines with higher numbers than your menus use.
- 12. Remember the K.I.S.S. principle. Keep your menus easy to read and understand. Keep your displays as clean as you can. Put nothing on the screen but what that particular program section requires.

Figure 6. A dozen tips to make your program more efficient.

pened, he must reload the program and start over. Worse, if he doesn't understand what he's done and just starts over with a RUN, since line 1 isn't present any longer in the program structure, all sorts of neat

things can happen. If line 1 dimensioned something vital, that function will no longer work. If line 1 sent the user on a GOSUB or GOTO to a HELP screen or an instruction section, he'll no longer see that information.

The answer is really simple—keep the line numbers that start your program *higher* than your menu selection figures.

Finally, keep in mind the old K.I.S.S. rule (Keep It Simple, Stupid) as it applies to what the user sees when he runs your programs. Any instructions you display should be easy to understand and read. Write in short paragraphs. Say exactly what you mean. Show your screen instructions to someone who won't use your programs. If they can understand them, you're in good shape.

The same rule applies to your screen displays. Keep them neat and clean. Any information that isn't required for a particular part of a program doesn't belong on the screen when you're using that section of the system.

Again with that inventory program in mind, Figure 4 shows an example of a poor display, while Figure 5 presents all the same information without all the hoopla.

Detailed in Figure 6 are a dozen little tips that will make your programs easier to use, easier to understand, and simply make them work more efficiently. They'll also goof-proof your programs. Isn't that the whole idea?

# "AUTHOR AUTHOR!"


#### The call for authors is out!

Wayne Green Books announces a September 1, 1983 deadline for submitting manuscript proposals for the upcoming publication list. Ideas for book-length manuscripts about any microcomputer system or area of electronics will be considered. In addition to payment and royalties, we offer our distribution channels and the marketing support your book deserves.

Send proposals or requests for a copy of our Writer's Guide to:

Editor, Wayne Green Books Peterborough, NH 03458. Or call toll-free 1-800-343-0728.

# A SPEECH SYNTHESIZER CREATE



# That's why Apples and Ataris are saying: "Talk Is Cheap"

IT'S CALLED
THE SOFTWARE AUTOMATIC MOUTH,
S.A.M. FOR SHORT
It's a high quality speech synthesizer
created entirely in software. You use it
as a software utility, load it into RAM,
and then use your machine as usual. except now you can make your programs talk. It generates the speech sounds on demand, so there is no limit to what it can say.

When you hear S.A.M., you'll probably agree that it sounds better than all the hardware speech synthesizers for Apple or Atari computers. And, it has a truly remarkable price.

#### YOU CONTROL INFLECTION, PITCH AND SPEED

With its user-variable inflection, S.A.M. can accent words on the right syllable and emphasize the important words in a sentence.

You can also make S.A.M.'s speech higher or lower, and faster or slower, over a wide range of settings.

#### USE EASY PHONETIC INPUT OR PLAIN ENGLISH TEXT

S.A.M. understands a simple phonetic spelling system, not a mysterious alpha-numeric code. S.A.M. helps you learn phonetic spelling by showing you your mistakes, and the owner's manual gets you started with an English-to-phonetics dictionary of 1500 words. So it's easy to make S.A.M. produce exactly the sounds you

But suppose you want to type ordinary English, or you want your machine to read a word processor file aloud. The S.A.M. disk comes with RECI-TER, an English textto-speech conversion program that lets S.A.M. speak from plain English text.

### ADD SPEECH TO YOUR PROGRAMS WITH EASE

In a BASIC program, you add speech with just a couple of commands. In a with just a couple of commands. In a machine language program, it's just as easy. S.A.M. comes with four demonstration programs to show off its distinctive features and help to write your own talking programs. Write adventure games with talking characters, educations.

tional programs that explain aloud, or utilities with spoken prompts - put your imagination to work.

You can order S.A.M. directly from DON'T ASK. Add \$2.00 for shipping and handling to your check or money order (or order C.O.D.)

S.A.M. for the Apple II/II+ Includes an 8-bit digital-to-analog con-

verter and audio amplifier on a board.
Only \$124.95
Requires 48K, disk. (S.A.M. takes up to 9K; RECITER 6K.) You will also need a speaker.

#### NEW: S.A.M. HAS MANY VOICES

NEW: S.A.M. FIAS MANY VOICES
We've added two software KNOBS that you adjust (with a POKE) to change the shape of S.A.M.'s "mouth" and "throat". These KNOBS make S.A.M. sound like a different processor of the sound like a different processor of the sound like a different processor. person – an old lady, a little kid, an extraterrestrial. You create S.A.M.'s vocal person - an personalities.

#### **NEW FOR APPLE USERS:**

S.A.M. for the Apple II, II+, or //e can load into a 16K RAM card, leaving more memory for talking programs.



2265 Westwood Boulevard, Suite B-150 Los Angeles, California 90064 Telephone (213) 397-8811

SAM programmed by Mark Barton

#### Hear S.A.M. at your favorite computer store today! Dealer inquiries welcome.

#### **Fudge It!**

by Don Fudge

# **Shape Sequence Animation**

ast month I began a discussion of animation by describing how to effect scrolling on the screen. That launches us into a look at shape sequence animation.

With vector shapes you can use whatever shape table numbers you want, in whatever order you want, and any number of shapes can occur in a sequence. For example, suppose you wanted to make a stick-figure man "walk." You might have a sequence of 4, 7, 6, 8, 1, 9, 3, 5, 2, 7 for shape numbers of your sequence shapes. That's ten sequence-shape numbers, with repeating allowed. Shape numbers are referring to Applesoft shape numbers, which get numbers because of their shape table index. You needn't use shapes' numbers from assembly, but in Basic it's the only convenient way to DRAW or

XDRAW. It might be more convenient

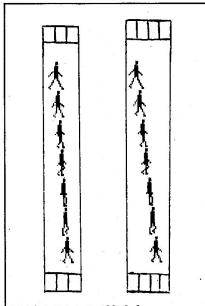


Figure 1. Printout of block shape sequences.

to have your shape table numbers be the same as the shape sequence numbers. One thing that makes this not particularly important is the fact that you'll often use specific shapes more than once in a sequence.

#### Walking

Think of walking. There are a couple of times in a walking sequence when, viewed from the side, one specific shape could represent more than one specific aspect of the sequence. There's no sin in using the number 4 shape twice, for example. So an algorithm to have a stick figure walk will be constructed like so:

- 1) Erase, by XDRAW, the shape at old coordinates (OX,OY).
- 2) Draw, by XDRAW, the shape at new coordinates (X,Y).
- 3) Dump the new coordinates into the old coordinates (OX = X:OY = Y).
- 4) Calculate the new coordinates using a step value, X = X + STEP. If the figure is moving vertically as well as horizontally, such as walking upstairs, also do Y = Y + STEP.

5) Go back to 1.

Remember that if you're doing page flipping things will be more complex and you'll be drawing on one screen while displaying the next. The fundamentals of this method were covered in my April column. Page flipping is a way to stop showing the drawing process and begin showing the drawing results only. The effect of this is to smooth things out and make the animation not look flickery.

Which Screen, Which Shape, Draw and Erase Chart

ĺ	screen on which to erase/draw	screen displayed	shape # erased	shape # drawn	HL of shape erased	HL of shape drawn
	1	2	1	3	0	0
	2	1	2	4	0	Ø
	1	2	2 3	5 6	0	Ø
	2	1		6	Ø	Ø
	1	2	5	7	O	Ø
٠	2	. 1	4 5 6	1	Ø	-1
• •	1 ,	2	7	2	0	.1
	2	1	1	2 3 4 5 6	1	1
	1	2	2 3	4	1	1
	2	1	3	5	1	1
	1	2	4 5 · 6	. 6	1	1
8	2	1	5	7	1	- 1
•	1	2	. 6	1	. 1	2 2
••	2	1	7	2	1	2
	1	2	1	3	2	2
	·	1	1	ļ <sup>*</sup>	Į.	
	2	1	5	7	34	34
•	1 1	2	. 6		34	0
	2	2		2 3	34 0	Ø Ø

Table. Which Screen, Which Shape, Draw and Erase chart.

Address correspondence to Don Fudge at Avant-Garde Creations, PO Box 30160, Eugene, OR 97403.

## INTRA's PSIO

Programmable Serial I/O Board

## AND SOFTERM

Turn your APPLE into an intelligent file transfer terminal

for accessing applications on hosts and time sharing systems. Supporting keyboard selectable transfer rates to 9.6 kbit/s, the \*PROGRAMMABLE SERIAL I/O BOARD, when used with Softronics Inc.'s Softerm lets your APPLE emulate IBM's 3101, DEC's VT100, DG's D-200, LSI's ADM-3A and ADM-5A, Hazeltine 1400 and 1500, ADDS Regent, and TeleVideo 900 Series Terminals.

## & ASCII EXPRESS

Give your **APPLE** the most versatile and accurate data

transfer capabilities available. Combining the PSIO's programmable hardware options with the Editor, Directory, and Keyboard Macro features of SDS's ASCII EXPRESS: PROFESSIONAL, there is virtually NO Computer System it can't be used with. This is the only hardware/software combination available to offer 5-LEVEL BAUDOT CODE; CURRENT-LOOP capability; and all desireable RS-232 and ASCII UTILITIES for APPLE COMMUNICATIONS.

PSIO Board	199"
SOFTERM Software	150°°
ASCII EXPRESS: Professional	. 129 "
300 Baud 103LP Modem	. 245 00
1200 Baud 202LP Modem	
1200 Baud 212LP Modem	.49500

Special 10% Off when you buy 2 on more items





LINE-POWERED RS-232 LINE MONITOR



DB-25 CABLE CONFIGURATOR \*60



COMPACT
MALE-MALE OR

MALE-MALE OR FEMALE-FEMALE SEX CHANGER



ASYNCHRONOUS NULL - MODEM \*28 P.c. Design

AB SWITCHES One year warranty.

Intra Computer offers a complete family of manual line switching devices to enable Port 'C' connectorized signals to be directed to either Port 'A' or Port 'B'. Constructed from the highest quality components with gold plated contacts, these products are easily installed and require no A.C. power source.

### intra Somputer

101 W. 31st, N.Y., N.Y. 10001 (212) 947-5533


# come to INTRA for DATA-COMM

TER SWITCH

CENTRONICS INTERFACE COMPATIBLE

PRINTER SWITCH

Works with all Microcomputers



#### 3-byte wide block shape

#### MANA

1st byte	2nd byte	3rd byte	sequence	shape # rom MAN	centered on this nor, coord,		move HL and HR up by 1?	hor. coords. of block- shape boundaries	MANC seq. #
			1	1	35	19,40	yes	28-49	-
			2	6	38	19,40	no	28-49	1
	$\bigwedge$		3	2	40	19,40	no	28-49	2+7
			4	7	42	19,40	yes	35-56	3
			5	3	45	19,40	no .	35-56	4
	, [		6	8	47	19,40	no	35-56	5
1	>	,	7	4	49	19,40	yes	42-63	6
			8	9	52	19,40	no	42-63	-
1		V .	9	10	54	19,40	· no	42-63	-

Figure 2a. MANA. Incrementing the horizontal byte column (X) coordinate by the step value three times per sequence.

#### 5-byte wide block shape

#### MANC

1 st byte	2nd byte	3rd byte	4th byte	5th byte	seq.	shape #	shape centered on hor coord	VT.VB	move HL and HR up by 2?	hor coords of block- shape boundanes
7	/				1	6	35	0,21	yes	28-63
/					2	2	37	0,21	no	28-63
`	I				3	7	39	0.21	no	28-63
			,		4	3	41	0,21	no	28-63
		2			5	8	43	0,21	по	28-63
		1			6	4	45	0,21	no	28-63
		\\	l		7	2	47	0.21	no	28-63

Figure 2b. MANC. Adding the step value to the horizontal byte column (X) coordinate when the sequence is finished.

This is a good place to discuss block shape sequences. With block shapes, it's not just a matter of drawing proper shape sequences in the proper places at the proper times and incrementing by a constant step value for the next coordinate. It's true that you can place vector shapes anywhere on the screen at any time, with illegal positions at X<0,X>279,Y<0 and Y>191 (so use these for parameter checking). But block shapes cannot be handled likewise.

With block shapes you must stay within Y = 0 and Y = 191 and also X byte column (horizontal offset) 0 and 39. And you can't move less than 1 byte horizontally if you have only one shape, unless you want to use relatively slow *shift animation*. See *HiRes Secrets* for details on that. So, you'll almost always be using what's known as *pre-shifted shapes*, in sequences of seven.

Pre-shifted shape sequences are block shape sequences that allow less-than-7-dot (1 visible byte) moves horizontally. For similar graphics objects, such as seven identical flying saucers, pre-shifted shapes are a simple matter of running an automatic sequence creator (Listing 1) on the first flying saucer and saving the resultant seven-shape sequence as a table. Take a look at Figures 1, 2a and 2b.

In Figure 1 we see a step 1 (per move), seven-shape block shape sequence that is 3 bytes wide, and a step 2, seven-shape block shape sequence that is 4 bytes wide. Consider the left and right boundaries of these shape blocks to be the actual block shape boundaries. Notice how throughout the running of a shape sequence, neither the X coordinate nor the Y coordinate changes one iota. It is only when the sequence is finished that we add the step value to the horizontal byte-column coordinate. This is illustrated in Figure 2b. In Figure 2a, however, the X coordinate is incremented three times per sequence. In both diagrams, HR means horizontal right coordinate, HL means horizontal left coordinate, VT means vertical top coordinate, and VB means vertical bottom coordinate:

VT HL\*\*\*\*\*\*HR \*\*\*\*\* VB

Again, block shapes have only 40 possible X coordinates per screen, not 280 like vector shapes, because block shapes use byte-column coordinates, not regular X coordinates, in the horizontal direction.

#### **Block Shape Sequences**

In Figure 1, shapes 1-10 were extracted from a vector shape table (MAN) to create the nine shapes in MANA's block shape sequence table, which was updated three times per sequence in a very non-standard way. But from MANA was created MANC, a standard seven-shape everincrementing sequence of block shapes (Figure 2a). All it took was

#### Listing 1. Sequence Creator.

ONERR GOTO 63990 DRINT CHR\$ (4); BLOADTEST H (CALL2186)": GOSUB 2500: GOTO 600
HOME: INPUT "SHAPE TABLE NAME: ";STN\$: IF LEN (STN\$) = 0 THEN 600
D\$ = CHR\$ (4): PRINT D\$"BLOAD";STN\$
HOME: UTAB 21: INPUT "SHAPE #: ";SHN: POKE 7;SHN
5 POKE - 16304,0: POKE - 16297,0 18 US = 1:BS = 0 INPUT "UTOP:";UT: INPUT "UBOT:";UB: INPUT "HRIGHT:";HR: INPUT "HLEFT:" POKE 252, UT: POKE 253, UB: POKE 254, HR: POKE 255, HL CALL 21:6
HOME: UTAB 21: INPUT "DO YOU HANT ANOTHER SHAPE? (Y/N):";0H\$: IF LEN (GH\$) = 0 THEN 43
IF ASC (GH\$) < > 89 THEN HOME: UTAB 21: GOSUB 63000: GOTO 600 POKE 232,248: POKE 233,8: SCALE= 1: ROT= 64 POKE - 16304,0: POKE - 16297,0 \*\*\* FORE 232,648: PORE 233,65: SCHILE 1: MUI= 64

49 POKE - 16304,6: POKE - 16297,0

50 HOME:P1 = PDL (1): IF P1 > 150 THEN 50

55 P0 = PDL (0): XDRAH 1 RT P0,P1:X% = P0:Y% = P1

60 P1 = PDL (1): IF P1 > 150 THEN 60

65 FOR QH = 1 TO 200: NEXT : HOME : UTAB 21: PRINT "X: "P0: PRINT "Y: "P1 PDL (0): XDRAH 1 AT X%,Y%: XDRAH 1 AT P0,P1:X% = P0:Y% = P1 PEEK ( - 16287): IF B0 > 127 AND FL = 0 THEN FL = 1: 60T0 100 PEEK ( - 16286): IF B1 > 127 AND S6 = 0 THEN S6 = 1: 60T0 110 85 B1 = 90 GOTO 60 100 UT = P1:HL = INT (P0 / 7): PRINT CHR\$ (7): IF SG = 1 THEN 120 GOTO 60 110 UB = P1:HR = INT (P0 / 7): PRINT CHR\$ (7): IF FL = 1 THEN 120 G0T0 60 HOME: VTAB 21: PRINT "HOR.—FROM: "HL" TO "HR"——HIDTH: "(HR — HL)
XDRAH 1 AT PØ,P1
PRINT "UER.—FROM: "UT" TO "UB"——HEIGHT: "(UB — UT): UTAB 23: PRINT
OT THIS DOHN! (HIT ANY KEY TO CONT.) ": GOSUB 63818 129 --HEIGHT: "(UB - UT): UTAB 23: PRINT "J POKE 252, UT: POKE 253, UBOT: POKE 254, HRIGHT: POKE 255, HLEFT PURE 202,01: FUNE 200,000: 5...
HCQLORE 3
HPLOT 7 \* HRIGHT + 7,VT TO 7.\* HRIGHT + 7,VB TO 7 \* HLEFT,VB TO 7 \* H
LEFT,VT TO 7 \* HRIGHT + 7,VT
IF ZQ = 1 THEN RETURN

Listing continu 160

Listing continued.

Circle 302 on Reader Service card

### OCK-IT-UP


DISKETTE COPY-PROTECTION AND DUPLICATION SYSTEMS FOR THE APPLE COMPUTER

The Lock-It-Up systems are sophisticated, menu driven copy-protection and duplication utilities for the Apple II Computer. They feature several levels of protection which make standard diskettes uncopyable by even the most sophisticated nibble copy programs currently available.

- · All sectors on the diskette can still be used.
- Data files can be loaded and/or saved to either the protected diskette or an unprotected diskette.
- Memory will be cleared and the disk will reboot if the reset key is pushed.
- The copying systems support up to 14 disk drives.
- Complete data-verification is optional during copy.
- Sequential serial numbers are assigned to each diskette produced by
- Master diskettes created with the system contain an I.D. stamp that you select. The I.D. stamp must be correctly specified before any diskettes can be duplicated. This prevents other Lock-It-Up owners from copying your diskettes.
- · Extensive support is provided should you have any problems or special needs.
- Our system is supported by numerous disk copying services should you need a large quantity of diskettes duplicated.

Either system is available for \$225, which includes three diskettes, an informative manual, and a non-exclusive license to copy as many diskettes as needed.

ORDER NOW! Call collect for COD. Mastercard or Visa orders DEALER INQUIRIES INVITED



#### DOS VERSION:

- · Any standard DOS 3.3 diskette can be protected.
- DOS command names can be changed and/or deleted.
- Autorun can be used to prevent the listing of a program or the use of any basic commands outside of a program.
- A faster DOS can be used in order to decrease disk access time by up

REQUIRES: 48K Apple II or II+ with Applesoft in ROM or language system and at least two disk drives.

#### PASCAL VERSION:

- Any standard Apple Pascal 1.1 diskette can be protected.
- Files may be transferred to a standard Pascal diskette, but they will not run unless they are on the protected diskette.
- Easily added to any program by use of a Regular Unit.
- · Compatible with Apple Fortran.

REQUIRES: Apple Pascal and at least two disk drives.



DOUBLE - GOLD SOFTWARE

13126 ANZA DRIVE SARATOGA, CA 95070 (408) 257-2247

```
Listing continued.
180 PRINT: INPUT "IS THE RECTANGLE DONE O.K.? (Y/N):";AN$: IF LEN (AN$)
        = 0 THEN 180
IF ASC (AN$) = 78 THEN SG = 0: HCOLOR= 0:FL = 0:ZQ = 1: GOSUB 160:ZQ
             = 0: HCOLOR= 3: GOTO 50
          - 0: MCCCOR- 3: 6010 36

6010 608

HOME : UTAB 21

PRINT "SHAPE # "ST

POKE 7.5T: POKE - 16304,0: POKE - 16297,0

IF 02 = 0 THEN GZ = 1: ZQ = 1: HCOLOR= 0: GOSUB 160: HCOLOR= H
191
215 \text{ NN} = \text{NN} + 1
          CALL 2048
225 IF NN > = NS THEN 300
240 FOR QQ = 1 TO SS; CALL 2186; NEXT
245 ST = ST + 1
250 GOTO 204
300 D$ = CHR$ (4)
301 UTAB 21
302 IMPUT "FILE NAME: ";N$: IF LEN (N$) = 0 THEN 302
303 IMPUT "DID YOU GET IT RIGHT? (Y/N):";Z$: IF LEN (
304 IF ASC (Z$) < >89 THEN 302
307 TEXT: UTAB 1: HOME: GOSUB 5040
308 LL = 256 * LS
309 PL = LS
309 PL = LS
                                                                                                         LEN (Z$) = 0 THEN 302
          PRINT D$"BSAUE";N$;",A2304,L";UL
PRINT "LAST SHAPE AND ALL THE SHAPES THAT CAME BEFORE IT TOOK UP "LL"
BYTES,": PRINT "LAST SHAPE: ";LS: PRINT "(HIT ANY KEY TO CONTINUE);"
            : GOSUB 63010
          HOME: UTAB 21: INPUT "STEP SIZE: ";SS

PRINT: INPUT "# OF SHAPES IN SEQUENCE: ";NS: PRINT: INPUT "# OF 1ST
BLOCK-SHAPE IN SEQUENCE TO BE SAVED: ";ST
BLOCK-SHAPE IN SEQUENCE TO BE SAVED: ";ST
PRINT: INPUT "READY TO BEGIN AUTOMATIC SCAN & SAVE
PROCESS FOR TH
IS SEQUENCE? (Y-N): ";GM$: IF LEN (GM$) = 0 THEN 600

IF ASC (GM$) < > 89 THEN 600
 402
 404
           GOTO 204
410 GOTO 284
600 POKE - 16303.0: POKE - 16298.0: HOME: UTAB 1: INVERSE: HTAB 18: PRINT
"MENU:": NORMAL
501 SG = 0:FL = 0:ZQ = 0:0Z = 0:NN = 0
802 SCALE= S: HCOLOR= H: ROT= R
803 PRINT "(HIT ESC TO QUIT)": PRINT
805 PRINT "(0)MBDRT SCREEN—START DUER": PRINT
606 PRINT "(1)LORD BLOCK SHAPE TRBLE": PRINT
607 PRINT "(2)GIUE HOR. STEP SIZE FOR BLOCK-SHAPE SEQUENCE & SAVE ENT
1RE SEQUENCE": PRINT
608 PRINT "(3)DEFINE BLOCK SHAPE HITH PORTNES"- PRINT
          IRE SEQUENCE": PRINT
PRINT "(3)DEFINE BLOCK SHAPE HITH PADDLES": PRINT
PRINT "(4)VIEW SCREEN": PRINT
FLASH: PRINT "(CHOOSE 0-4):";: NORMAL: GET A$: PRINT CHR$ (13)
IF ASC (A$) = 27 THEN TEXT: HOME: END
IF LEN (A$) = 0 THEN 690
IF VAL (A$) < 0 OR VAL (A$) > 4 THEN 690
IF A$ = "0" THEN 912

NOW 100: (OR) COTO 2 402 47 930 500
 660
 720
721
           ON UAL (A$) 60TO 2,402,47,920,600 60TO 600
            INPUT "SURE YOU HANT TO ABORT SCREEN? (Y/N): ";QH$: IF LEN (QH$) = 0 THEN
            912
IF ASC (QH$) < > 89 THEN 600
          HGR: 60T0 600
POKE - 16304.0: POKE
 914
920
           POKE - 16304,0: POKE - 16297,0: UTAB 21: GOSUB 63000: GOTO 600
POKE 2296,1: POKE 2297,0: POKE 2298,4: POKE 2299,0: POKE 2300,4: POKE
2301,0
 2500
           ACE BAR.": NORMAL
2512 PK = PEEK ( - 16384): IF PK > 127 THEN POKE - 16368.9: GOTO 2514
 2513
2514
           60T0 2512
IF PK = 160 THEN 2520
             RETURN
           HOME : UTAB 21: INPUT "* OF LAST SHAPE IN BLOCK-SHAPE TABLE: ";LS: IF LS < 1 OR LS > 23 THEN 5040
 0050 RETURN
63000 PPT
               PRINT "
                                                                                                                   CHIT ANY KEY TO CONT
           INUE):
  63010.PK =
                          PEEK ( - 16384): IF PK > 127 THEN POKE - 16368,0: RETURN
  63020 GOTO 63010
63990 PRINT CHR$ (7): POKE 216,0
  63391 PP = PEEK (222): IF PP = 254 THEN RESUME
63994 POKE - 16303,0: POKE - 16298,0
63995 PRINT "YOUR ERROR IS CODE #: "PP: GOSUB 63000: CALL 54915: GOTO 600
```

loading various vector and block shapes into SCANA (see the April column) and saving them at pre-calculated coordinates (saving them as various shape table numbers).

Looking at Figure 2a again, notice that the block shapes are 5 bytes wide, but could just as easily have been 4 bytes wide. (The extra "blank" byte was used for experimental purposes.) Now, look at the first and seventh shapes. Where would we put the next (eighth) shape if we were to continue the sequence, and what would it look like?

Well, first notice that each shape is being moved 2 dots to the right of the previous one. Then observe that we'll be looking for a shape like sequence number 1 to continue the "movement." Also note that X = 49 will be the horizontal coordinate of the center of the next shape, so the first shape in the sequence will end up centered exactly on the line again, just as it is in its diagram position. Since the figure in the block shape sequence will move over exactly 2 bytes and the step value, in dots, between each of the figures in the shape sequence is 2, then that means the step value is equal to the required horizontal byte-coordinate increment we'll be using just before starting the sequence over.

What this means is that during the display of the seven shapes shown, all block shape coordinates stay exactly the same. It's only just before the sequence restart that the horizontal byte coordinate gets increased by 2. So what's happening, in effect, is that most of the movements of the block shape figures take place within the boundaries of the block shape, and not by coordinate manipulation. Incidentally, all shape numbers given in MANA and MANC are taken from MAN, a vector shape table for a man walking. The actual shape numbers you'll refer to as you build and use a block shape table such as MANC are shapes 1-7, equivalent to sequence numbers 1-7.

#### Two-Page Flipping

When you use pre-shifted shapes of the block shape sequence variety and then go for unflickering smoothness by use of two-page flipping animation, the level of complexity goes up by several orders of magnitude. Check out the table and you'll see that things can get awkward pretty quickly. You draw on one screen and display the other. One screen will get the sequence 1, 3, 5, 7, 2, 4, 6, 1, 3, etc., while the other screen is getting, alternately, 2, 4, 6, 1, 3, 5, 7, etc.

The strangest part is when <single asterisk> HL <horizontal left byte coordinate> is 0 while erasing shape 6, 1 while drawing shape 1, back to 0 for erasing shape 7 on the opposite screen (double asterisks) and up to 1 again for drawing shape 2. It's important to keep good charts of what's happening when coding such animation routines.



# THE MICRO COMPUTER BUSINESS WILL GROW FROM \$10 TO \$100 BILLION IN THE NEXT EIGHT YEARS! ARE YOU READY TO CASH IN?

The micro computer business is predicted to grow from its present \$10 billion to \$100 billion before 1990! Imagine the possibilities this opens for you! No matter where you live, if you're starting up or presently in business, no other industry offers you more opportunities!

Now, finally, all the inside information you need to secure a prosperous future in this dynamic industry is available in one place - THE COMPUTER ENTREPRENEUR MANUAL! — An immense information source, compiled by our inquisitive research team, aided by a panel of experts and business people from all areas of the computer industry!

We present the inside story of more than 100 lucrative computer businesses you can enter, where you'll find the real opportunities for the eighties: from one man operations like Programming Author, Word Processing Center or Consulting, to Systems House, Service Bureau, Computer Store etc! Many at little or no investment! All the invaluable facts and figures: How to start, Capital needs, Profit estimates and Margins, How to Sell and Market, How missing technical or business experience need not stand in your way, Source of Suppliers, etc! Details that could take years to find out on your own!

We'll show you inside tricks, like how to never again pay retail for computer products and consumer electronics, even for one item - right now, while you're starting your business! How to get free merchandise and trade show invitations, etc. This alone will more than pay for the manual! You'll read actual case histories of other computer entrepreneurs, so you can learn from their mistakes, and profit from their success stories! Where you'll be one year from now depends on your actions today! Let us show you how to take the first crucial steps!

Order now and take advantage of our limited introduction special, THE COMPUTER ENTREPRENEUR MANUAL, and a six month subscription to THE COMPUTER ENTREPRENEUR REPORT/NEWSLETTER (so you're always up-to-date with the industry), both for only \$29.95! You must be convinced on how easy you can strike it rich in the micro computer business - or you may return the manual for a full refund within thirty days! USE OUR TOLL FREE NUMBER TO ORDER!



# TO SUCCEED IN THE COMPUTER BUSINESS IS ALL IN THIS MANUAL!

THE COMPUTER ENTREPRENEUR MANUAL has the answers to all your questions about selecting, starting and succesfully running a computer business! There has never been such a comprehensive collection of know-how and information about this business in one place! All the facts you need to plan and acheive your goals in easy-to-follow, step-by-step instructions!

These are some of the 100-plus businesses covered in PART ONE of the manual, with the facts on How to start and run, Start-up Cost ( Even how to operate on a shoestring ), What profits to expect, Wholesale prices, Mark-ups, Suppliers, future outlook, case histories for each, etc:

Systems House, Software Author ( who to sell to and who to avoid ). Service Bureau, Software Publisher ( How to find programs that sell. Word Processing Service, Consulting and Consultant Broker ( use your skills or those of others, make \$150 - \$1000 a day!), The incredible Games Business, Computer Store ( Franchises: Pro and Contra, or a low inventory store in your home! ), OEM, Hardware Mfg, Data base and Teletext Service ( big prospects! ), Used Computers, Repairs, Rent-A-Computer, Promote Fests and Trade Shows, Turnkey Systems,

Bartering, Mail Order, Compile and rent mailing lists, Specialized Data Headhunting and Temp Help Service, Tech Writer Shop, Custom Engineering, The highly profitable Seminars and Training Business, and many more!

Many new ideas and ground floor opportunities! Interviews and success stories on companies of all sizes! Privy info on the profits made: How some computer store operators net \$100 - \$250,000! Little known outfits that made their owners millionaires, one of these low-key companies, making simple boards, went from nil to \$20,000,000 and 100 employees in four years! Programmers that make \$300,000, Thousands of micro millionaires in the making, etc!

Whatever your goal is - Silicon Valley Tycoon, or just a business at home - we guarantee you'll find a business to suit you - or your money back!

PART TWO of the manual is loaded with the know-how and "streetfighting" savvy you need, both as a novice or business veteran, to get started, to stay and to prosper in the micro computer business! A goldmine of information in clear and easy-to-use instructions: How to prepare your Business Plan, Outside financing, The mistakes you must avoid, How to hire and manage employees, Incorporation (when, and how to do it cheaply). Surviving bad times, Record Keeping, how to estimate your market before you start, Use multiple locations to maximize profits, how to promote and stay steps ahead of the competition! How to get free advertising, free merchandise, free advice, Power negotiating with suppliers to double your profit margins, etc! Even how to keep a present job while starting a business part time!

Don't miss this opportunity to be part of this great industry - the next success story could be your own! Order the manual today! Part one and two bound in a deluxe ring binder, where you can also collect our newsletter (free for six months with the manual - a \$32.50 value!) - all for only \$29.95!



#### THE COMPUTER ENTREPRENEUR NEWSLETTER -ALL THE LATEST INSIDE BUSINESS NEWS! NOW! SIX MONTHS FREE WITH YOUR MANUAL!

You're always attuned to the industry, and your manual kept up-to-date, with our newsletter! Each issue has the latest business news, ideas, new suppliers, our indispensible "watchdog" column on profits, discounts (don't miss mfg s promos, like recently, when top video monitor sold at \$80 - that's half wholesale, one third of the retail price!), the competition, the big deals, etc! Feature stories with start-up info and case histories on new micro businesses!

You'll get invitations to trade shows and conventions, the usage of our advisory service and our discount buying service for your purchases!

You'll find many items in our newsletter that will save you the cost of your manual many times over!



#### CALL TOLL FREE! CHARGE IT!

Credit Card Orders (MC, VISA only) accepted 24 hours/day 1-800-227-3800 Ask for extension 1135 In California call

1-800-792-0990

VISA

Exp. Date:

SIGNATURE: -

Order by phone (Credit cards only), or use the coupon:

=	Mail to THE COMPUTER ENTREPRENEUR PUBLISHING CO.
Ē	PO BOX 456, Grand Central Station, New York, N.Y. 10163
=	Please send me THE COMPUTER ENTREPRENEUR
E	MANUAL, and the six month free subscription to THE COMPUTER ENTREPRENEUR REPORT/NEWSLETTER.
=	All for only \$29.95, plus \$3 for postage/handling (NY residents; add \$2.64 for sales tax). If I decide not to keep the
-	manual, I may return it within 30 days for a full refund.
Ī	NAME:
	NAME.
=	ADDRESS:
	ADDRESS:

```
60T0 63990
       ONERR
       POKE 8,0: REM
                                       8 MUST BE GED FOR THIS PROG. TO WORK!!!!!!!!!!!!
       HIMEM: 36864
      HIMEN: 36864

0$ = CHR$ (4)

TEXT: INPUT "SHAPE TABLE NAME: ";N$: IF LEN (N$) = 0 THEN 25

PRINT: INPUT "YOU HANT YOUR SHAPE TO TRAUEL: (1) ----
HAROS (2) <---- LEFTHAROS

):";Q: IF Q < 1 OR Q > 2 THEN 27
                                                                                                                                       (1) ----> RIGHT
         ):"JO: IF 0 < 1 OR 0 > 2 THEN 2/

IF 0 = 1 THEN PRINT CHR$ (4);"BLOADTEST F (CALL36934)"

IF 0 = 2 THEN PRINT CHR$ (4);"BLOADTEST G (CALL36934)"

PRINT: PRINT "INSERT YOUR SHAPE TABLE DISK NOH:": GET A$: PRINT CHR$

(13): CALL 1002: PRINT D$"BLOAD";N$: PRINT "ADDRESS: " PEEK (43634) 4

PEEK (43635) * 256; PRINT "LENGTH: " PEEK (43616) + PEEK (43617) *
         256
INPUT "HIDTH: ";HD: INPUT "HEIGHT: ";HT: INPUT "STEP SIZE: ";SS: INPUT "R
IGHT BOUNDARY OF LEFT SIDE OF SHAPE: ";RB: IF Q = 1 THEN POKE 235,HD -
SS: POKE 29,(RB - SS) + HD: POKE 30,RB - SS
INPUT "# OF 1ST SHAPE IN SEQUENCE: ";SH: POKE 239,HD: POKE 238,RB: POKE
237,HT: POKE 236,SS: IF Q = 2 THEN POKE 25,39 - HD: POKE 235,SS + 39
            F Q = 1 THEN POKE 36955,SH + 1: POKE 36987,SH: POKE 36984,SH + 1: POKE 37029,SH + 5: POKE 37046,SH: POKE 37080,SH - 1: POKE 37084,SH + 6: POKE 37133,SH + 1
33
           IF Q = 2 THEN POKE 37092,SH + 7: POKE 37096,SH: POKE 37152,SH + 5: POKE 36955,SH + 5: POKE 36987,SH + 6: POKE 36994,SH + 5: POKE 37029,SH + 1
 35
          TEXT : INPUT "DELAY LOOP HI BYTE (1-255): "; A: IF A < 1 OR A > 255 THEN
          POKE 9.A
          PRINT : INPUT "DELAY LOOP LO BYTE (1-255):";B: IF B < 1 OR B > 255 THEN
          POKE 31.B
          CALL 36934
40
         HUME
TEXT: PRINT "$EF:" PEEK (239): PRINT "$EE:" PEEK (238): PRINT "$ED:" PEEK
(237): PRINT "$EC:" PEEK (236): PRINT "$EB:" PEEK (235): PRINT "$1D:"
PEEK (29): PRINT "$1E:" PEEK (30): PRINT : PRINT
TEXT: INPUT "DO YOU HANT TO SEE IT SOME HORE? (Y/N):";Q$: IF LEN (Q$
) = 0 THEN 45

IF ASC (Q$) < > 89 THEN END
63995 GOTO Ø
                                                                  Listing 2. ASMINPUT.
```

Now, if you key in TEST F(CALL 36934) and TEST G (CALL 36934) in Listings 4 and 5, and then MANC and ASMINPUT in Listings 3 and 2, you'll have a two-page flipping block shape sequence using routine for moving left or right using seven-shape block sequences. Here are some BSAVE addresses and lengths for various files in these listings:

Listing 3 MANC,A\$900,L1646 (step 2, 21 high, 4 wide, 7 shapes)

Listing 4 TEST F (CALL36934), A 36864, L324

Listing 5 TEST G (CALL36934), A 36864, L342

Listing 6 TEST H (CALL2186), A 2048, L224

When keying in MANC, ignore the data, such as from \$970 to \$9FF, that's omitted and key in only data given.

I recommend POKE 103,1: POKE 104,96: POKE 24576,0 in your Hello (boot) program before running any of the programs in this article.

Let's "make the man walk" by animating the seven shapes in MANC with the TEST F (CALL36934) and TEST G (CALL36934) animation routines. (These routines effect right and left

```
9810- 00 00 48 00 00 00 00 50
9818- 00 00 00 00 30 00 00 00
9820- 00 30 00 00 00 30 00
*900.96F
90 90 90
30 90 99
                                                                                                                       0B30- 38 00 00 00 01
                                                                                                                       0838- 00 00 7C 00
0840- 00 00 00 00
0848- 00 38 00 00
                                                                                                                                                                        99 99
38 99
99 99
                                                                                                                                                                                                                                                  8E00- 00 00 00 00
8E08- 00 00 00 00
8E10- 00 0A 00 00
                                                                                                                        9859- 99 99 99 38 99 99 99
9858- 19 99 99 99 90 39 99
                                                                                                                                                                                                                                                                                                    12 00 00
00 00 12
                                                                                                                        0858-
                                                                                                                                                                                                                                                 9E10- 00 9A 90 90 90 90 12
0E18- 00 00 00 02 00 00 00
0E20- 24 00 00 00 90 04 00
0E28- 00 01 4 00 00 00 00
0E38- 00 01 4 00 00 00 00
0E38- 00 10 00 00 10 00 00
0E38- 00 10 00 00 10 00 00
0E48- 10 00 00 00 00 00 00
0E50- 00 00 10 00 00 00
0E50- 00 00 10 00 00 00
0E58- 00 00 00 00 00 00 00
0E58- 00 00 00 00 00 00 00
0E68- 00 00 00 00 00 00
0E68- 00 00 00 00 00 00
0E68- 00 00 00 00 00 00
                                                                                                                       9869- 99 99 39 99 99 99 99 99
9868- 99 99 99 99 99 99 99
                                                                                                                     +C00.CSF

6C00- 00 00 00 00 00 00 00 00

6C08- 00 00 00 00 00 00 00

6C18- 00 00 00 00 60 00 00 00

6C20- 01 40 00 00 00 02 40 00

6C20- 01 40 00 00 00 02 40 00

6C30- S8 00 00 00 57 00 00 00

6C38- 00 03 60 00 00 07 70 00 00

6C48- 01 50 00 00 00 01 60

6C48- 01 50 00 00 00 01 60

6C48- 01 50 00 00 00 01 60

6C58- 40 00 00 01 40 00 00

6C58- 40 00 00 01 40 00 00

6C68- 00 01 40 00 00 00

6C68- 00 00 00 00 00 00 00

6C68- 00 00 00 00 00 00 00

6C68- 00 00 00 00 00 00 00
                                                                                                                        ±000.06F
  *A00.A6F
 99 99
12 99
99 99
                 00 00
00 12
                                                                   00 00
00 00
40 00
00 0F
                                  00 00
                                                                                                                                                                                                                                                  9R28- 00 00 00 0A 00 00
9R30- 4E 20 00 00 00 2E
9436- 4E 20 90 90 90 2E

9438- 90 90 1E 40 90 90

9448- 90 90 90 90 90 90

9448- 90 9E 90 90 90 90

9458- 90 90 90 90 90

9458- 94 90 90 90 90

9468- 90 90 90 90 90

9468- 90 90 90 90 90
                                                                                                                                                                                                                                                 99 99
                                                                    0E 00
00 00
00 00
                                                                                                                        9000- 99 99 99 99 99 99 99 9E
                                                                                                                       9D98- 99 99 99 99 96 99 99 98 99
                                                                                                                       9F58- 99 99 99 99 99 99 99 99 9F68- 99 99 99 99 99 99 99 99 99
 8800- 00 00 00 00 00 00 00 01
9808- 48 00 00 00 00 44 00 00
                                                                                                                                             Listing 3. MANC.
```

Listing 4. TEST F (CALL36934).

04 A9 24560916F661885562189875885852641966FE555524F75559FF5559F1988 C8 99 99 92 88 C9 955546629FFF200459922200850FFB012704EFC5CL1064F98100FD280 9020-9028-9939-9038-9040-9048-9050-9958-9060-9068-9070-9078-9000-9088-9090-9899-98A8-9000-9088-9000-EF 55 49 20 66 FE 55 49 69 C 55 20 97 9000-9008-1E F 68 EC 65 1D F 64 D 68 F E 69 C 60 60 60 60 60 99E8-9100-9100-9100-9110-9120-9128-9139-

Listing 5. TEST G (CALL36934).

\*800.8E2

0888- 04 C8 4C 04 68 98 85 FB
0818- R3 98 85 FR R5 FD 85 66
0818- R2 99 85 FR R5 FD 85 66
0818- R2 99 81 26 81 FR 88
0828- FE R2 99 81 26 81 FR 88
0828- 18 E6 FR D9 62 E6 FB C9
0838- FF FF 94 C4 FF B9 EC C6
0838- 96 R5 96 C3 FF F0 44 C5
0848- FC 89 D5 50 R9 89 R6 67
0848- FC 89 D5 50 R9 89 R6 67
0858- 05 FR R9 D9 85 FR
0859- 08 98 85 FB R9 D9 85 FR
0859- R5 FD 65 06 R2 90 R9 84
0859- 98 FF FF 84 FF 82 90 R1
0868- FR 51 26 91 26 88 18 E6
0879- FR D9 62 E6 FB C5 FF F9
0858- R9 60 R5 FR 64 C5 FC B9
0838- R9 60 R5 FR 64 C5 FC B9
0838- R9 60 R5 FR 64 C5 FC B9
0838- R9 60 85 68 85 CF B1 26
0838- R9 60 85 68 85 CF B1 26
0838- R9 89 81 26 C4 FE F9
0838- R9 80 80 85 85 C7 S1 S1
0838- R9 89 81 26 C4 FE F9
0838- R9 80 80 80 80 80 81 85 89
0808- R9 80 80 80 80 80 80 80 80
0808- R9 80 80 80 80 80 80 80 80
0808- R9 80 80 80 80 80 80 80
0808- R9 80 80 80 80 80 80 80
0808- R9 80 80 80 80 80 80 80
0808- R9 80 80 80 80 80 80 80
0808- R9 80 80 80 80 80 80 80
0808- R9 80 80 80 80 80 80 80
0808- R9 80 80 80 80 80 80 80
0808- R9 80 80 80 80 80 80 80
0808- R9 80 80 80 80 80 80 80
0808- R9 80 80 80 80 80 80 80
0808- R9 80 80 80 80 80 80 80
0808- R9 80 80 80 80 80 80 80
0808- R9 80 80 80 80 80 80 80
0808- R9 80 80 80 80 80 80 80
0808- R9 80 80 80 80 80 80 80
0808- R9 80 80 80 80 80 80 80
0808- R9 80 80 80 80 80 80 80
0808- R9 80 80 80 80 80 80 80
0808- R9 80 80 80 80 80 80 80
0808- R9 80 80 80 80 80 80 80
0808- R9 80 80 80 80 80 80 80
0808- R9 80 80 80 80 80 80 80
0808- R9 80 80 80 80 80 80 80
0808- R9 80 80 80 80 80 80 80
0808- R9 80 80 80 80 80 80 80
0808- R9 80 80 80 80 80 80 80
0808- R9 80 80 80 80 80 80 80
0808- R9 80 80 80 80 80 80

Listing 6. TEST H (CALL2186).

movement.) The Basic driver program we'll use (to be RUN now) is ASMINPUT. Give the shape table name of MANC. (I'm assuming you've saved the necessary files.) Say RIGHTWARDS for direction of travel. Specify a width of 4, a height of 21, a step size of

Circle 237 on Reader Service card

# How to Choose the Best Modem For Your Apple: Now SSM Offers You THE SOURCE

Features:	Hayes Micromodem II™	Novation AppleCat II™	SSM Apple ModemCard **
110/300 baud operation	Yes	Yes	Yes
Supports Apple //e 80-Column Card	No	No .	Yes
Half/Full Duplex	Yes	Yes	Yes
Auto-Dial/Auto-Answer	Yes	Yes	Yes
Fits completely inside Apple	No	No	Yes
Touch-Tone® Dialing	No	Yes	Yes
"Single-Modem-Chip" Reliability	No	No	Yes
Audio Monitor	No	No	Yes
Self Testing	Yes	Yes	Yes
Warranty period	2 yr	1 yr	2 yr
includes SOURCE Offer	No	No `	Yes
Suggested Retail Price	\$379	\$389	\$325

Trademarks: Micromodem: Haves Microcomputer Products, Inc. Applecat II: Novation: ModemCard: SSM Microcomputer Products Inc. The Source: Source Telecomputing Corporation: a subsidiary of the Reader's Digest Association: Dow Jones News/Retrieval Dow Jones Company, Inc. Apple is a registered trademark of Apple Corporation.

Count the Yes-es. SSM's Apple ModemCard: the most advanced features for the least money. No external equipment required. All other modems are now obsolete.

And with SSM's Transend software, your Apple can send electronic mail or talk to other computers or information services such as the Source and Dow Jones News/Retrieval\*. (The ModemCard is also compatible with software for the Micromodem II).

The SSM ModemCard: The only choice for choosy Apple owners. Available from your local computer dealer. Satisfaction is guaranteed. Or your money back.

SSM

SSM Microcomputer Products Inc. 2190 Paragon Drive, San Jose, CA 95131 (408) 946-7400, Telex: 171171 SSM SNJ

The House-Ware Genies

\* The Mail Genie

\* The Pantry Genie

\* The Recipe Genie

\* The Calendar Genie

\* The Insurance Genie

At last, the Turn-Key Programs that allow Dad to influence Mom, that an Apple Computer is a modern day necessity.

Introductory \$29.95

Developed

By

SOUTHERN CENTER
FOR RESEARCH & INNOVATION
P.O. Box 1713

Hattiesburg, MS 39403

Dealer Inquiries Invited

Circle 102 on Reader Service card.



Circle 102 on Reader Service card.

#### LOOK at these prices!

AMDEK COLOR 1 13"..... \$289 HAYES SMARTMODEM 1200..... 499 HAYES MICROMODEM 11...... 265 SATURN 128K CARD...... 425 SATURN ACCELERATOR 11...... 499 MICROSOFT MULTIPLAN ..... 180 VIDEX 80 COL CARD VIDEOTERM . . . 227 ORANGE MICRO GRAPPLER + .... 125 INTERACTIVE PKASO CARD . . . . . . . . EASTSIDE WILDCARD COPY DEVICE. . 108 CALIF COMP SERIAL ASYNCH CARD . . 129 R H SUP€R FAN 11 . . . . . . . . . . . . 70 R H SUPER FAN 11/ZENER RAY ..... 99

Payment: Money Order, Cashier's Check, Bank Wire; Personal Checks—Allow 2 weeks clearance. CODS: Cash/Certified Checks only. N.Y. Res.: Add 81/4% S.T.

Add \$3.00 Shipping Charge on all orders. Please include your phone number

#### MICRO MYSTIQUE

73-20 183rd St., Flushing, N.Y. 11366 (212) 454-6190 Call or Write for Additional Specials


Circle 31 on Reader Service card.

#### Scotch Diskettes

Rely on Scotche diskettes to keep your valuable data safe. Dependable Scotch diskettes are tested and guaranteed error-free. The low abrasivity saves your read/write heads. They're compatible with most diskette drives.



(800)235-4137



**EXCHANGES** San Luis Obispo, CA 93401. In Cal. call (800) 592-5935 or (805) 543-1037 2, a right boundary of 34, and a first shape in sequence of 1. Then give a delay loop high byte of 70 and a delay loop low byte of 255.

This results in a realistic walking speed and no flicker problems (due to the two-page flipping animation in these routines), but the two-step movements are somewhat noticeable. A good way to improve this would be to have 14 shapes in the sequence and do one-step movements, still incrementing the horizontal byte coordinate by 2 at the end of the sequence, but using only one half the delay time. Notice that when HR (horizontal right coordinate) gets to 34 the sequence restarts. That's the 34 you input above. Hit any key and do it again, but use a delay loop high byte of 35 so things move twice as fast. (Ignore the \$EE:34 and other data given on the screen; this just indicates how the variables are doing once the action stops.)

Now he's marching along. You can see that the step movements within block shape parameters are no longer noticeable. Now try a step value of 1 and a delay loop high byte of 70 again. Notice how block shape sequences meant for a step value of 2 do weird things with a value of 1. But also notice that the intra-block step movements, being only 1 dot each, are much less obvious with a step value of 1. These latter two experiments should support the idea that 14 one-step shapes with a horizontal byte coordinate increment of 2 will vield the smoothest results. (Incidentally, when moving to the left, choose LEFTWARDS, but for the other inputs choose the same as you did for RIGHT-WARDS.)

#### **Sequence Creation**

Now key in TEST H (CALL2186) and SEQUENCE CREATOR, Listings 6 and 1. (Don't forget about the POKE 104.96, etc., as advised previously.) Then RUN SEQUENCE CREATOR, hitting return upon entry into the program. Choose (1) LOAD IN BLOCK SHAPE TABLE and give MANC as the shape table name. Then specify shape number 1, VTOP of 10, VBOT of 31, HRIGHT of 5, HLEFT of 1, and no, you don't need any more shapes (when asked).

Now, in the menu, choose (3) DEFINE BLOCK SHAPE WITH PADDLES, read the instructions, and move the paddles to find out which one makes the dot cursor move horizontally. We'll call this paddle your X paddle and the other your Y paddle. Move the dot cursor just outside the upper left corner of the imaginary rectangular block around the man shape, and hit the X paddle button. Now move to the lower right corner and hit the Y paddle button—but not until you've moved at least 7 dots to the right of that position, to make room for intra-block step movements. (Use a 14-dot offset if your step value is 2 and a 21-dot offset if your step value is 3, and so on.) Seven times the step value to the right (lower) of your block shape is where you'll hit the Y button.

When asked if the rectangle (which defines the block shape parameters) is okay, answer yes or no. No gets you another chance. Now choose (2) GIVE HORIZONTAL STEP SIZE FOR BLOCK-SHAPE SEQUENCE & SAVE ENTIRE SEQUENCE, and specify 1 for step size, 7 for number of shapes in sequence, 1 for number of first block shape in sequence to be saved, and Y (yes) for "Are you ready for this sequence?" Keep your eyes peeled, and you'll see all seven shapes made by shifting (after which each in turn will be scanned and the resultant data saved in memory). When asked for file name use TEST and give 7 as the number of the last shape in the shape table.


Once the sequence is saved, use it when you RUN ASMINPUT to check the latter out. Step size must be 1, unless you used something greater than that in your sequence creation. Unless you've made a mistake the man will float very smoothly.

If all this sounds like it's right up your alley, drop me a line for more information on routines and utilities for graphics, sounds and more.

Next time I'll dissect the fastest color-fill algorithm around to show how it works. You'll get a chance to save it, a program to use it with and a palette of colors for posterity. See you then!

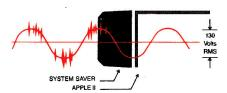
# System Saver

he most important peripheral for your Apple II and IIe.



#### For Line Surge Suppression

The SYSTEM SAVER provides essential protection to hardware and data from dangerous power surges and spikes.



By connecting the Apple II power input through the SYSTEM SAVER, power is controlled in two ways: 1) Dangerous voltage spikes are clipped off at a safe 130 Volts RMS/175 Volts dc level. 2) High frequency noise is smoothed out before reaching the Apple II. A PI type filter attenuates common mode noise signals by a minimum of 30 dB from 600 khz to 20 mhz, with a maximum attenuation of 50 dB.

#### For Cooling

As soon as you add 80 columns or more memory to your Apple II you need SYSTEM SAVER.

Today's advanced peripheral cards generate more heat. In addition, the cards block any natural air flow through the Apple II creating high temperature conditions that substantially reduce the life of the cards and the computer itself.




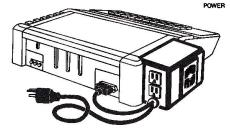
SYSTEM SAVER provides correct cooling. An efficient, quiet fan draws fresh air across the mother board, over the power supply and out the side ventilation slots.

#### For Operating Efficiency

SYSTEM SAVER contains two switched power outlets. As shown in the diagram, the SYSTEM SAVER efficiently organizes your system so that one convenient.


front mounted power switch controls SYSTEM SAVER, Apple II, monitor and printer.






The heavy duty switch has a pilot light to alert when system is on. You'll never use the Apple power switch again!

#### **Easy Installation**



#### Compatible with Apple Stand



One Year Warranty

Suggested Retail \$8995

Circle 86 on Reader Service card.

Kensington Microware Ltd. 919 Third Avenue New York, NY 10022 (212) 486-7707



# Harness Race Handicapper


Picture this: A late race at The Meadows, with unbelievable odds; a sudden snow squall slows the track. What to do? Go for it!

#### by Steven A. Schwartz

A ttending the harness races can be a pleasurable leisure activity and, for a select set of individuals, a profitable pursuit. Gambling for profit, however, involves special learned skills, not just "luck" (as many would have you believe). Individuals who are

consistent winners and who profit from the harness races year after year are of two primary types: those with a thorough knowledge of the sport who have developed the necessary personal skill to allow them to predict the outcome of races (to handicap); and those

who rigorously employ a proven system. Consistently betting the horse with the lowest odds (the favorite), your favorite number, the age of your youngest child, your apartment number, and others, may all be rigorously followed and do qualify as systems.



# Son of "The Inflation Fighter" The Orange+Two" \$1095 Suggested List Price

New Math from Orange+ Computer Systems Z80A CPU + 6502 CPU = "Orange+Two"

We give you two computers for the price of one, because we've put them both in the same machine. The "Orange+Two" is the latest "state of the art" personal business/home computer with two micrprocessors, each operating independently. Consider: CP/M 3.0, Digital Research's new enhanced CP/M version, AND 6502. That means the "Orange+Two" will run over 20,000 currently available programs, including some of the most popular business and game software on the market today. And, it uses the new easy-to-learn, easy-to-program language: FORTH-79.



- Z80A plus 6502 microp cessing units
  64K RAM Bank Switchable fully expandable
  Built-in disk drive controller to two drives
- wo drives
- Programmable ASCII keyboard h numeric keypad auto repeat
- Built-in control-reset function
- Audio volume control switch
- High resolution video display with graphics
- Cassette interface for tape backup unit
- + Game input and output connector for joystick

The "Orange+Two" is the pacesetter of the future. Why buy 1970's technology at 1983 prices, when you can purchase two computers for the cost of one. Ask your favorite dealer for the 'Orange+Two".

- iges: FORTH-79, BASIC, CP/M 3.0
- med, high-impact case with removable lid, allowing ull access to interior
- Metal base plate with motherboard connectors for fast board removal and replacement (no screws)
- 110/220 switch selectable power supply. Operating range
- Programmable EPROMS (2764). Allows user to do custom ROM programming

The "Orange+Two" carries a full 90 day warranty. Nine-month extended warranty is available for an additional \$99.00. Prices & Specifications are subject to change without notice. Limited quantities are subject to availability.

If "Orange+Two" is not available locally, you can order factory direct. To order factory direct, call

Allow 30 days for delivery from receipt of order. \*California residents add 61/2% sales tax.

or send bank check or money order for \$1095\* to Collins International Trading Corporation, 23801 Calabasas Road, Suite 2050, Calabasas, California 91302

### "Before trying the program, be sure to read the whole article and work through some examples."

However, if you place large enough bets, each may eventually have you filing for bankruptcy. The point is that whether you develop finely honed handicapping skills or bet a system, the sole object is to reduce or, if possible, eliminate the "luck factor" and decrease the amount of risk involved in placing a bet.

Harness Race Handicapper is based on a statistical technique called multiple linear regression. Basically, a formula is created that is composed of a weighted combination of important predictor variables like post position, speed in recent races, etc. The weights are determined by the aforementioned statistical technique. This particular system was developed after extensive computer data analysis of an entire season's racing forms for the Windsor Raceway in Ontario. When the weighted variables are combined, a predicted finish score is obtained for each horse in the race. The lower the finish score, the greater the likelihood that the horse will finish "in the money.'

There are several potential ways to use the program/system. First, if you are a relative newcomer to harness racing, it can be used to select probable winners in each race. No handicap-

Address correspondence to Dr. Steven A. Schwartz, 9226 Vantine St., Pittsburgh, PA 15235. Enclose S.A.S.E. for a reply.

ping skill is required. Simply follow the program's instructions and place a bet on the horse with the lowest predicted finish position—the "top pick."

Second, if you are a casual bettor who attends races more for the action and excitement than for the potential of making a modest profit in the long run, you can use the system to help you place a bet for *every* race in an evening or afternoon's program. Although certain types of races are not easily predictable (as evidenced by the fact that professional gamblers seldom bet more than the few most "handicappable" races on the program), the system will generate predicted finishes for any race you care to enter.

Finally, if you do possess some knowledge of handicapping, you may find that the greatest use for the system will be in the elimination of probable losers. In most races you will find that the race winner will be one of the system's top three choices. Rather than simply betting the top pick each race, you can use your handicapping expertise to select among the three top picks for the bet with the largest profit potential.

Before trying the program, be sure to read the whole article and work through the examples. Although some of the preparations for coding may seem complex at first, as you become more familiar with the system and harness racing terminology, you should be able to handicap any race in 5 to 10 minutes.

#### **Input Preparation**

The bulk of the information used in the handicapping will be obtained from the racing form lines for each horse's last six races. From this material you will be required to *rank* the horses on several important variables—that is, compare each horse against the others in the race.

#### Adjustments to the Form

Because horses are driven at tracks other than the present one, occasionally have incomplete information for one or more races, and so on, it is often necessary to make adjustments to the form prior to entering information into the computer program. To accomplish this, follow these steps:

1) Draw a line through each of the following types of previous races. Those that are eliminated will not be considered in handicapping today's race.

a) Qualifiers (qua);

- b) Any race that indicates *no betting* (NB) was allowed;
- c) Any race in which the distance run was not equal to one mile (m);
- d) Any race in which the horse was slowed by an equipment break (ex), an interference break (ix), or an accident break (ax). Note that the emphasis is on the word "slowed." If the horse

#### Track Abbreviations and Comparative Speed Ratings

i rack	Abbrev	riations and Comparati	ive :	Speed Ratings	
Balmoral (III.)Blmp	2:06	Jackson (Mich.)Jack	2:07	Pocono (Pa.)PcD	2:031
Batavia (N. Y.)Btva	2:051	Latonia (Ky.)Lat1	2:03	Pompano (Fla.)PPk	2:032
Bay Meadows (Calif.)BM1	2:04	Laurel (Md.)Lau	2:031	Raceway (Ohio)RP	2:033
Blue Bonnets (Que.)BB	2:031	Lebanon (Ohio)Leb	2:062	Richleu (Que.)Rich	2:044
Brandywine (Dela.)Brd3	2:023	Lexington (Ky.)Lex1	2:012	Rockingham (N. H.)Rock	2:044
Buffalo (N. Y.)BR	2:051	Liberty Bell (Pa.) LB	2:023	Roosevelt (N. Y.)RR	2:032
Delaware (Ohio)Dela	2:043	Los Alamitos (Calif.)LA	2:034	Rosecroft (Md.)RcR	2:034
Detroit-Wolverine (Mich.) Det1	<b>2:01</b> <sup>2</sup>	Louisville (Ky.)LouD	2:052	Sacramento-Cal ExpoSacr1	2:032
Dover (Dela.)DD	2:042	Maywood (III.)May	2:04	Saratoga (N. Y.)Stga	2:032
DuQuoin (III.)DuQ1	2:011	Meadowlands (N. J.)M1	2:012	Scioto (Ohio)ScD	2:023
Fairmount (III.)FP1	2:033	Meadows (Pa.)Mea	2:03	Seminole (Fla.)Sema	2:032
Freehold (N. J.)Fhld	2:043	Midwest (Ky.)Mid	2:053	Sportsman's (III.)Spk	2:024
Greenwood (Ont.)GrR≩	2:04	Mohawk (Ont.)Mohi	2:041	Springfield (III.)Spr1	2:01
Hawhtorne (III.)Haw1	2:034	Monticello (N. Y.)MR	2:031	Syracuse (N. Y.)Syr1	2:014
Harrington (Dela.)Har	2:052	New England (Mass.) NE	2:03	Vernon (N. Y.)VD≹	2:014
Hazel Park (Mich.)HP	2:04	Northfield (Ohio)Nfld	2:043	Windsor (Ont.)WR	2:031
Hollywood (Calif.)Hol1	2:014	Northville (Mich.)Nor	2:05	Yonkers (N. Y.)YR	2:04
Indianapolis (Ind.)Ind1	2:014	Ocean (Md.)OD	2:043	41	

Figure 1. Speed ratings.

## E BREAKTHRO MMMMMMMMMM

### Super Sale on New Disk Drives

Starting at \$199.95 complete with Power Supply and Case!!

Tandon — Siemens — Remex — MPI — Teac

single sided 40 track — dual sided 40 track single sided 80 track — dual sided 80 track

RADIO SHACK'— HEATH/ZENITH<sup>2</sup>— APPLE<sup>3</sup>

IBM/PC-TEXAS INSTRUMENTS'& MOST OTHER COMPUTERS Drive a Hard Bargain!!™

8 M.B. - 12 M.B. with Power Supply Case, Cables & Software Complete Systems . . . . . . from \$1,595.00

Amazing Special!-dual sided 40TK or 80TK drive with Power Supply and Case and Our Special Warranty - Starting at \$259.95

TOLL FREE ORDERING GENERAL AND TECHNICAL 1-800-343-8841 1-617-872-9090

Model III Internal Disk Drive Kits... Diskettes of all sizes (Box of 10).....starting at \$20.00 Dot Matrix Printers..... Word Processing Printers ......starting at \$899.95 Printer Buffers 8K to 512K.....starting at \$143.95 Disk Drive Cases and Power Supplies . . . starting at \$49.95 DOSPLUS — 3.4 —..... \$Special Price

One Year Warranty Available on all Drives!

Dealer inquiries invited.

One Edgell Road, Framingham, MA 01701 (617) 872-9090

Hours: Mon. thru Fri 10 am to 6 pm (E.S.T.) TERMS: M.C./Visa/Amex and personal Sat. 10 am to 5 pm

checks accepted at no extra charge. C.O.D., please add \$3.00. Shipping: Please call for amount.

Copyright 1983 C

TANDY CORPORATION ZENITH DATA SYSTEMS APPLE COMPUTER CORP.

### "The issue is whether the equipment, interference or accident affected the horse's performance."

managed to finish in the money and in reasonable time, you may opt to leave the race as is. The issue is whether the equipment, interference or accident appears to have significantly affected the horse's performance. (This adjustment assumes that the breaks were not caused by or the fault of the horse, its driver, or the individual responsible for the horse's equipment, and do not reflect poor performance. Isolated incidents of this nature are not unusual. However, if a horse's past six races show a large number of such incidents, it may well reflect poor driver judgment, a difficult-to-control animal, or poor equipment maintenance procedures—and it may be best to leave the races in.) In Figure 2, Seventh Race at The Meadows, four races were eliminated for horse 3 on the basis of step 1.

2) Any previous race run at a track other than the present one may require an adjustment to the horse's previous finish time. This procedure will change a horse's time to what we might expect him to have run if the race had been held at the present track. Pinpoint all such races and do the following:

- a) Locate the speed rating of the present track. This information, along with comparable figures for other major tracks, is typically printed in the daily racing form. See Figure 1 for an example.
- b) Locate the speed rating for the other track.
- c) Subtract the smaller speed rating from the larger speed rating. Note that all times on the form and the speed rating chart are given in minutes, seconds and *fifths* of a second. The latter are shown as smaller raised numbers. It will be easier to perform the calculations if you change the fifths to tenths (decimal notation) beforehand.
  - d) If the other track's speed rating is

the *slower* of the two (larger number), *subtract* the difference between the two from each of the previous races run at the other track.

e) If the other track's speed rating is the *faster* of the two (smaller number), add the difference between the two to each of the previous races run at the other track.

In Figure 2, times were adjusted for horses 1, 3 and 6. The first converted times listed are actual times from the form listed in fifths of a second. The second set of times is in tenths of a second (decimal notation) and are expressed as deviations from 2 minutes. Performing all calculations on tenths as differences from 2 minutes will simplify the following steps. However, be very careful here! The conversion calculations should be closely checked. Be certain, for example, that your conversions from fifths to tenths of a second are correct and that you have not added

Circle 322 on Reader Service card.



PEN-PAL™ is the new word processor that maximizes your output. For home or business PEN-PAL gives you the flexibility you need to do all of your writing. From memos to manuscripts, from reports to recipes you produce professional results.

At \$59.95 PEN-PAL is your best buy. Functions found in more expensive word processors can be found in PEN-PAL — like:

- · 5 help "menus" for display
- Horizontal scroll to 254 characters
- 40 and 80 column formatting
- · Automatic page numbering and heading
- · Centering and left and right justification
- · Block copy moves, store and delete
- · Global word search, replace and delete
- Accepts 16K RAM card to increase file storage
- 2 display modes (editing and formatting)

- Paddle controlled horizontal and vertical quick scrolling
- Takes advantage of Apple IIe® new features (upper/lower case, arrow keys, delete, etc.)

For efficiency, economy and performance buy PEN-PAL. Only \$59.95 at your local software retailer or call 800-428-3696 and reference Ad SW101. In Indiana call (317) 298-5400.

PEN-PAL, NO. 26115, \$59.95 Available for Apple II®, Apple IIe®, 48K, one disk drive.



#### SAMS BOOKS AND SOFTWARE

Howard W. Sams & CO., Inc. 4300 West 62nd Street, P.O. Box 7092 Indianapolis, Indiana 46206

Apple II and Apple IIe are trademarks of Apple Computer, Inc.

#### "A single horse in a given race with virtually no prior codable races makes handicapping very difficult."

when you should have subtracted.

Special note: The program uses only the four most recent codable finish times when making its calculations. For horse 1 (Figure 2), all six times have been converted for the purpose of illustration-even though only the times on 6/7, 5/29, 5/21 and 5/15 will be used to handicap the race. Thus, unless one of the four most recent races has been eliminated in step 1 or altered during the next step, you need not worry about time conversions for the fifth or sixth most recent races.

3) In any race in which the horse was distanced (dis) or did not finish (DNF) and a finish time was not recorded, take the winning time for the race and add 10 seconds to it. This will serve as an approximation of the horse's finish time for that race.

#### **Final Input Preparation**

Here, and throughout the remain-

der of the article, the term "codable" race is synonymous with "usable." It refers to any race among the previous six that has not been eliminated due to adjustment step 1.

1) Sum of the last three finishes. Add the finish positions for the three most recent codable races for each horse. If only two usable races exist for a given horse (see horse 3 in Figure 2, for example), take the two codable finish positions that remain, add them together, average them, and add the average to the total. For horse 3, this would be:

5 + 4 = 9 (add the two usable finish positions) 9/2 = 4.5 (calculate the average)

5 + 4 + 4.5 = 13.5 (add the average to the total)

For a horse with only a single codable race, simply multiply the horse's finish position by three. Be aware, however, that a single horse in a given race with virtually no prior codable races makes handicapping very difficult. Horse 3 in Figure 2 is a

good example of this. If it appears that the horse may have potential and you do not feel there is sufficient information for an accurate handicapping, it might be best to pass on the race altogether. If you do not feel competent to make this judgment, I would suggest that you pass on any race that has a horse with fewer than three codable prior races.

This method of replacing missing information (adding, averaging, and adding the average to the total enough times to make up the required number of data elements) is used throughout, with the sole exception of approximating the finish time of a horse who was distanced or did not finish (adjustment step 3). Once the sum of the last three finishes has been calculated for each horse, place the horses in rank order (from 1 to the number of post positions in the race). The horse with the best performance on this measure (the

### THE SENSIBLE SPELLER MPROVED!

The #1 Apple spelling verification program has been made even better! We've taken all of the features you liked from the original and have added the features you requested to create the new SENSIBLE SPELLER!

#### **MORE FEATURES!**

We've added the features you asked for!\* You can now immediately correct misspelled words by replacing them with the proper spelling. The SENSIBLE SPELLER even suggests the correct spelling for your misspelled words!

We've also given you more options for searching the dictionary, including multiple-character and single-character substitutions.

#### THE CHOICE OF THREE OUT OF FOUR APPLE OWNERS!

We still give you all the features that made the SENSIBLE SPELLER the choice of three out of four Apple owners buying a spelling checker \*\* In fact, the SENSIBLE SPELLER was the only spelling verification program to ever appear on Softalk's Top 30 list.

The SENSIBLE SPELLER still includes the largest dictionary available for the Apple computer over 80,000 words are supplied with unlimited room to add your own special words! This is a brandname dictionary, containing real words from the official Random House Dictionary - not a list of words typed in by some programmer or made up from tables of prefixes and suffixes! We even throw in a hardback copy of the dictionary to give you definitions and pronunciations!

The SENSIBLE SPELLER is fast, a ten-page document can be checked in just a minute or two. It is also extensively menu driven to make it friendly and easy to use. And because each misspelled word is shown to you in the middle of a small excerpt from your document, you won't waste time trying to remember how you used the word.

#### MORE WORD PROCESSORS!

Each SENSIBLE SPELLER package contains multiple versions for compatibility with almost all Apple word processors including: DOS 3.2, DOS 3.3 (Apple Writer, Magic Window,

Screen Writer, etc.), SuperText, Word Handler, CP/M (Wordstar, etc.), and Pascal word processors. And, the SENSIBLE SPELLER works on all Apple //e, II+, and Apple-compatible computers with one or two disk drives

Don't be spellbound—get the professional solution! \$125.00



6619 Perham Drive West Bloomfield, MI 48033 (313) 399-8877 Please add \$1.25 for shipping. Visa / Mastercard / Check / COD welcome!

New features not available in Apple CP/M, Pascal, and WordHandler versions \*\*"...Speller from Sensible Software glommed on to more than three-quarters of the market for proofreading programs..."—Softalk Magazine, August 1982

APPLE is a trademark of APPLE COMPUTER, INC.

SCREENWRITER-SIERRA ON-LINE, INC. SUPERTEXT-MUSE SOFTWARE WORDHANDLER-SILICON VALLEY SYSTEMS, INC. WORDSTAR-MICROPRO INTERNATIONAL, INC.

#### PACE - 1 MILE Purse \$4 400 • If nine starters purse \$4600

SEVENTH RACE
Warmup Saddle Pad Color — Black

| 6.40 | 4.60 | 3 | 8.60 | 3 | 8.60 |

OPEN

ABCHIE MONELLI (100 Ibs.)   ABCHIE MONELLI (100 Ibs.)   Trainer—T. Sullivan S.5/45.00 (3, 201 JPs.)		TRIFECTA RACE	Qu	inella Wagering Race
Section   Sect	refreshment moved			
1	0 4	Archie McNeil & Jerry Osborne, Fla. & Ohio	10 - 3 - 1 - 2 — .422	1979 14 6 0 0 \$ 6,745.00 (2:01 PPk)
## 1.20   1.5   1.	M = 1:592	5-29 M1 ft cd 15000 m 30 59 1:28	1:572 1 3 5 7 64 52 1:574 59.60	(A.McN) TaurusRomeo ChetHnvrN HornbyThorpe
PLEASURE POINT  1. h, 77, Adis Vic-Lider, Apar Marine-Bys Psy byd  1. 21-3-30 Mark ATMEYER (158 bb.)  1. more point of the property of the pro	11 = 2:00 4-1	5-15 M1 ft cd 14000 m 294 1:00 1:291	1:58 3 4 1° 2° 21½ 52¼ 1:582 5.70	(A.McN) RobbyTanner Tweety EdensImp
1.	u = 1:00	4-28 M1 sl cd 9500 m 31 1:014 1:342	2:043 x2x 10 9 9 76½ 51½ 2:07 6.90	(A.McN) HurricaneSquire Baronessa NiteCrawler
## 15   Septiment	A	b h, 77, Adios Vic-Lindys Aqua Marine-Bye Bye B	vrd (12-13-54) Red-White-Black	1980 15 3 3 2 \$21,433.00 (2:00 <sup>2</sup> Mea§)
### 5-14 Meta] 91 tyr/cik	1	6- 7 Mea 7 ft Open 4800 m 302 1:023 1:314	2:022 1 4 4 2i°°2½ 1nk 2:022 *1.20	(D.Alt) PleasurePoint RealQuick KreuBoy 69
5-1 Serial Media Pi Gen 4000 m. 291 1091 131 28 2.00 8 8 9 7-284 10 220 1120 101 All points Support Processor Activation Support Serial Processor	White	5-23 Mea 12ft 3yrStk 32966 m 282 581 1:281	1:582 4 x6 10 9 910 511 1:583 12.50	(D.Alt) AlbaTime JDsBuck DearStar 71
SILVER TONGUE   Part   Common   Commo		5-11aMea 9 gd LC 4000 m 291 591 1:29	2:002 8 9 9 7°°54 1ns 2:002 11.50	(D.Alt) PleasurePoint Connoisseur SwiftAdios 68
### 17.6 . Brt 9. Price Dear Cloud (7-10-51) Brown-Gold (1900 il 3 3 4 1 513/50/00 (1:59 PPi4) Brt 17.6 . Brt 17.6 . Price 17.5 . Price 18.5 . Price				
5-7 Meap? Ir Inn-vince 1 2000 m 23 1591 1281 157 1 5 6 5°5'01573 159 159 (1) 507) The Consiglior Commission Justasming 2 150 1 5 6 5°5'01573 159 159 (1) 507 The Consiglior Commission Justasming 2 150 1 5 1 1 1 1 1 1 1 1 1 1 1 1 1 1 1 1	0	gr h, 76, Bye Bye Byrd-Dear Chunga-Storm Clou		
## 19 - 19 - 19 - 19 - 2 - 2 - 2 - 2 - 2 - 2 - 2 - 2 - 2 -	c_3_	6-14 Mea 7 ft Inv-hcp 7000 m 293 594 1:282	1:57 1 5 6 5°°5101597 1:59 19.90	(D.Sny) TheConsigliori Connoisseur Justassmng76
### A	802 }	5-14 Measo gd quaDR	2:071 6 2° 2 2 213 2nk 2:071 NR	(DaSny) Shadrack SilverTongue FourMe 50
### FRAMA NYLKEMA (160 lbs.) # Trainer—H. Hylkema \$131,120.00 (200 Mea)		5- 2 Mea to 1t quall-DR m 304 1:023 1:34	2:041 3 4 4 4 451 441 2:05 NB	(DaSny) Justassuming Jmbo Deach FlashRoger 57
Content   Conforts, Chesterland, Ohio   193   159   27   3   31   32   159   27   3   3   3   3   3   3   5   8   524,887.00   (2.02 Mi)	#3=	REAL QUICK	HERMAN HYLKEMA (160 lbs.)	Trainer—H. Hylkema \$131,120.00 (7, 1:583 3)
Tentary   12-13   13-16   13	(PPK)2-13-	Vincent L. Conforte, Chesterland, Ohio	89 - 12 - 19 - 5 — .272	1979 27 3 5 8 \$24,887.00 (2:02 M1)
12-1 12-1 12-1 12-1 12-1 13-1 12-1 13-1 13	4	6- 7 Mea 7 ft Open 4800 m 302 1:023 1:314	2:022 3 2 2 3i 1½ 2nk 2:022 6.50	(H.Hyl) PleasurePoint RealQuick KreuBoy 69
NATURAL ABILITY	Yeffew	5-23 Mea 8 ft nw400ps 4200 m 293 1:012 1:31	2:001 6 2 2 3 211 12 2:001 4.60	(H.Hyl) RealQuick FloydHnvr SundustPrince 71
1.5   1.5	12-1	5-17 Meag sy Open 5000 m 291 1:004 1:313 5-10 Meag ft Open 4800 m 294 1:02 1:322	2:02 <sup>2</sup> 4 5 5 5°°6 <sup>3</sup> 44 2:03 <sup>2</sup> 5.10	(H.Hyl) NaturalAbility KreuBoy St.ClairJulep61
10 - 15 - 17 - 72 - 28   1979 27 6 11 4 22,05500 (2,002 Meal)   1979 27 6 11 4 22,05500 (2,002 Meal)   1970 27 6 11 4 23,05500 (2,002 Meal)   1970 27 6 11 4 24,05500 (2,002 Meal)   1970 27 23 4 5 3 4 5 4 2 2 2 2 2 2 2 2 2 2 2 2 2 2 2 2 2			(5-24-53) Rius-White	
Second   Comparison   Compari	5	Jack Roseman & Jim Hodder, Pittsburgh, Pa.	110 - 15 - 17 - 22 — .289	1979 27 6 11 4 \$28,065.00 (2:00 <sup>2</sup> Mea)
3-1   Meale of the pen   480 m   23   102   1:32   2:03   2:22   5   1   1   11   12   2:02   2:03   10.8   1.8		6- 6 Mea 7 Cft clm 250000 4200 m 292 1:003 1:30	1:594 7 1 2 4 311 22 2:001 *2.10	(B. 7en) Ladigo Hnyr Natral Ability Profit Leader 74
5-3 Mea 8 ft Open		5-17 Meal6 ft Inv-hcp 7000 m 292 1:004 1:301 5-10 Meal6 ft Open 4800 m 294 1:02 1:322	2:022 5 1 1 1 1 1 11 2:022 4.30	(B.Zen) DallasSpur ELVon TheConsigliori 56
F. 9, 78, Breadwiner—Lady Gamecock			2:003 7 2 3 4 53½ 52 2:01 9.20	(B.Zen) ParLk ShowUp PlsrePnt-dh-BlvdSkppr68
6-14 Meaj8 ft Open 6-15 Meaj7 ft Inv 6-16 Meaj8 ft Open 6-17 Meaj7 ft Inv 6-17 Meaj7 ft Inv 6-18 Meaj8 ft Open 6-19 Meaj6 gd Inv 7000 m 301 1:013 1:311 2:002 5 5 5 6 65 1; 532 2:003 6:50 (R.Woo) LadigoHnvr NaturalAbility RealQuick75 6-31 Meaj6 gd Inv 7000 m 301 1:013 1:311 2:002 5 5 5 6 65 1; 532 2:004 12:30 (R.Woo) StarRacer DallasSpur ELVon 6-19 S-24 Meaj6 sy Open 6-19 S-24 Meaj6 sy Open 6-19 Meaj8 ft Open 6-10 Meaj8 ft Open	-	br g, 76, Breadwinner-Lady Gamecock-Gamecock	(5-17-38) Green-White	1980 18 3 2 1 \$21,434.00 (2:00 M1)
Solution   Cream   C	. 0	6-14 Mea 8 ft Open 4800 m 301 1:004 1:293	1:59 3 4 5 40042 42 1:592 9.30	(R.Woo) Ladigo Hove Natural Ability Real Quick 76
Size	Green	5-31 Mea 6 gd Inv 7000 m 301 1:013 1:311	2:002 5 5 5 6 654 524 2:003 6:60	(R.Woo) Justassuming ELVon DallasSpur 69
Big Bill M   State	#6 6-1	5-12 M1 sv cd 11000 m 30 1:00 1:302	2.00 0 0 / 3 3 3 8 3 8 7 1 1 1 11	(J.Par) Pipeto FlyFlyMike PTBret
## g. 1974, Battleground—Linds Holmes—Rdrk. Hlms   118-decorate   119-decorate   1980   7   1   2   1   \$4,887.00 (2:022 Mea]	M'= 2:043		WM. McMILLAN, Jr. (200 lbs.)	
Second   Color   Col	"= 2:013	William R. Iman, Callery, Pa.	51 - 7 - 7 - 10 — .279	1980 7 1 2 1 \$ 4,887.00 (2:052 Mea§) 1979 31 2 6 3 \$ 7.876.00 (2:022 Mea§)
5-17 Meair ft cd 5-11aMeair sy nw250ps  South may 21 first from ma		6- 8 Mea 7 ft nw425ps 4200 m 303 1:004 1:313	2:013 1 3 3 5 34 231 2:021 16:80	(McMJr) ProfitLeader BlackBart BigBillM 66 (McMJr) FloydHnyr BigBillM BelovedSkipper 52
FLOYD HANOVER   FLOYD HANOVER   Trainer—L. Waugh   \$6,467.00 (3, 2.014 1)		5-24 Mea 7 sy cd 3700 m 311 1:004 1:323	2:014 3 5 5 8 87 44\frac{1}{4} 2:024 4.10 2:033 5 5 5 50055 2\frac{1}{4} 2:034 8.50	(McMJr) BaronOfArizona Justagadbt JJsFerro60 (McMJr) SpeederBaron BigBillM Justagadabout62
FLOYD HANOVER	20-1	5-11aMea 7 sy nw 250ps 3200 m 302 1:024 1:324	2:052 5 6 6 6°°42½ 1nk 2:052 11.30	(MCMJr) FloydHnyr BionicBeauty SpeederBrn 56
Herman J. & Josephine C. Lombardi, Houston, Pa. 265 - 52 - 53 - 40 — .358 1979 7 1 1 0 \$ 6,247.00 (2:014 M1)   6-14 Meai8 ft Open 4800 m 301 1:004 1:313 2:013 4 1° 1 1 121 131 2:013 *0.80 (R.Sti) FloydHnvr NaturalAbility RealQuick/6 6-8 Meai8 ft nw425ps 4200 m 303 1:034 1:342 2:042 8 x8 x8 8 8 8 8 8 8 8 8 8 8 8 8 8 8 8				Trainer-L. Waugh \$6,467.00 (3, 2:014 1)
5-30 Meail 8 yn w420ps 4200 m 303 1:004 1:313 2:013 8 8 8 8 8 8 8 8 8 8 8 8 8 8 8 8 8 8 8	Q	Herman J. & Josephine C. Lombardi, Houston, Pa.	265 - 52 - 53 - 40358	1979 7 1 1 0 \$ 6,247.00 (2:014 M1)
5-23 Meai8 ft nw400ps	dis>2042	6- 8 Mea 7 ft nw425ps 4200 m 303 1:004 1:313 5-30 Mea 8 sy nw425ps 4200 m 303 1:034 1:342	2:013 4 1° 1 1 12½ 13½ 2:013 *.80 2:042 8 x8 x8 8 8 8dis8dis *1.40	(R.Sti) FloydHnvr BigBillM BelovedSkipper 52
SHOW UP    Signature   Signatu	7: Lan 2 5-1	5-23 Mea 8 ft nw400ps 4200 m 293 1:012 1:31 5-17 Mea 7 ft cd 3700 m 291 591 1:292	2:001 8 1° 1 1 111 22 2:003 2:30 2:014 6 4 2° 1° 12 1ns 2:014 *70	(R.Sti) RealQuick FloydHnvr SundustPrince 71
b h, 76, Good Show-Palajean-Palachuck (2-14-40) Red-White 1980 12 3 1 1 \$ 9,690.00 (2:01 Meai) hrid Richard Lee Morgan & Deane H. Northrup, Ohio 88 - 15 - 8 - 18 — .289 1979 4 3 0 1 \$ 2,688.00 (2:032 Meai) hrid Richard Lee Morgan & Deane H. Northrup, Ohio 88 - 15 - 8 - 18 — .289 1979 4 3 0 1 \$ 2,688.00 (2:032 Meai) hrid RealQuick 76 hrid RealQuick 75 h	2./1	5- 6 Mea 8 ft nw1500cd 1900 m 301 1:012 1:313	2:02 2 1 1 1 12 12 2:02 *1.20	(R.Sti) FloydHnvr McArthrMmntum BrnChris 59
Richard Lee Morgan & Deane H. Northrup, Ohio 88 - 15 - 8 - 18 —		b h, 76, Good Show-Palajean-Palachuck	(2-14-40) Red-White	1980 12 3 1 1 \$ 9,690.00 (2:01 Mea#)
4800 m 302 1:023 1:314 2:022 5 5 5 6i °544 413 2:024 25.40 (R.Mor) PleasurePoint RealQuick KreuBoy 69 5-13 Meai8 gd LC 5-25aMeai7 ft LC 5-13aMeai10sy LC 5-11aMeai9 gd LC 5-11aM	0	Richard Lee Morgan & Deane H. Northrup, Ohio 6-14 Mea 8 ft Open 4800 m 301 1:004 1:293	1:59 6 8 8 7 65 534 1:593 50.90	(R.Mor) LadigoHnyr NaturalAbility RealQuick76
12-1   5-18aMea 10sy LC   4000 m 311 1:023 1:332 2:024 2 3 4 5 34 11 2:01 2.20 (R.Mor) Connoisseur Pleasure Point BlackBart 65   4000 m 291 591 1:29 2:002 2 1 3 5 534 544 2:033 11 90 (R.Mor) Pleasure Point Comprise ur Swift Adies 68		5-31 Mea 8 gd LC 12600 m 302 1:012 1:311	2:02 <sup>2</sup> 5 5 5 6i °54 <sup>1</sup> 41 <sup>2</sup> 2:024 25.40 2:01 4 1 2 2 3 <sup>2</sup> 56 <sup>1</sup> 2:01 <sup>3</sup> 3.30	(R.Mor) PleasurePoint RealQuick KreuBoy 69 (R.Mor) Connoisseur PleasurePoint LdyNnSctt60
Totalical de la contrata del la contrata de la contrata del la contrata de la contrata del la contrata de la contrata de la contrata del la contrata de la contrata del la contrata		5-18aMea 10sy LC 4000 m 311 1:023 1:33	2 2:024 2 3 4 5 34 11 2:01 2:20	(R.Mor) ShowUp LadyNanScott Shadrack 75 (R.Mor) Connoisseur PleasurePoint BlackBart 65
		RNING LINE SELECTIONS—5 - 1 - 2 - 8	2.004 2 1 3 5 53 54 2 2:033 11.90	(K.MOr) PleasurePoint Connoisseur SwiftAdios 68

		CE — se \$3			CONDI 4 pari-	TIONE	D — A	nup	For I	Ile P	ad C 0 per	olor start i	— ( n 1979 arts t	9-80 or that a lds 15%	1980. Are NW \$	15,000	-		7.20 5.40 3 ecta:	4.0 3.2 2.6 = \$ 9.
	MEAD					1	ime				_				RFE		ORDER	CE R OF FI	NISH	
onvert	NO.	b h, 77, Wm. C. 6-15 M 6- 5 Ni 5-30 M 5-23 M 5- 9 M	Keysto McMilla ea§8 sy ild ft ea§8 sy ea§8 ft ea§8 ft		3700 9980 2900 4200 4200	M 291 m 293 m 293 m 293 m 301	1:034 1:003 1:022 1:012 1:023	1:33 <sup>2</sup> 2: 1:31 <sup>1</sup> 2 1:33 <sup>3</sup> 2: 1:31 2 1:32 <sup>4</sup> 2	WM (11- 51 - :034 4 :004 1) :033 1 :001 5 :024 6	. McM 6-42) 7 - 7 - 5 3 8 8 4 4 8 8 8 8	ILLAN Gold-F 10 — 1°°1½ x8 81 1 12 8 89 8 78	JR. (Red-Wh .279 12 5 8211 1 123 1 810 431	2:034 2:034 2:05 2:033 2:021 2:032	5.00 18.80 1.70 17.80 10.40	1980 11 1979 20 (McMJr (McMJr (McMJr (McMJr (McMJr	r—W. 4 2 ) Flying ) Marsi ) Flying ) Real(	McMilla 0 0 6 4 gStone I halsStar gStone Quick Flo Mckey I omMinbo	\$ 7,232 \$ 7,213 Britz M Stead TomMa oydHnv Kahlua	7,213.00 2.00 (2:0 3.00 (2:0 McArthu MyRich IrBill Ex Fr Sundu AndCrm	133 Mea 124 Lsb rMomnt BoxSea AMomnt ist Princ Vcki Elo
	2 Whit- 4-1	br m, 7 Olga B. 6-12 M 6- 1 M 5-22 M 5-15 M 5-11aM	Corrad ea§8 ft ea§9 ft ea§7 ft ea§8 ft ea§7 sy	s Time—Moo, Vienna, OpenF-Monw250ps nw200ps OpenF-Monw250ps nw250ps nw200ps	Airacle Ohio 4000 3400 2900 4000 3200	m 292 m 293 m 30 m 313 m 302	1:004 1:003 1:024 1:032 1:024	1:30 <sup>2</sup> 2 1:30 <sup>2</sup> 2 1:32 <sup>2</sup> 2 1:32 <sup>2</sup> 2 1:32 <sup>4</sup> 2	(9-1 56 - :00 2 :004 7 :032 1 :014 7 :052 3	8 8 1 1 7 7 4 4	Gold-E 10 — 4 33 6 65 1 13 6 °77 2°°21	.270 .54½ ½ 56 12 ½ 813 44½	2:02 2:032 2:042 2:061	32.50 28.60 *2.00 59.10 5.60	1980 18 1979 20 (R.Ros (R.Ros (R.Ros (R.Ros	3 4 1 1 2 Lady 3 Race 4 Lady 5 Vicki 6 BigB	TimeBill ChrisTin	\$ 6,94 \$ 3,009 It WeDo I Armbra Me Cind WeDol ashable	9.00 (2:0 oHappy roUgnda lyGiggle Hppy St Cindy(	032 Me 054 Me Quintro Ambro s Tresie ClairJ iggles
	3 81us 3-1	b g, 77 Robert : 6-13 M 6- 8 M 5-31 M 5-25aN 5-18aN	, Adios S. & Ma ea§9 ft	LC LC	4400 4200 12600 4000 4000	m 282 m 303 m 302 m 311 m 311	1:004 1:004 1:004 1:004 1:023	1:283 2	(5-222 :00 7 :013 2 :01 8 :01 3 :024 5	27-51) - 45 - 8 8 4 4 4° 2 4 5 7 7	Red-W 29 - 33 6 °55 2°xx7 4° 89 4°°55 4°°55	x147dis 821 561 331	2:001 2:001 2:051 2:051 2:021 2:032	24.60 6.90 28.90 *1.40 9.20	1980 13 1979 10 (L.Kei (L.Kei (L.Kei (L.Kei (L.Kei	Profi Profi Floyd Conn Show Conn	2 2 2 2 tLeader	\$ 8,01 \$ 2,09 BlackligBillM Pleasur dyNanS Pleasur	5.00 (2: Bart Bi I Belove rePoint cott Sh rePoint	02 Mea 053 Me gBillM dSkippe LdyNnS adrack BlackBa
qua_	4. Yellow 8-1	ch h, 7 Frank I 6- 8 M 5-31 M 5-25aM 5-18aM 5-14 M	7, Timel Elden Co lea§7 ft lea§8 g lea§7 ft	t LC t nw250ps d qua	4200 12600 4000 3400	m 303 m 302 m 311 m 302 m 312	1:004 1:012 1:004 1:011 1:032	1:31 <sup>3</sup> 2 1:31 <sup>1</sup> 2 1:30 <sup>4</sup> 2 1:31 2 1:34 <sup>2</sup> 2	(5-) 212 2:013 5 2:01 4 2:01 5 2:021 4	- 39 - 6 6 6 1° 1 1° 2 1° 2 4 4	Brown 25 - 24 6 °4 1 1 1 1 1 1 4 3	- Orang 28 7 55½ 1 43 2½ 32¼ 1 11 3⅓ 1nk	7 2:023 2:013 2:012 2:021 2:071	3.90 8.90 5.80 6.50	1980 1979 1: (W.Fah (W.Fah (W.Fah (W.Fah	4 1 3 4 ) Floyo ) Conn ) Show ) Shad ) Shad	Crandel 0 1 2 0 Hnvr B oisseur vUp Lac lrack Ar lrack Si ari DIR	\$ 3,39 \$ 3,81 BigBillM PleasudyNanS rmbroSi	5.00 (2: 1 Belove rePoint cott Sh toney J ngue Fo	021 Me 051 Me dSkippe LdyNn: ladrack staswllE ourMe
	5 Brown 9-2	b g, 7 Beverle 6-18 M 6-12 M 6- 5 M 5-30 M 5-23 M	y A. & leas 6 ft leas 7 ft leas 8 st leas 8 st leas 8 ft	Prederci By Bud D. F i nw3500ci nw3500ci nw3500ci nw425ps t nw400ps t nw2cd	d 2700 d 2700 d 2700 d 2700 4200 4200	m 292 m 294 m 302 m 303 m 293	Fla. 1:00 1:02 1:03 1:034 1:012	1:30 <sup>3</sup> 2 1:33 <sup>2</sup> 2 1:32 2 1:34 <sup>2</sup> 2 1:31 2	(10 19 - 2:004 4 2:023 1 2:021 6 2:042 4 2:001 2	-31-30 -3-1 3 3 3 6 6 6 4 2 2 2 4 4	Blue- 3 4 3 3 7 6 3 2 5 4	521 3 33 10 7121 11 32 31 333	2:011 2:024 2:043 2:044 2:01	3.50 3.70 8.30 21.50	1980 1 1979 (B.Fos (B.Fos (B.Fos (B.Fos	First S Fern Town FrnC Ladi Real	CliffAlb	\$ 4,32 ie EAM Rchmno Wnte Speede ToydHn	Amntum dSpur S rLghtnii rBaron vr Sund	Townf undstPr ng Nigh SndstPr ustPrin
	6 Green 7-2	b g, 74 John L 6-15 M 6- 7 M 5-31 M 5-25aM 5-16 M	Nea§8 f Mea§8 f Mea§9 s Mea§9 f Mea§8 f	t cd	0hio 3700 3700 3900 3400 2900	m 304 m 291 m 294 m 31 m 304	1:034 1:012 1:021 1:023 1:02	1:33 <sup>2</sup> 2 1:31 <sup>1</sup> 2 1:32 <sup>2</sup> 2 1:34 2 1:32 <sup>1</sup> 2	(7- 87- 2:034 3 2:022 6 2:014 9 2:04 4 2:022	28-49) - 21 - 1 3	Blue-07 - 11 - 5 °5 °4 2 2 4 °°1 3 °°3	3 31½ 1½ 34 ½ 11 1½ 12	2:041 2:023 2:023 2:04 2:04 2:024	2.80 3 10.00 *2.00 2 *1.40	1980 1979 2 (B.Zen (B.Zen (B.Zen (B.Zen (B.Zen (B.Zen	8 3 9 2 ) Flyin i) Orip i) Bard i) JJsF	Zendt 0 3 6 3 gStone ahs Dar nnOfAriz erro Fl erro Fl	\$ 5,73 \$ 6,28 Britz I monAlm ona Ju yingGoo lashRog	nahurst Istagadb Ozly Fla Jer Arm	:02 Mea :034 Mea :rMomni :JJsFer :t JJsF shRoger :broVivie
ix	7 Black 5-1	b h, 7 Robert 6- 5 h 5-31 S 5-26 S 5-19 S	7, Keys C. Bea  IfId f  CDE f  CDE f  CDE f	tone Pat- tty, Wash t 3yrStk t Stk t 3yrStk t nw3cd t 3yrStk t nw3cd t 3yrStk	-Anna Vington, 9680 15000 10250 2300	rna—Pa. m 303 m 293 m 283 m 291	1:023 594 573 1:014	1:323 1:293 1:293 1:314	er (12 175 2:024 ( 1:584 4 2:001 8 2:004	2-13-54 6 - 28 - 6 x 5 ( 1 4° 4 3 6 8 2 2 2	Red- 22 - 18 6 6 5 6 6 3 8 8 5 2 3 3	11 814 21 373 11 12	Black 64 642:04 2:013 2:014 2:004	2 41.90 3 8.10 4 6.50 4 28.40	1980 . 1979 1 (R.Bei (R.Bei (R.Bei	7 1 2 2 t) Cour t) Safe t) Stea t) Pats	Murin 1 1 2 0 ntryPrea tySkippi dyCloud Comedia RanchBe ASpring	\$ 4,68 \$ 8,04 er Eve I Count an Ste	12.00 (2 reton0a rgreenB yPrchr eadyRich	:004 Sc :024 Nf k BrtsG eck Sly PatsCor Kash

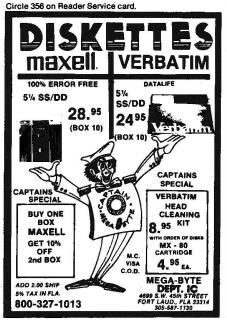
# "When you begin to code your own races, you may find it simpler to use a similar table and fill in the blanks as you go along."

Race #		ate of Ra	ce/	Trac	¢					
Post No.	Sum of Last 3 Finishes	RAN	Sum of Last K 4 Times	RANK	Sum of Best 4 Finishes		KICK	NO. OF RACES	MONEY WON	N
- 1	I I	I I	I I	Ĭ I	I I	I I	I I	I I	I	I
2	I	I I	I I	I I	I I	I I	I I	I I	I	I
3	I I	I I	I I	I I	I I	I I	I I	I I	I I	I I
4	I I	I I	I I	I I	I I	I I	I I	I I	I I	I I
5	I I	I I	I I	I I	I I	I I	I I	I I	I I	I I
6	I I	I I	I I	I I	I I	I I	I I	I I	I I	I I
7	I I	I I	I I	I I	I I	I	I I	I I	I I	I I
8	I .	I I	I I	I I	I I	I I	I I	I I	I I	I I
9	I I	I I	I I	I I	I I	I I	I I	I	I I	I I

Note: Ignore extra post positions if fewer horses than nine are entered in the race. Only those variables whose headings are in capital letters will be keyed into the program.

Figure 4. Sample race coding form.





smallest sum) is assigned the lowest rank number. Check the examples provided for assigning ranks when scores are tied.

Note: To assist you, the calculations for the race in Figure 2 have been provided in Table 1. When you begin to code your own races, you may find it simpler to use a similar table and fill in the blanks as you go along. This will make keying in the data easier as well. A prototype form for this purpose is provided in Figure 4.

2) Sum of the last four times. Add the finish times for the four most recent codable races for each horse. As mentioned earlier, converting fifths of a second to tenths and expressing each time as a deviation from 2 minutes will make this easier for you. Any number under 2 minutes should be used as a negative time. Examples of time conversions include:



Computer Products



#### Letter Quality Printer by DTC

Print speeds up to 32 CPS, 48K buffer, proportional spacing, Diablo 1640/1650/630 compatible protocol. Comes with printwheel, ribbon and users manual. Serial, parellel, and IEEE 488 interfaces standard.

PRD-11300	380Z printer	\$1295.00
PRA-11000	Tractor option	\$169.95
PRA-12000	Cut Sheet Feeder	\$699.95
CABLE Ple	ase specify	\$50.00

#### Okidata We Can Beat Any Price!!

Inexpensive printers.	highly	reliable,	industrial	quality
PRM-43082	Oki 82A	120 CPS	132 col	CALL
PRM-43083	Oki 83A	120 CPS	233 col	CALL
PRM-43084	Oki 84 2	00 CPS p	arallel	CALL
PRM-43085	Oki 84 2	00 CPS se	erial w/2K _	CALL

#### NEW! Okidata 92 & 93

160 CPS standard printing, correspondence quality printing, dot-addressable Graphics, and alternate downline loadable character sets

PRM-43092	ML92 parallel	CALL
PRM-43093	ML93 parallel	CALL
PRM-43192	ML92 serial	CALL
PRM-43193	ML93 serial	CALL
PRA-43092	ML92 tractor	CALL

#### Gemini Printers by Star Micronics

Economically priced, high quality, Epsoncompatible 100 CPS, 9 x 9 dot matrix, 2.3K buffer, friction & tractor feed, bit-image Graphics.

PRM-66010	Gemini 10 (	10" carriage)	\$329.95
PRM-66015	Gemini 15 (	15" carriage)	\$529.95
PRA-66200	Gemini seria	I board	\$85.00

#### Printer Interface Card & Cable for Apple II

Interfaces any Centronics parallel printer to Apple

#### IOP-2100A Apple card & cable \_

#### Microbuffers

#### by Practical Peripherals

Available in Epson, Apple, and in-line versions both serial and parallel.

IOP-2510A	Inline, 64K parallel	\$339.95
IOP-2530A	Inline, 64K serial	\$339.95
IOP-2540A	Epson parallel 16K	\$159.95
IOP-2550A	Epson serial 8K	\$159.95
IOP-2570A	Apple parallel 32K _	\$289.95
IOP-2590A	Apple serial 32K	\$289.95

#### Grappler Plus by Orange Micro

Latest version of the popular Apple parallel printer interface with Graphics

IOP-2300A	Grappler+	\$139.95

#### NEW! CP/M® 3.0 PLUS Card for Apple by ALS

The most powerful CP/M card available 6MHz Z-80B, additional 64K of RAM, Graphics, full

CP/M 2.2 compatibility.	
CPX-62810A	\$359.95

#### ALS Z-Card for Apple II

Z-80 card with CP/M 2.2, like Softcard. CPX-62800A \$159.95

#### 16K RAM Card for Apple II

Expand your Apple II to 64K, use as language card, full one year warranty. MEX-16700A Save up to \$100 \_ \$49.95

#### 80 Column Apple Card

80 column x 25 line video board for Apple II or II+ 7 x 9 matrix characxters with true descenders, shift key selectable, upper and lower case, inverse video, 40/80 column operation switchable from keyboard. DOS, Pascal, and CP/M compatible.

IOV-2500A	80 column card	\$149.95
IOV-2455A	Pre-boot disk for above	\$29.95

#### Super Diskette Bargain

From a major manufacturer, now available at a new low price. Single sided, certified double density, packaged in a durable plastic library case; perfect for Apple. Price is good only while our supply lasts! MMD-5121003 Box of ten

#### Video Monitors by USI International

The "Cadillac" of video monitors. 20MHz video bandwidth, 1000 lines resolution.

VDM-740920	9" Green	\$129.95
VDM-740910	9" Amber	\$149.95
VDM-741220	12" Green	\$159.95
VDM-741210	12" Amber	\$179.95

#### Video Monitors - Best Buy

20 MHz, 1000 lines resolution. We have priced these so low the manufacturer will not let us advertise their name!

VDM-750920	9" Green	\$99.95
VDM-750910	9" Amber	\$129.95
VDM-750910	12" Green	\$129.95
VDM-751210	12" Amber	\$139.95

#### Taxan RGB Color Monitors

18 MHz, choi	ce of medium or super hi-res	
VDC-821210	RGB Vision-1	\$399.95
VDC-821230	RGB Vision-III	\$699.95
VDA-821200	RGB card & cable	\$129.95
VDA-821220	Apple III cable	\$19.95

#### Zenith Hi-Res 12" Green

15 MHz. switchable 40 or 80 columns. VDM-201201 List price \$189.95 \_ \$114.95

#### Transpak by SSM

Full feature communication software packages with either 300 or 1200 baud modem. Also includes free or reduced-fee introductory packages for The Source, Dow Jones, and Dialog.

IOM-2431A	Transpak 1, 300 baud \$388.00
	Transpak 2, 300 baud\$448.00
	Transpak 3, 300 baud \$695.00
	Transpak 2+, 1200 baud \$995.00
	Transpak 3+, 1200 baud \$1095.00
	300b ModemCard \$299 95

#### Verbatim Optima® Diskettes

These are the absolute ultimate in quality, there are none better! packaged in versatile Disk Bank storage boxes. 51/4" SS DD soft sector w/hub rings. (boxes of 10 only)

MD-5120102	\$67.95

#### Plexiglass Disk Tub

Convenient storage for up to 75 diskettes. MMA-505 51/4" flip file \_ \$21.95

#### Disk Drive for Apple

All the capabilities of the Apple brand drives at a fraction of the cost. Totally DOS, Pascal and CP/N compatible.

MSM-123200	Drive with cable	\$249.95
MSM-123100	Controller	\$99.95
IOD-2250A F	falf height Teac	\$299.95

#### Kraft Systems Joystick

Dual mode - spring return or free floating, full onevear warranty.

#### SYA-1513A Apple joystick \_

#### System Saver by Kensington

Cooling fan, surge suppressor, and dual switched outlets; clips onto the side of your Apple II/+/e SYA-1520A



#### Vista V1200 6 Megabyte Subsystem

Lowest priced 6 Megabyte system for Apple; uses a floppy cartridge, allowing you to keep duplicates of your valuable data. Accesses as fast as a Winchester. CP/M, Pascal, DOS patches included. MSM-351200 V1200 w/controller \_

#### Vista Quartet

Dual low profile slimline 51/4" drives give you the capacity or 4 standard Apple floppies. Boots and runs all Apple software. With controller.

MSM-354000

\$699.00

We accept cash, checks, credit cards, or Purchase Orders from qualified firms & institutuions. Minimum prepaid order \$15.00 California residents add 61/2% tax. Export customers outside the US or Canada please add 10% to all prices. **Prices and availibility subject to change without notice.** Shipping & handling charges via UPS Ground 50¢/lb. UPS Air \$1.00/lb. Minimum charge \$3.00

#### Place Orders Toll Free

Continental U.S. 800-421-5500

Inside California 800-262-1710

For Technical Inquiries or Customer Service call: 213-973-7707



4901 W. Rosecrans, Hawthorne, CA 90250

#### "All you need do now is run the program and enter the information for each post position."

Race #		Da	te o	f Race	·			Trac	k					0			
Post No.	====	Sum of Last 3 Finishes		RANK		Sum of Last 4 Times		RANI		Sum of Best 4 Finishes	]	RANK	KICK		O. OF RACES IUN IN YEAR		ONEY WON
1	I	17	I I	9	I	6.6	I	6	I	16	I	8	I I -7	I I	14	I I	14225 I
2	I I	8	I I	3	I I	.5.2	I I	4	I I	6	I I	2	I I 0.5	I I	15	I I	21433 I
3	I I	13.5	I I	5	I I	29.6	I I	9	I I	18	I I	9	I I 0.75	I I	14	I I	13050 I
4	I I	7	I I	1.5	I I	2.4	I I	3	I I	8	I I	4	I I -0.5	I I	21	I I	14130 I
5	I I	7	I	1.5	I	1.4	I I	1	I I	8	I	4	I I 1.75	I I	8	I I	7445 I
6	I I	14	I	6.5	I	2.0	I I	2	I I	15	I	6.5	I I 0.00	I I	18	I I	21434 I
7	I I	9	I	4	I I	9.2	I I	7	I I	8	I I	4	I I 3.50	I I	7	I I	4887 I
8	I I	16	I I	8	I I	17.6	I I	8	I I	5	I I	1	I I -2.0	I I	6	I I	5950 I
9	I I	14	I I	6.5	I I	5.8	I I	5	I I	15	I I	6.5	I I 1.50	I I	12	I I	9690 I

Predicted Finish Scores: Post 1 = 5.645; Post 2 = 3.353; Post 3 = 5.434; Post 4 = 4.093; Post 5 = 2.928; Post 6 = 4.602; Post 7 = 5.396; Post 8 = 6.162; Post 9 = 6.267

Table 1. Calculations for seventh race.

Circle 350 on Reader Service card

#### A MUST PROGRAM FOR APPLE USERS

THE ORIGINAL REMINDER CALENDAR

IT'S AN ELECTRONIC DATE BOOK AND MONTHLY PLANNER! IT REMINDS YOU OF YOUR APPOINTMENTS, MEETINGS, EVENTS, AND SPECIAL DATES ALL AUTOMATICALLY, AND IN JUST SECONDS, YOU ENTER YOUR OWN DATES IN JUST A FEW SECONDS TOO! HOLIDAYS ARE ALREADY IN, AND IT WILL TELL YOU THE WEEK DAY FOR ANY FUTURE DATE IN LESS THAN A SECOND. PERFECT FOR BUSINESSMEN, STUDENTS, EVEN SCHOOL KIDS AND HOUSEWIVES WILL USE IT. YOU'LL ENJOY USING IT EVERY DAY OF THE YEAR! NO PROGRAMING KNOWLEDGE REGUIRED. DOES REGUIRE 48K OF MEMORY AND 3.3 DISK DRIVE. AND 3.3 DISK DRIVE.



Send \$24.95 to: 'CALENDAR' P.D.BOX 5701 FOREST PARK BRANCH DAYTON, OHIO 45405 (ADD \$1.00 FOR COD)

Circle 367 on Reader Service card.

## six-year warranteed **DISKETTES!**

\$18.95/box (10) with FREE library case!

5%" single-side, single-density; double-density add \$2/box. 8" disks comparably priced. Add \$2 per order shipping. *In Illinois add 6% sales tax.* Immediate shipment on VISA, Master Card or Money Order; Add 14 days for personal checks.

V/SA

CALL TOLL FREE (800) 222-1248 In Illinois Call (312) 882-8315

Call for our volume discount price!

Box 941005, Schaumburg IL 60194

 $2:05^2 = 5.4$ 

 $2:17^1 = 17.2$ 

 $1:58^1 = -1.8$ 

 $1:59^4 = -0.2$ 

1:57 = -3.0

When ranking horses on this variable, the horse with the lowest total time receives the lowest (smallest) rank.

3) Sum of best four finish positions. Add the four best (lowest) finish positions for each horse—again, only from codable races. Place the horses in rank order by assigning the lowest rank to the horse with the smallest

4) Kick. This number represents the number of lengths gained on or lost to the race leader between the stretch and the finish line in the horse's most recent race. Lengths behind the leader are shown as the small number written after the horse's position at the stretch and finish. If, at either of

#### Win Percentage Adjustments

The win percentages, variable AV(I), in lines 370-460 of the program represent appropriate figures for Windsor Raceway at the time the program was developed. However, such figures will vary from track to track and, to a lesser degree, from season to season at the same track. Therefore, to increase the accuracy of the program at your primary track, these figures should be adjusted each racing season. Quite often the percentages of wins from each post position are reported routinely in the racing form.

The proper means of calculating this figure for each post position is as follows:

- 1) Record the number of starts during the season from each post.
- 2) Record the number of wins during the season for each post.
- 3) Divide the result of step 2 by the result of step 1 as. . . .

number of wins number of starts

4) Multiply the result by 100.

Thus, if the result from step 3 is .256, when we multiply this by 100 we obtain a result of 25.6 (25.6 percent). This must be done separately for each post position. For example, if the maximum number of horses that your track allows in a race is nine, then you should end up with nine win percentage figures.

Next, after loading the program, type LIST 370-460. Change each of the Windsor win percentages to the new ones that you just calculated. Be certain, however, to add them in the same fashion as they were written in your program master-25.6, not 25.6 percent or .256.

If you must calculate the above figures by hand (if they are not available in the form), you may have luck requesting the information from your local track secretary. If neither of these sources can supply the necessary figures (that is, either the complete win percentages or the wins and starts from each post position), three options remain:

- 1) Use the figures that are on the master program. This will reduce the accuracy of the system, but it will effectively weight positions 1-5 higher than 6-9, which is generally appropriate.
- 2) Scan through some current books on harness racing. Since this tends to be a relatively important factor in most handicapping approaches, you may find one or more sources that list U.S. average win percentages for each post position.
- 3) Obtain forms for the previous season and calculate the statistics from scratch. You will have to count the number of starts and wins from each position by hand. Although much more time-consuming than the first two options, accuracy will be enhanced.

If these figures are published routinely in the form, be very certain that they are calculated as shown above. Occasionally they will be calculated by:

- a) Recording the number of wins from each post position.
- b) Recording the total number of races run, regardless of post.
- c) Dividing as:

number of wins number of races

4) Multiplying the result by 100 to obtain a percentage for each post.

Note that the difference occurs in step 2. Although this approach may appear correct, the error is found in the fact that there will be more races run with seven or more horses than with nine horses, for example. Let's create a hypothetical case. Let's say that at track Z there were 100 five-horse races, 100 seven-horse races, and 100 nine-horse races, for a total of 300 races during the season. Furthermore, let us assume that:

#### 5-Horse 7-Horse 9-Horse Wins In... Races Races Races Total From . . 10 10 30 Post 5 10 10 10 20 Post 7 Post 9

First, let's perform the calculations the correct way. For post 5 this is:

number of wins  $(30) \times 100 = 10.0 \text{ (or } 10\%)$ number of starts (300)

For post 7 this is:

number of wins  $(20) \times 100 = 10.0 \text{ (or } 10\%)$ number of starts (200)

For post 9 this is:

number of wins  $(10) \times 100 = 10.0 \text{ (or } 10\%)$ number of starts (100)

The incorrect way for post 5 would yield:

<u>number of wins (30)</u>  $\times$  100 = 10.0 (or 10%) total races

correct

For post 7 this would be:

number of wins  $(20) \times 100 = 6.67 \text{ (or } 6.67 \%)$ total races

3.33% too low

For post 9 this would be:

number of wins  $(10) \times 100 = 3.33 \text{ (or } 3.33\%)$ (300)total races

6.67% too low

As I'm sure you can see, the latter procedure for calculating win percentages penalizes all horses running from post 7 or 9 simply because there are more races where at least five horses are entered than there are races in which at least seven or nine horses are entered. These figures in our example would be 300, 200 and 100 races, respectively.

#### PIRACY PRUF

#### A NEW CONCEPT IN DISK PROTECTION

PIRACY PRUF stops all copy programs now available. It protects every disk differently with billions of possible combinations of coding and formatting—the only way possible to guard against copy parameters. Other systems protect disks identically. For example, one easily found nibble copy parameter will copy any disk protected by the most widely advertised disk protection program—one which claims to make disks, "uncopyable." Should you use a system which protects disks identically, parameters can be published to copy your programs. PIRACY PRUF protects against this.

PIRACY PRUF Lets You:

· Add a disk checking routine to your programs,-Broken programs will not run-Stops hard break boards.

Encrypt basic programs and convert them to unlistable binary files which can be BRUN. These files will only decode & run themselves on a protected disk.

 Store catalog on track 35 (a track not normally used)

- Erase memory and reboot if program execution stops
- Erase memory and reboot on Reset Clear keyboard to make programs unstoppable which begin with onerr's
- Read and Write between normal and protected disks from within your proaram
- Scan source disk's VTOC for maximum speed
- Personalize disk with name of purchaser
- Stop keyboard entry of DOS com-
- · Alter DOS commands and error messages
- Decrease disk access time by as much as 50%
- Autorun Applesoft programs
- define hello file type (Exec, Binary,
- Require the Autostart ROM
- Can support 14 drives

PIRACY PRUF leaves all sectors usable and supports the DOS INIT command to allow your program to create protected data disks for data expansion.

PIRACY PRUF provides you with easy to use state of the art protection, a back-up copy and a complete manual.

PIRACY PRUF requires 48K, Applesoft, and two DOS 3.3 drives. Protected disks require 48K Apple II w/DOS 3.3 or Apple III in emulation mode. I le compatible.

The price is \$250. Our PASCAL version is \$375. N.Y.S. Residents add sales tax. Send check or money order or for C.O.D. call collect 914-576-6738

#### KANE COMPUTING

184 Pine Brook Blvd. New Rochelle N.Y. 10804

Apple is a trademark of Apple Computer Inc.

	Da	te c	of Race	:			Trac	k							<del></del>	*	
	Sum of Last 3 Finishes						RANK	[	Sum of Best 4 Finishes	17	RANK	KICK				MONEY WO	
I I	11	I I	2.5	I I	11.8	I I	4	I I	10	I I	2.5	I I 1.50	I I	11	I I	7232	
I I	11	I I	2.5	I I	10.6	I I	3	I I	11	I I	5	I I -1.5	I I	18	I I	6944	]
I I	17	I	7	I I	18.2	I I	7	I I	11	I	5	I I 4.25	I I	13	I I	8011	]
I I	12	I I	4.5	I I	7.8	I I	2	I I	13	I I	7	I I 1.50	I I	4	Į Į	3398	]
I I	15	I I	6	I I	13.4	I I	5.5	I I	10	I I	2.5	I I25	I I	10	I I	4320	]
I	10	I I	1	I I	13.4	I I	5.5	I I	6	I I	1	I I 1.50	I I	8	I I	5730	I I
I I	12	I I	4.5	I I	5.8	I I	1	I I	11	I I	5	I I – 12.75	I I	7	I I	4681	I
	I I I I	Sum of Last 3 Finishes  I	Sum of Last 3 Finishes  I I I I 11 I	Sum of Last   3 Finishes   RANK   I	Sum of Last   3 Finishes   RANK     I	3 Finishes   RANK   4 Times     I	Sum of Last 3 Finishes         Sum of Last 4 Times           I 1 11 I 2.5 I 11.8 I 11.8 I 11 I 11 I 2.5 I 10.6 I 11.8 I 11 I 11 I 12.5 I 10.6 I 11 I 11 I 12 I 1 I 18.2 I I I 1 I 1 I 1 I 1 I 1 I 1 I 1 I 1 I	Sum of Last 3 Finishes         Sum of Last 4 Times         RANK 4 Times         RANK           I 1 11 I 2.5 I 11.8 I 4           I 11 I 2.5 I 10.6 I 3           I 1 17 I 18.2 I 7           I 1 17 I 7 I 18.2 I 7           I 1 1 1 1 1 1 1 1 1 1 1 1 1 1 1 1 1 1 1	Sum of Last 3 Finishes         RANK         4 Times 4 Times         RANK           I 1 11         I 2.5 I 11.8         I 4 I I I I I I I I I I I I I I I I I I	Sum of Last 3 Finishes         RANK         4 Times 4 Times         RANK         4 Finishes           I 1 1 1 I 2.5 I 1 11.8 I 4 I 10           I 1 11 I 2.5 I 10.6 I 3 I 11           I 1 17 I 1 18.2 I 1 11           I 17 I 7 I 18.2 I 7 I 11           I 1 1 1 1 1 1 1 1 1 1 1 1 1 1 1 1 1 1 1	Sum of Last 3 Finishes         Sum of Last 4 Times         RANK 4 Finishes           I 1 11 I 2.5 I 11.8 I 4 I 10 I         I 1 I 10 I           I 1 11 I 2.5 I 11.8 I 4 I 10 I         I I I I I I I I I I I I I I I I I I I	Sum of Last 3 Finishes         Sum of Last 4 Times         RANK 4 Finishes         RANK 4 Finishes         RANK           I 1 11 I 2.5 I 11.8 I 4 I 10 I 2.5         I 11.8 I 4 I 10 I 2.5         I 1 1 I 5         I 1 I 5           I 1 11 I 2.5 I 10.6 I 3 I 11 I 5         I 1 I 5         I 1 I 5         I 1 I 5           I 1 17 I 7 I 18.2 I 7 I 11 I 5         I 7 I 11 I 5         I 7 I 11 I 5           I 1 12 I 4.5 I 7.8 I 2 I 13 I 7         I 1 1 1 2.5         I 1 1 2.5           I 1 15 I 6 I 13.4 I 5.5 I 10 I 2.5         I 1 1 1 2.5         I 1 1 1 3.4	Sum of Last 3 Finishes         RANK         4 Times         RANK         4 Finishes         RANK         KICK           I 1 11         I 2.5 I 11.8         I 4 I 10         I 2.5 I 1.50           I 1 11         I 2.5 I 10.6         I 3 I 11         I 5 I -1.5           I 1 17         I 7 I 18.2         I 7 I 11         I 5 I 4.25           I 1 12         I 4.5 I 7.8         I 2 I 13         I 7 I 15.0           I 1 15         I 6 I 13.4         I 5.5 I 10         I 2.5 I25           I 1 1 1 1 1 1.50         I 1 1 I 1 1.50         I 1 1 I 1.50	Sum of Last 3 Finishes         Sum of Last RANK         4 Times         RANK         4 Finishes         RANK         K I A I I I I I I I I I I I I I I I I I	Sum of Last 3 Finishes         RANK         4 Times         RANK         4 Finishes         RANK         KICK RUN IN YEA           I         1	Sum of Last 3 Finishes         RANK         4 Times         RANK         4 Finishes         RANK         KICK RUN IN YEAR           I 1 11         I 2.5 I 11.8         I 4 I 10         I 2.5 I 1.50 I 11         I 1 I I I I I I I I I I I I I I I I I I	Sum of Last 3 Finishes         Sum of Last 4 Times         RANK         4 Times 4 THIS YEAR           I         1         I         I         1

Predicted Finish Scores: Post 1 = 3.394; Post 2 = 4.518; Post 3 = 4.838; Post 4 = 3.582; Post 5 = 4.474; Post 6 = 4.051; Post 7 = 5.098

Table 2. Calculations for sixth race.



these times, the horse was the leader (indicated by a large 1), then the small number after the 1 is the number of lengths he lead by.

For all horses other than the leader at the stretch or the winner, kick is simply the number of lengths gained on or lost to the leader, as follows:

S	tretch	Finish	Calculation
	$3^{5}$	35	5 - 5 = 0
	47	$5^{12}$	7 - 12 = -5
	$2^{3}$	$2^{1-1/2}$	3 - 1.5 = 1.5

For the leader at the stretch who did not win (for example,  $1^3$   $2^2$ ) kick is equal to the total lengths lost. In this case he lost his original three-length lead plus two more lengths for an answer of -5.

For a horse who won, but did not lead in the stretch (for example, 3<sup>3</sup> 1<sup>4</sup>), kick is equal to the total lengths gained—in this case, 3 plus 4, or 7.

For a horse who both led in the stretch and won, kick is equal to the number of lengths that he increased his lead (for example,  $1^1 1^2 = 1$ ). If he did not improve his lead or it even decreased (yet he still won), score his kick as 0. We do not wish to penalize a horse/driver for running a judicious race. A win by ten lengths and a win by a nose both achieve the same result.

Finally, whenever lengths are indi-


## 3 TIMES THE EXCITEMENT

FROM

#### AVANT-GARDE CREATIONS, INC.


#### HI-RES COMPUTER GOLF 2

#### LAZER MAZE



#### YOU AGAINST THE CLOCK


You are suddenly thrust into a huge arena filled with mirrors. Then you're given a laser pistol and told to keep a sharp eye on the numerous reflective shields. Somewhere else in the arena is your opponent. You're pitted against time as you calculate your shot. Once fired, the colorful laser beam bounces from one mirror to the next. Did you aim correctly? Were you fast enough? Or did you only give away your position, opening you to attack from your opponent -- LAZER MAZE. Available for your Apple<sup>TM</sup>, Atari<sup>TM</sup>, Vic 20<sup>TM</sup>, Commodore<sup>TM</sup>, IBM PC<sup>TM</sup> or TI-99<sup>TM</sup> computer. \$29.95



#### BETTER THAN THE REAL THING

Who needs rain and sore feet? This golf game allows you to sit back and enjoy all the excitement and skill of pro-courses while actually improving your real golf game. The three courses are taken from existing sites. The fairways are true-to-scale. There are lakes, trees, sand traps and roughs. The greens are even contoured! And there is a variable wind factor. You select your clubs just as you would in a real game and you control your own swing. (Auto-swing selection can also be used.) Watch for additional Pro Courses disks to expand this program. So why just stand there? Get seated and start to enjoy! HI-RES COMPUTER GOLF 2 -- even better than before. Available for your **NEW \$34.95** Apple<sup>TM</sup>.

## TRIPLE ARCADE INSANITY



#### **3 COMPLETE GAMES**

Alien Onslaught, Galactic Conquerors and Andromeda Blitz . . . each more difficult than the last. You must destroy the aliens at all levels but beware, it can take up to six direct hits to eliminate them. Fire in multiple directions as you control your craft through space. Joystick, paddles, or keyboard controls allow you to command at will. Can you handle this trilogy of high speed, hires arcade games? TRIPLE ARCADE INSANITY. Available now for your Apple<sup>TM</sup>.

#### NOW AVAILABLE AT YOUR LOCAL COMPUTER STORE

and by calling AVANT-GARDE CREATIONS, INC. at (503) 345-3043

 $\star$  ASK YOUR DEALER TO SHOW YOU THE ENTIRE AVANT-GARDE CATALOG  $\star$ 

AVANT-GARDE CREATIONS, INC., P.O. Box 30160, Eugene, Oregon 97403

#### Program listing.

10	REM TO BE CORRECT FOR YOUR T	O THEN PRINT "<< CANNOT WIN
2.01	RACK, BE CERTAIN TO CHANGE AV VARIABLES TO APPROPRIATE POSITION WIN PERCENTAGES	MONEY WITHOUT RACING >>": FOR PA = 1 TO 2000: NEXT PA: GOTO 310
20 30	REM 'AV' VARIABLES ARE IN LI NES 370-460 REM *******************	360 ON I GOTO 370,380,390,400,41 0,420,430,440,450,460
40	**** REM (C) DR. STEVEN SCHWARTZ,	370 AV(I) = 15.8: GOTD 470: REM PP #1 380 AV(I) = 12.9: GOTO 470: REM
50	1982 REM ************************************	PP #2 390 AV(I) = 13.6: BDTD 470: REM
60	**** GOSUB 1480	PP #3 400 AV(I) = 14.0: GDTD 470: REM
70 80	CLEAR . HOME : PRINT : INVERSE : HTAB	PP #4 410 AV(I) = 16.3: GOTO 470: REM
	8: PRINT "HARNESS RACE HANDI CAPPER"	PP #5 420 AV(I) = 9.9: GOTO 470: REM P
90	VTAB 4: PRINT " (C) STEVEN A . SCHWARTZ, PH.D., 1982 ":	P #6 430 AV(I) = 8.4: GDTG 470: REM P
100		P #7 440 AV(I) = 6.5: GOTO 470: REM P
110	ONS (Y/N)? ";: GET A\$: IF A\$ = "Y" THEN BOSUB 720	P #8 450 AV(I) = 3.9: GOTO 470: REM P
110		P #9 460 AV(I) = 0.0: REM PP #10
	K(10),Z(10),AV(10),R3F(10),R 4T(10),ZR(10),ZK(10),RB4F(10 ),RB0(10),PP(10),FINISH(10)	NO PP #10 AT WINDSOR RACEWAY ; HENCE, NO WEIGHT
130 140	CLEAR	470 IF R80(I) < > 0 THEN 490 480 MNR(I) = 0: GDTO 500
150	PRINT : PRINT : PRINT PRINT " ENTER '99' WHEN A	490 MNR(I) = MD(I) / RB0(I) 500 SK = SK + K(I):SR = SR + MNR(
160	SKED FOR RACE" PRINT " NUMBER TO END	I):SS = SS + K(I) ^ 2:S2 = S 2 + MNR(I) ^ 2:KICK(I) = K(I ):Z(I) = MNR(I)
170	PROGRAM.": PRINT : PRINT INPUT "RACE NUMBER: ";X\$:RC = VAL (X\$): IF R	510 NEXT I 520 MK = SK / N
180	C = 99 THEN 700 INPUT "DATE OF RACE:	530 M2 = MK ^ 2 540 QK = SQR ( ABS ((SS - N * M2
	";DT\$: INPUT "NAME OF TRA" CK: ";TR\$	) / (N - 1.0))) 550 R = SR / N
190	INPUT "# OF HORSES IN RACE: "; X*: N = VAL (X*): IF N >	560 R2 = R ^ 2 570 QR = SQR ( ABS ((S2 - N * R2
	10 OR N < 2 THEN PRINT "<< MAXIMUM HORSES = 10 >>": GOTO	) / (N - 1.0))) 580 FOR J = 1 TO N
200	190 FOR I = 1 TO N	590 ZK(J) = (KICK(J) - MK) / QK 600 IF QR < > 0 THEN 620
210	HOME : PRINT : PRINT "INPUT INFORMATION FOR HORSE #";I	610 ZR(J) = 0: GOTO 630 620 ZR(J) = (Z(J) - R) / QR
220	PRINT "==== ===============================	630 FINISH(J) = 4.719629 + AV(J) * (1419352) + R3F(J) * (.1 171093) + R4T(J) * (.1521627
230	VTAB 5: PRINT "1. POST POSIT ION *********** "; I: PP(I	) + ZR(J) * (305517) + Z K(J) * (2700057) + RB4F(
240	) = I VTAB 6: HTAB 1: CALL - 958: INPUT "2. RANK SUM OF LAST	J) * (.0814399) 640 NEXT J
	3 FINISHES ? "; X\$:R3F(I) = VAL (X\$)	650 TB = INT ((40 - LEN (DT\$ + " + TR\$)) / 2) + 1
250	IF R3F(I) < 1 OR R3F(I) > N THEN PRINT "<< MUST BE BETWEEN 1	660 HOME : PRINT TAB( TB)TR\$;" ";DT\$: PRINT : PRINT "**PR
	AND ";N;" >>": FOR PA = 1 TO 2000: NEXT PA; GOTO 240	EDICTED FINISH POSITION - RA CE ";RC;"**": PRINT : PRINT
260	VTAB 7: HTAB 1: CALL - 958: INPUT "3. RANK SUM OF LAST	670 GDSUB 1700
270	4 TIMES ? ";X\$:R4T(I) = VAL (X\$)	680 VTAB 24: HTAB 8: INVERSE : PRINT "PRESS ANY KEY TO CONTINUE";
270	<pre>IF R4T(I) &lt; 1 OR R4T(I) &gt; N THEN PRINT "&lt;&lt; MUST BE BETWEEN 1 AND ";N:" &gt;&gt;": FOR PA = 1 TQ</pre>	: GET A#: NORMAL 690 HOME : GOTO 130 700 HOME : VTAB 12: PRINT "*****
280	2000: NEXT PA: GOTO 260 VTAB 8: HTAB 1: CALL - 958;	***** END OF PROGRAM ****  ******
	INPUT "4. RANK SUM OF BEST 4 FINISHES ? ":X\$:RB4F(I) =	710 END 720 REM INSTRUCTIONS
290	VAL (X\$)	730 HOME : PRINT 740 PRINT " THIS PROGRAM AND TH
	N THEN PRINT "<< MUST BE BE TWEEN 1 AND ";N;" >>": FOR P	E EQUATION USED TO" 750 PRINT "PREDICT FINISH POSITI
	A = 1 TO 2000: NEXT PA: GOTO 280	ONS ARE THE RESULT" 760 PRINT "OF EXHAUSTIVE STATIST
300	VTAB 9: HTAB 1: CALL - 958: INPUT "5. KICK IN LAST RACE	ICAL ANALYSES OF A" 770 PRINT "SEASON'S RACES AT THE
740	? //:X\$:K(I) = VAL (X\$)	WINDSOR RACEWAY" 780 PRINT "(WINDSOR, ONTARID). A
310	: INPUT "6. RACES RUN THIS Y	LL INFORMATION IN-" 790 PRINT "CLUDED ON THE RACING
320	EAR ? ";X\$:R80(I) = VAL (X\$) IF R80(I) < 0 THEN PRINT "<	FORM WAS EXAMINED"  BOO PRINT "FOR USE AS PREDICTOR
520	<pre></pre>	(INDEPENDENT)" 810 PRINT "VARIABLES. A SUBSET O
330	FA: GOTO 310 VTAB 11: HTAB 1: CALL - 958	F SIX OF THE MOST"  820 PRINT "POWERFUL PREDICTORS W  AS CHOSEN THROUGH"
200	: INPUT "7. MONEY WON THIS Y EAR ? ";X\$:MO(I) = VAL	AS CHUSEN THROUGH"  B30 PRINT "THE STATISTICAL TECHN  IQUE OF MULTIPLE"
340	(X\$)  IF MO(I) < 0 THEN PRINT "<<	840 PRINT "LINEAR REGRESSION AND IS PRESENTED IN"
45	MINIMUM POSSIBLE IS ZERO (O ) >>": FOR PA = 1 TO 2000: NEXT	850 PRINT "THIS PROGRAM." 860 PRINT : PRINT " DVER A SEAS
350	PA: GOTO 330	ON'S RACING, THIS EQUATION" B70 PRINT "SHOWED A PROFIT OF 20

Listing continued.

ON'S RACING. THIS EQUATION' "SHOWED A PROFIT OF 20 cated as a neck, nose, etc., count the number of lengths as 0. For example,  $3^7 2^{ns} 7 - 0 = 7$ . If no lengths were recorded (horse distanced or did not finish), record kick as -10.

5) Races run this year. Enter the number of races run by the horse in the current year.

6) Money won this year. Record the number of dollars won during the current year. However, for this and the previous variable, if this is the beginning of the racing year for a given horse (that is, the horse's first race of the year), you may substitute last year's figures. If you make this substitution, be *certain* that both figures come from the same racing year!

#### Adjustments to the Computer Program

One of the internal program variables concerns win percentage for each post position. To be correct for your track, consult the sidebar for a nine to ten line program modification. This update should be made at least once a year.

#### The Results

All you need do now is run the program and enter the information for each post position. After the last data item has been entered, the program will pause, perform the necessary calculations, and then generate the predicted finish scores sorted from first to last. Results are printed on your screen in the following manner:

	S 5/23/81
VISH PO	SITION—RACE 3
<b>POST</b>	FINISH SCORE
5	3.05238154
1	3.28356012
2	3.49912041
4	3.98590018
3	4.56078723
	NISH PO POST 5 1 2 4

#### Calculation Practice

To get used to the method, work through the first example (Figure 2 and Table 1) and familiarize yourself with the calculation and adjustment methods. An additional sample race has been included for more practice (Figure 3). Although all necessary calculations are shown in Table 2, don't look at it until you have first tried it on your own and have run the figures through the program.

#### On Betting

Although tempting, we suggest that you do *not* bet the top three picks of the system as a Trifecta/Traitor combination—that is, the bet where you are asked to pick the win, place and show horses in a race. Even though you will often find that two of the system's top three picks are within the money winners, you will seldom find all three. Perhaps this accounts for the generally large pay-offs in Trifectas—they are difficult to predict.

Perfecta, Exacta, Exactor and Quinella bets (win/place combinations in a single race), on the other hand, seem to be quite acceptable with the system. As an example, the system successfully selected the Perfecta combination (Figure 3 and Table 2) in order for a pay-off of \$92 on a \$2 bet! (Note: both races included in this article were selected at random from a Meadows racing program.)

The 20 percent long-run profit mentioned in the program (which was initially achieved by the system) was obtained by consistently betting the system's top pick to win. We suggest that you try the system out at home a bit before venturing out to the track and the betting windows. Purchase forms for a few days, code all bettable races (see the program for additional tips), and check the next day's paper for the results. When you're ready, bet the system...don't play hunches! (If your hunches were that accurate, you wouldn't need a system, now would

Finally, just to excite you a bit, let me tell a little story. Shortly after the system was developed, a friend and I were testing it at the Windsor Raceway. The final race of the evening took place in a blizzard and the system's first and second picks had incredibly high odds on the tote board. Therefore we decided to sit out the storm. When the race was over, the winner paid approximately 120 to 1 and the place horse about 60 to 1. Both horses were correctly picked by the system-in order! Coupled with a third horse, this race represented the largest Triactor pay-off in the history of the track. \$35,000 was split between two lucky patrons who held \$6 box tickets on the

Good luck!

combination.

#### Listing continued.

- % BY CONSISTENTLY PRINT "BETTING THE TOP PICK; I.E., THE HORSE" PRINT "WITH THE LOWEST PREDI
- CTED FINISH POSI-"
- PRINT "TION. ALTHOUGH THE TO P PICK IS NOT AL-" PRINT "WAYS THE WINNER, EXPE 900
- 910
- RIENCE HAS SHOWN" PRINT "THAT ONE OF THE THREE 920 PRINT
- TOP PICKS TYPI-" FRINT "CALLY IS!" 930
- VTAB 24: INVERSE : PRINT "PR ESS ANY KEY TO CONTINUE";: GET A\$: NORMAL : HOME : PRINT PRINT "FOR MAXIMUM EFFICIENC
- 950 Y, CLOSELY HEED " 960
- PRINT "THE FOLLOWING SUGGEST IONS:" 970 PRINT - PRINT "1. CHANGE THE
- PERCENTAGES IN LINES 370 980 PRINT " NT " THROUGH 460 (VARIA 'AV'). THESE"
- BLE PRINT " ARE THE WIN PERCENTAGES FOR EACH " 990
- 1000 PRINT " POST POSITION (1 THRU 9--IN ORDER)
- PRINT " AT WINDSOR RACEWA Y. TO INCREASE ACC-"
- PRINT " URACY, REPLACE THEM WITH THE ONES " 1020
- FOR YOUR RACE TRA CK. IT IS SIMPLEST" PRINT " TO USE 1 1040
- TO USE THE FIGURE S FROM THE LAST DAY" PRINT OF THE END OF THE 1050
- MOST RECENT SEASON" PRINT " OR, IF THE PRESEN SEASON HAS BEEN" 1060 PRINT "
- PRINT " ON FOR SEVERAL MO NTHS, USE CURRENT" 1070
- 1080 PRINT " FIGURES. <WINS BY POST POSITION ARE
- 1090 PRINT " GENERALLY AVAILAB
- LE ON THE FORM>"
  PRINT : PRINT " THE PROGR
  AM PROVIDES FOR A MAX. OF 10 HORSES PER RACE, EVEN THO WINDSOR ONLY ALLOWS U UGH WINDSOR TO NINE HORSES."
- VTAB 24: INVERSE : PRINT "P RESS ANY KEY TO CONTINUE";: GET
- A\$: NORMAL : HOME : PRINT PRINT "2. DO NOT HANDICAP T ROTTERS, MAIDEN"
- 1130 RACES (OR RACES F PRINT OR TWO YEAR OLDS),
- OR CHEAP CLAIMERS PRINT (WHERE HORSES MAY" BE CLAIMED FOR LE 1150 PRINT
- SS THAN \$5,000)."
  PRINT " HORSES HORSES IN SUCH RA 1160
- CES TEND TO BE VERY" 1170 PRINT " INCONSISTENT AND
- PRINT HENCE, DIFFICULT" PRINT " TO HANDICAP.": PRINT PRINT "3. CONVERSELY, THIS
- SYSTEM HAS SHOWN" PRINT " GREATEST SUCCESS 1200 WITH HIGHER PRICED"

- 1240
- HORSES WITH A HIG 1250 PRINT
- PRINT " HONGE "
  H POTENTIAL FOR "
  PRINT " LOSING. HOWEVER,
- SELECTING AMONG THE"
  PRINT " TOP THREE PICKS I 1270 PRINT " T S UP TO YOU. VTAB 24: INVERSE : PRINT "P 1280
- RESS ANY KEY TO CONTINUE";: GET A\$: NORMAL : HOME : PRINT PRINT "\*\*\*\* HINT \*\*\*\*": PRINT 1290
- THE CLOSER THE PR EDICTED FINISH"
- PRINT SCORES ARE FOR TH E TOP THREE, THE"
  PRINT " MORE NEARLY IDENT 1320
- ICAL ARE THEIR" 1330 CHANCES OF WINNIN PRINT
- G--LOOK FOR LARGE PRINT " SPREAD 1340 SPREADS!
- PRINT : PRINT "5. THE PROGR AM CALCULATES THE PREDICTED"
- PRINT " FINISH POSITION F 1360 OR EACH HORSE AND" PRINT " PRINTS
- 1370 PRINTS THEM IN OR DER (1ST, 2ND, --).

- 1380 PRINT " THE LOWER THE NUM
- PRINT " THE LOWER THE BER, THE MORE LIKE-"
  PRINT " LY THE HORSE WILL 1390 WIN (OR FINISH IN
- 1400
- PRINT " THE MONEY). "
  PRINT : PRINT "6. IN HANDIC
  APPING THE RACES, THE MORE"
  PRINT " CURRENT AND COMPL 1410
- 1420 ETE THE INFORMATION"
  PRINT " FOR EACH
- 1430 FOR EACH HORSE--T HE MORE ACCURATE THE PREDICTIONS. 1440 PRINT "
- EARLY IN EACH SEAS-" FRINT " ON, NEITHER OF THESE CONDITIONS TYP-" 1450
- 1460 PRINT " ICALLY EXIST. BEW
- 1470 VTAB 24: INVERS' : PRINT "P RESS ANY KEY TO BEGIN PROGRA M";; GET 4\$: NORMAL : HOME : PRINT : RETURN
- PR.NI: RELIGION
  ACM GRAPHICS INTRODUCTION
  HOME: GR
  COLOR= 12
  FOR I = 0 TO 39
  HLIN 0,39 AT I 1480
- 1490 1500
- 1510
- 1520 1530 NEYT I
- PLOT 3,6: PLOT 6,6: HLIN 8, 11 AT 6: HLIN 13,16 AT 6: HLIN 18,21 AT 6: HLIN 23,26 AT 6: HLIN 28,31 AT 6: HLIN 33,36 1550
- PLOT 3,7: PLOT 6,7: PLOT 8, 7: PLOT 11,7: PLOT 13,7: PLOT 16,7: PLOT 18,7: PLOT 21,7: PLOT
- 23,7: PLOT 28,7: PLOT 33,7 HLIN 3,6 AT 8: HLIN 8.11 AT 8: HLIN 13,15 AT 8: PLOT 1B, 8: PLOT 21,8: HLIN 23,25 AT HLIN 28,31 AT 8: HLIN 33,
- 36 AT 8
  PLOT 3,9: PLOT 6,9: PLOT 8,
  9: PLOT 11,9: PLOT 13,9: PLOT 16,9: PLOT 21,9: PLOT 23,9: PLOT 36,9
  PLOT 3,10: PLOT 6,10: PLOT
- 8,10: PLOT 11,10: PLOT 13,10 : PLOT 16,10: PLOT 18,10: PLOT 21,10: HLIN 23,26 AT 10: HLIN 28,31 AT 10: HLIN 33,36 AT 1
- HLIN 10,13 AT 18: HLIN 15,1 8 AT 18: HLIN 20,23 AT 18: HLIN 25,28 AT 18
- PLOT 10,19: PLOT 13,19: PLOT 15,19: PLOT 18,19: PLOT 20,1 9: PLOT 23,19: PLOT 25,19 HLIN 10,12 AT 20: HLIN 15,1 8 AT 20: PLOT 20,20: HLIN 25
- 1620 ,27,AT 20 PLOT 10,21: PLOT 13,21: PLOT
- FLUI 10,21: PLUI 13,21: PLUI 15,21: PLUI 16,21: PLUI 20,2
  1: PLUI 23,21: PLUI 25,21
  PLUI 10,22: PLUI 13,22: PLUI 15,22: PLUI 15,22: PLUI 20,2
  3 AI 22: HLIN 25,28 AI 22
- FOR PAUSE = 1 TO 3000: NEXT 1650 PAUSE
- FOR Y = 0 TO 39 1660 1670
- HLIN 0,39 AT Y
- 1680 1690 TEXT : RETURN
- REM SORT BY PREDICTED FINI SH POSITION 1700
- 1710 FOR J = 1 L = J TD N - 1
- 1720 FOR K = J + 1 TO N
- IF FINISH(L) < FINISH(K) THEN 1740 1750 L = K
- 1770 TEMP = FINISH(L):T1 = PP(L) FINISH(L) = FINISH(J):PP(L) =
- 1790 FINISH(J) = TEMP:PP(J) = T1
- NEXT J REM PRINT RESULTS 1800
- 1810 INVERSE : PRINT
- SH";: NORMAL HTAB 18: INVERSE : PRINT "P OST";: NORMAL : PRINT
- HTAB 27: INVERSE : PRINT "F 1840 INISH SCORE": NORMAL : PRINT PRINT
  - 1850
- FOR I = 1 TO N PRINT TAB( 6) I; TAB( 19) PP (I); TAB( 27)FINISH(I)
- NEXT I
- PRINT : FOR I = 1 TO 40: PRINT 1880 "-";: NEXT I
- 1890 RETURN

# The Power Intensifies

Our readers demand more info on the UCSD p-System and how they can write software that runs on 40 different computers!

#### by R. John Buczek

y article "The Power" on the UCSD p-System in the January inCider brought in a lot of mail to which I would like to respond. Most of the inquiries can be condensed into four general questions. The first two can be answered in a few paragraphs; I'll devote the remainder of the article to detailed answers to the third and fourth questions.

How do I join the UCSD p-System users group?

I wish they were all this easy. Just send \$20 per year to:

Chip Chapin, Secretary USUS PO Box 1148 La Jolla, CA 92038

The twenty dollars entitles you to the USUS News and Report, which usually comes out quarterly, although since the editorial staff is all volunteer it is sometimes late. Also thrown in is a listing of your name and address in the International Directory, and the opportunity to keep up on what's happening. Most of all you get to express your opinions about the products and policies of Softech, Apple and others. They all have permanent liaison representatives to the USUS group and will at least listen to your comments. I highly recommend joining. The present membership numbers about 1500, heavily weighted toward system people with philosophical interests.

There's nothing wrong with that, but I think that the interests of end users need a little more representation.

Will the p-System allow me to run a 317 user network on a Sinclair 1000?

Most of the inquiries of this type are unanswerable because they are too broad. A reasonable response would require much more information than people gave me or more time than I can afford. All I can say here is that the p-System does not suddenly endow your micro with the abilities of an IBM 370, nor does it magically make a hundred-thousand-dollar custom programming job into a thousand-dollar job.

I would suggest, once again, that you join the USUS and try to find someone near you in the *Directory*. When you send a membership check in to Mr. Chapin, ask him to tell you how to come up on the USUS net. You can hang your questions on a network bulletin board (taking care to formulate them carefully and to include all pertinent information) and see if anyone is interested enough to help (no guarantee). If no one volunteers, offer money. I'll be glad to send my fee schedule to anyone upon request.

If the p-System is so great, how come the [graphics, word processing, database, etc.] program I wrote runs [faster, slower, bigger, smaller, etc.] than under the [Apple or Radio Shack, CP/M, PCDOS, XENEX, etc.] version of [Pascal, Basic, Fortran, Algol, Forth, Lisp, etc.]?

Please understand that I make no claim that the p-System is the be-all and end-all of software systems. I claim only that its performance is usually equal to or better than the majority of systems on the market.

Admittedly there are some problems. At the time I wrote "Power" (July '82) Softech had just announced version IV.0 for the Apple and I hadn't seen it, although I had used IV.0 on other machines. I am now aware that the presently (January '83) available version of IV.0 for the Apple II is ridiculously slow, and uses more RAM than does Apple's (II.1) version. An associate recently benchmarked some simple test programs as 300 percent slower than Applesoft Basic. At this time I don't recommend that anyone purchase Softech's version IV.0.

All is not lost, however. Good old Apple Pascal II.1 does a fine job, and any program written under Apple Pascal (remember, it's still UCSD) can be recompiled under IV.0. The extra IV.0 features will be available for Apple users soon, probably by the

Address correspondence to R. John Buczek, PO Box 893, LaGrande, OR 97850.

time this article is in your hands. There is some hot gossip going around that a number of p-System licensees are now in the final stages of a complete rewrite of the Apple SYSTEM IN-TERP that speeds Apple IV.0 up a lot, allows you to use add-on memory as RAM disks and, on the theory that if they're going to go to all that trouble anyway why waste the opportunity, probably more new features.

Keep in mind that unlike any other system that I know of, the p-System is not dependent on just one vendor. It is, therefore, a growing and evolving creature, with sufficient flexibility to quickly respond to problems and often surprise us with new or improved features. The implementations for other machines are okay, especially those based on 8088, 8086 and M68000 chips. So, look at the forest and have faith.

Incidentally, you might wonder, as I did, why a supposedly forwardthinking outfit like Softech would release such a dog as the current IV.0 for Apple. The answer boils down to money. It seems that Apple got their UCSD license from the University of California before the state of California forced the University to turn commercial distribution over to Softech. Therefore, Softech makes next to nothing on each copy of the Apple Pascal II.1 system sold, and Apple makes nothing at all on copies of Softech's newer versions sold for Apple computers. Consequently, nobody cooperates, and nobody puts in much effort. It's much more profitable for Softech to invest its efforts in the versions for the Osborne or IBM PC. Since there is a good Apple market out there, however, other p-System licensed vendors are making the necessary improvements.

Back to the "how come" questions. A number of people said that portability is great for commercial software distributors, but why should a little guy invest the extra money when he can use another DOS that's easier and cheaper now. This was the entire thrust of my last piece, but let me try once more, briefly, to state my point.

Five years ago micros were brand new. They existed totally by accident (but that's another story). Considering their cost in comparison to any-

#### ancial 2000-4000 1000 63 900 FEATURES Transactions Per Disk Unlimited Number of Codes Once a month YES Automatic Transactions NO YES NO Number Screen at a time Frequency NO Accounting Background Required Double Entry One at a time YES Accommodates Any Type Transaction ALWAYS NO SOMETIMES NO Transaction Retrieval 292,661.42 Backdate Transactions Ability to Interrupt While Printing YES YES 292661 132 COL PRINTER REQUIRED NUMERIC FORMATTING Optional VisiCalc Interface 113 sec PERFORMANCE. Startup to Transaction Entry 162 sec 2 sec Sheet After Entering Transactions Begin Printing Balance Begin Printing Transactions After Entering Transac 106 sec

#### MONEY MAGAZINE - Nov. 1982

PRICE

"Among bookkeeping programs, earns high marks and is easy to use."

#### CREATIVE COMPUTING - Jan. 1983

Peeling II evaluation

APPLE II/Ile Personal Version

IBM PC Personal Version

sed on APPLE be

APPLE II/Ile Business Version

IBM PC Business Version

"The documentation is thorough, easily read, and complete."

"The program is so easy to use that rarely will reference have to be made to the

C/D

\$150

\$129 \$195

\$255

\$295

SOFTALK — Jan. 1982
"For the home user (and perhaps in same as complex small business), the best package we evaluated was The kind ONTANT by Decision Support Software."
"The ACCOUNTANT does been, make financial management a simple and straightforward page."

#### INFOWORLD - Jan. 3/10, 1983

"Complete flexible financial data base package for the home user." ... exceptionally fast. ... highly recommend."

#### The ACCOUNTANT Finance Data Base System™

Decision Support Software Inc.

1438 Ironwood Drive, McLean, VA 22101 • (703) 241-8316 • Orders Only: (800) 368-2022

Apple™, IBM™, VisiCalc™ are trademarks of Apple, IBM, and VisiCorp. respectively

Listing 1. Library entry format.

UNIT <some name>; **INTERFACE** 

> TYPE  $A\_SET = [X,Y,Z];$ SIGNS = [+, -];DEGREES = 1..360;

PROCEDURE ROTATE (AXIS:A\_SET;DIR:SIGN;AMOUNT:DEGREES);

IMPLEMENTATION

PROCEDURE ROTATE; BEGIN

cprogramming as necessary>

END;

BEGIN END.

thing on the market at the time, the fact that these little machines could do anything at all was so amazing that no one's expectations were very high. The average operating system at that time had around a half a man-year of effort

invested in it and the earliest applications programs marketed often represented a few man-weeks' work.

We've come through several generations of development now. More than 60 percent of the companies in our in-

Circle 108 on Reader Service card.

#### WHAT ARE YOU WAITING FOR???

Are you tired of waiting for DOS to load and save files? Are you tired of waiting for DOS to finish so you can type again? Are you tired of waiting for your printer? When you buy Diversi-DOSTM, you won't have to wait any more! Here's why:

- 1. DOS speed-up: Apple DOS 3.3 takes 18 disk revolutions to read a single track, whereas Diversi-DOS reads or writes a track in just 2 revolutions. This speeds up file processing tremendously (see table).
- 2. Keyboard Buffer: Diversi-DOS allows you to type at any time, as fast as you can, without missing a single character.

	APPLE DOS	DIVERSI-DOS
SAVE \$	27.1 sec.	5.9 sec.
LOAD ‡	19.2 sec.	4.5 sec.
B\$AVE*	13.6 sec.	4.1 sec.
BLOAD*	9.5 sec.	2.6 sec.
READ**	42.2 sec.	12.4 sec.
WRITE**	44.6 sec.	14.9 sec.
APPEND**	21.3 sec.	2.3 sec.
* Hi-res screen	‡ 80-sector l	BASIC program

- 3. Print Buffer: Diversi-DOS can use a RAM card (16K-128K) to temporarily save characters before they are printed. Thus, your computer won't have to wait for your printer to finish.
- 4. DDMOVER: Diversi-DOS can now be moved to a RAM card for increased memory with BASIC programs.

Diversi-DOS, the QUADRUPLE utility, requires a 48K Apple II or II+ with DOS 3.3. A simple, menu-driven installation program is included on the un-protected disk. So what are you waiting for?

Send \$30 to:

Diversified Software Research, Inc. 5848 Crampton Ct. Rockford, IL 61111 (815) 877-1343

Visa/Mastercard accepted

Apple is a registered TM of Apple Computer, Inc.



dustry that have reached a multimillion dollar sales volume are already out of business. The hobby people are out and the new market is everybody, and our expectations are high and getting higher every day. Today's newest operating systems represent many manyears of effort and most applications programs are equivalent. We can still afford these systems because the sales volume is high enough to permit recovery of development costs.

The newest processors, especially the 32-bit processors now in prototype, are really amazing. They have capacities that cannot be equaled by "old school" technology. Up until now operating systems have, at least in part, been inspired by existing mini and mainframe software. With new processors that can do more than those old machines, developers will have to break new ground at significantly higher cost. These new operating systems may require hundreds of manyears of development, and new applications programs that fully exploit all the new features may require scores. If this work is duplicated a dozen times for a dozen different systems, the divided volume will not be enough to get the price down to the level that everyone can afford.

We are going to have to settle down and support a small number of lessthan-perfect software systems now, to get much greater improvements tomorrow. Three years ago Adam Osborne predicted that within a decade or so one "super chip" would capture 95 percent of the market, controlling everything from microwave ovens to supermini computers, depending on how much of the capability was used. There's every chance that economic forces may do the same for operating systems. If you could have only one operating system, what would you want? You can influence that decision by what you support now.

Another variation on the "how come" theme is: Why fool with a complicated, memory-intensive pseudosystem? What's wrong with good ol' CP/M? It's portable isn't it?

I realize that there is no answer to this question that will please everyone. Please think about my reasoning before you jump down my throat.

First of all, CP/M is processor ori-

# "In any system you can write such a routine and copy it into any future program, but with the p-System you can put it into the language permanently."

ented. There is no guarantee that any one processor will be around for more than a few more years and a system that requires redesign from the bottom up, while attempting to carry old familiar features that may not necessarily be pertinent to new equipment, can hardly be described as portable. Most CP/M systems use the Z80 chip, but most CP/Ms only give you the good old 8080 ASM.COM assembler. It'll work, since the Z80 accepts the 8080 codes as a subset, but it wastes most of the added capability you've paid for.

There is a philosophical problem. too. CP/M was originally designed/ defined to be a lowest common denominator, supporting the minimal systems then on the market. There are no standards for new features such as graphics, audio, control, etc. Therefore, every hardware OEM offers "extended CP/M" with their own extensions to handle these features. These extensions conform to no standards. and effectively create a dozen or more custom CP/Ms with no portability at all. Any program written under one variation must be extensively rewritten for another.

In the p-System, "standards" is the keyword. We already have standards for most of these new features and the people involved are busy keeping ahead of new developments. In addition, we have easy methods for implementing many new custom hardware features at the applications level, not at the system level. An example is the modem communications standard that USUS created and formally recognized last year.

This is, of course, an over-simplification of an exceedingly complex issue, but I think the major points are valid.

With regard to the "frames" structure briefly mentioned in the January article—Huh??

If you have ever written a program in any language, how many times have you said, "Boy, if I had written this language I'd certainly have done such-and-such differently." Experienced programmers have long known that they can effectively do things differently by accumulating an extensive series of subroutines for operations

such as screen control, disk ops, printer control, error handling, etc, that work just the way they want. The advantage of the p-System SYSTEM LIBRARY facility is that, having written such subroutines, you can effectively make them a permanent part of the programming languages applicable to any future programming.

Let's try an example. This will be in Pascal since few people work in Fortran and I firmly discourage anyone from doing anything in Basic. The system does work the same way with any of the languages (now including Lisp, Forth, and Fermat, and soon to include ADA).

Everyone seems to be interested in graphics, so let's say that you want to be able to rotate an image around any axis. To do this you need a new subroutine:

Procedure Rotate(axis:a\_set;direction:sign; amount: degrees)

where you have previously defined:

TYPE A\_SET = [X,Y,Z] i.e. a set containing only x,y,z

SIGN = [+, -]

DEGREES = 1..360 i.e. an integer in that range

With this subroutine, you simply specify which axis you want as the center of rotation (X,Y or Z), which direction (+ or -), and how many degrees of rotation.

Now, of course, in any system you can write such a routine and copy it into any future program, but with the p-System you can put it into the language permanently.

The format for a library entry is demonstrated in Listing 1. The first part, the INTERFACE, is the communications bridge between a program using the new command and the library. It may seem redundant, but it is this feature that permits the

Circle 372 on Reader Service card.



Today there is THE EYE . . . it puts your microcomputer to work 24 hours a day guarding your home or business.

A multi-function peripheral with easy user-friendly software. THE EYE offers total home or small business security plus a real-time clock and BSR remote controller for true versatility and universal application. It's all on the same

board and for a price that won't alarm you.

So blast your microcomputer out of the Dark Ages of business software and video games. Make it work for you 24 hours a day as a security system that everyone can afford. THE EYE... it's a real steal.

Apple Version Available Now - Atari, Vic 20 coming soon.

<u>CompuWare</u>

523 S. Clewell Street Bethlehem, PA 18015

THE EYE is a trademark of Lehigh Valley Computer Corporation

1 - 215 - 868 - 1303

Take a byte

out of crime!

#### SIXTH FINGER

The automatic repeat key for your Apple II\*

#### \$9.95

Also introducing our new adjustable unit with on/off feature

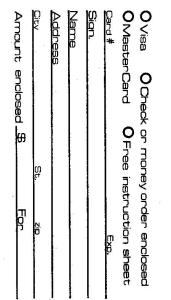
#### \$12.95

- >>>Adapts your Apple; all keys held down will repeat after the perfect delay.
- >>> Great for program editing, word processing & VisiCalc\*
- >> Easy for anyone to install. Plugs onto the Apple's encoder board (all rev.7 or later and late rev. 6 with encoder board). (30 day trial)

Regular unit \$9.95 Adjustable unit 12.95

Add shipping 1.00 Overseas shipping 3.00 Cal. res. add 6% tax

To order or request free instruction sheet use order form or call (213) 675-4706



#### Ivers Specialties

Dept. IC-1 \*12841 Hawthorne Blvd. Box 524 Hawthorne, Ca. 90250



Dealer Inquires Invited \*Apple is a registered trademerk of Apple Computer Co. \*VisiCalc is a registered trademark of VisiCorp.

# "You need only replace the old SYSTEM.LIBRARY entry with the new one and all existing programming will still work."

```
INTERFACE

TYPE A_SET = [X,Y,Z];

SIGNS = [+, -];

DEGREES = 1..360;
```

PROCEDURE ROTATE (AXIS:A\_SET;DIR:SIGN;AMOUNT:DEGREES);

**IMPLEMENTATION** 

Unit <some name>;

PROCEDURE ROTATE; BEGIN

programming as necessary>

END:

PROCEDURE DECODE(LISC:INTEGER); BEGIN

<routine to decode registered owners name from license number, or coded entry in SYSTEM.MISCINFO. Returns name in global string S>

END;

FUNCTION
CHECK\_\_CURRENT\_\_PASSWORD(ATTEMPTED:STRING):BOOLEAN
BEGIN

croutine that checks password entered against variable password calculated from date. Software owner informs user of new password by postcard each January or by phone if identification is proper>

END:

BEGIN

PAGE(OUTPUT); WRITELN('THIS GRAPHICS UNIT BY:'); WRITELN('WAYNE GREEN SOFTWARE');

WRITELN('LICENSED ONLY TO:');

DECODE(LICENSE);

WRITELN(S); (\*S is name returned from DECODE\*)

WRITELN('ENTER PASSWORD FOR CURRENT YEAR');

READLN(S):

IF NOT(CHECK\_CURRENT\_PASSWORD(S)) THEN EXIT END.

Listing 2. Inserting a password.

second part, the IMPLEMENTATION, to be written in another language or even in assembly language. The BEGIN END at the end is a dummy to keep the compiler happy, but if you wish to insert a commercial or password here, it will run once only, when the calling program first boots and links up the library. See Listing 2.

Let's say that you create this instruction and install it in your SYSTEM.LI- BRARY, then proceed to write dozens of programs all using the new command. After some time you decide that the existing command is just too slow, so you rewrite the command IMPLEMENTATION in assembly language. As long as you don't change any part of the INTERFACE, you need only replace the old SYSTEM.LIBRARY entry with the new one and all existing programming will still work as before (only faster).

The IMPLEMENTATION can be in p-code, compiled code or assembly language, or be changed from one to another, without affecting the programs using the command. The data types A\_SET, SIGN, and DEGREES also become permanent parts of the language.

Now let's consider how we could use this capability to create what I call a frame. Say you've written a hot new statistical package that collects data and then calculates mean, variance and standard deviation, and reports these parameters on the screen. Obviously, such a program would be of use to lots of customers, but how about the customer who wants to use it on an existing database of 20,000 records. Okay, you say, I'll add the ability to accept data from a file. But what format do you expect the data to be in. If you make one choice and the customer's data is in another, he must write a program to reformat his data, if he has room. You could write a general purpose file reader, but this might take twice as much effort as the original program. Instead, let's do it this way.

Compile and install your procedures (and functions) MEAN, VARIANCE, STANDARD\_DEVIATION, COLLECT\_DATA and REPORT\_DATA into a library unit called STATS.

Now sell your clients the library code, and the program code and source listed in Listing 3. This will work exactly like your original program, but if your client wishes he can ignore your command COLLECT\_DATA and write his own, maybe called GET\_DATA, exactly configured as he needs. Maybe he wants to write a more extensive program that automatically calculates these parameters on all data, but only reports if certain limits are exceeded. No problem.

This program is what I call a frame. It protects your software source code, while permitting your customer to modify the way he applies it to his problems. The beauty of the frame is that you can include a commercial in the IMPLEMENTATION, as in Listing 2, that will show up every time the program is booted. Someone might rip off a copy of your library, but it could be made very difficult to remove the commercial, thereby letting every user know where the material came from.

PROGRAM STATISTICS;
USES STATS; (\* <--- this hooks in the library \*)
VAR M,V,S:REAL;
DATA:LIST\_OF\_INFO; (\* defined in STATS\*)
ANSWER:CHAR;

**BEGIN** 

REPEAT

DATA := COLLECT\_DATA;

M := MEAN;

V := VARIANCE;

S := STANDARD\_DEVIATION;

REPORT\_DATA(M,V,S);

WRITE('ARE YOU DONE ? <Y,N>');

READLN(ANSWER);

UNTIL ANSWER = 'Y';

END.

The same commands could be called from a program written in p-Basic or p-Fortran giving your customer even more flexibility. If your customer uses this library to write a 10,000-line program and then you rewrite the library to work faster or with more precision, there is still no problem; the customer's program will continue to work.

Don't forget portability. You can

write this program on an Apple, and sell it for an IBM PC or an Osborne I, or any other machine for which UCSD IV.0 (or later) is available.

I hope this follow-up meets most of your needs. If you still have questions, drop me a line and I'll try to be helpful. I would also like to hear complaints about the system, especially bugs, and I'll pass them on to USUS. ■

Circle 312 on Reader Service card.

#### SOLID OAK SECURITY

FOR YOUR COMPUTER



Tebbs Techniques Fine Furniture

combines the functional beauty and hardwood security of solid oak office furniture for your computer equipment. Spacious interior room for desk top computer, terminal, CRT, printer and disc drive. Rolltop desks \$499.98 and flat-top desks \$209.99 plus shipping.

#### Tebbs Techniques Fine Furniture

P.O. BOX 817 • PLEASANT HILL, OR 97455 Phone orders: 1-503-747-1448

Prices Subject To Change

Circle 69 on Reader Service card.

#### We show the way with our special interest publications.

- MECHANIX ILLUSTRATED COMPUTERS
- MECHANIX ILLUSTRATED PLANS & PROJECTS
- MECHANIX ILLUSTRATED HOME IMPROVEMENTS

We reach your specific target audience with a low out-of-pocket cost. And our readers buy because they want to, not because they have to. What better way to reach the hard core target market of doit-yourselfers who are expected to purchase over a hundred billion dollars worth of goods in the next ten years.



1515 Broadway, New York, NY 10036 Call Edwin T. Knobloch, (212) 719-6572

# Super-Text 40-56-70

Simplified Version of Super-Text 40/80: Bargain or Blunder?

#### by Leslie R. Schmeltz

ord processing programs for the Apple II and other personal computers have followed an interesting course of evolution. First, limited feature programs were introduced and rapidly fell by the wayside as newer, more efficient versions became available. The list of features offered by word processing programs has grown like topsy, as have the price tags. Recently, producers of word processing programs have realized there is a large potential market for programs with fewer features and proportionately smaller price tags. A few manufacturers have elected to create special versions of their word processing systems to fill this void in the market.

The amateur versions of several popular word processing systems have incorporated an impressive array of features while emphasizing user friendliness. Easy Writer, Personal Secretary and Super-Text 40-56-70 are prime examples of programs derived from their more professional counterparts—Easy Writer Professional, Executive Secretary and Super-Text 40/80. This review will take a close look at Super-Text 40-56-70 and, of course, compare it to Super-Text 40/80 that was reviewed in this magazine a short time ago (Jan. 83).

#### System Requirements

Super-Text 40-56-70 requires an Ap-

ple II or Apple II Plus with 48K and at least one disk drive. No further hardware is necessary to utilize either the upper/lowercase or various screen column-width options in the program. If your Apple has not yet been modified for operation of the shift key, Muse Software has provided the necessary wire and instructions to handle the modification.

#### **Documentation**

The documentation accompanying Super-Text 40-56-70 is excellent. The basic format is exactly like that furnished with other versions of Super-Text—a loose-leaf binder divided into functional sections. Explanations are, in many cases, the same as those found in the Super-Text 40/80 manual. Where these manuals differ, the information contained in the Super-Text 40-56-70 manual is geared more toward the inexperienced user.

#### Interfacing

Interfacing Super-Text 40-56-70 is exactly the same as Super-Text 40/80. Since the display formats are in software, no particular problems should be encountered here. Communicating with your printer is simply a matter of following the completely explicit instructions in the program manual. Interfacing the program to your printer is a matter of selecting the proper

AParams file from the group offered: Epson MX-80 or MX-80 with Graftrax, Diablo compatible, Centronics Parallel (using the standard Apple card), NEC and IDS. Control character sequences and default parameters for printing are easily set or modified by anyone, regardless of the level of computer sophistication.

#### **Operations and Features**

Four modes of operation provide access to all the capabilities of the system. Rather than dwell on a lengthy description of each, let me just hit the high points.

#### **Cursor Mode**

Cursor mode is used for loading and saving files, scrolling text, deleting text, find and replace and block operations. The file system is used to provide the display mode, as we will discuss in more detail later. The disk catalog display shows which slot and drive is being accessed, which file is currently in memory, those files changed since the last save, free space remaining on the disk, and the operation currently in progress. Of course, the names of the files contained on the disk are also displayed! A new feature allows the user

Address correspondence to Leslie R. Schmeltz, 3224 Magnolia Court, Bettendorf, IA 52722.

# NOW, USE ALL THE POWER OF THE APPLE *IIe*FOR FAST, EASY WORD PROCESSING


Write Away is a new, fullfunction word processing system designed specifically for the Apple *lle*.

It will also run faster than any other word processor when using 48K or 64K Apple *II* systems.

Write Away is ideal for both the advanced professional or novice user. It is fast, versatile, powerful and easy to use. Just what you need to produce any type of document. Write Away has all of the advanced features you would expect from a

professional word processing system.

Write Away is easy to learn and use ... the manual is organized by chapters, and has a complete index as well as reference sections, in which each command is carefully explained with examples. Write away has screen tutorials, a "Help" screen and a handy stand-up command reference card. You'll also use single keystrokes for deleting, searching, inserting, cursor movement and other commands. Write Away allows conditional text ("If . . . Then" text selection).



It's fast...Write Away uses S&H's TDE ("the DOS enhancer") for fast system loading. Write Away programs are written in 6502 machine language using advanced programming techniques. As a result, commands are executed and files are loaded with amazing speed.

Extra features... Write Away uses standard Apple DOS text files for easy interfacing with popular programs... VisiCalc, Sensible Speller and more. It also has a DIF file translator and other utilities

for creating a mailing list from DB Master and other data bases . . . mail merge system included.

Automatically utilizes RAM card, upper/ lower case and recognizes Videx, Smarterm, Vision 80, Wizard 80, Sup 'R Term, Full View 80, Viewmax-80 and both Apple Ile 80-column boards. Write Away will work with any printer.

Awarded the recommended seal of approval by the Professional Software Programmers Association.

# **\$175**

# WRITE AWAY

#### **Midwest Software Associates**

P.O. Box 301 St. Ann, MO 63074 Call toll free 1-800-835-2246/Ext. 467 (In Missouri 1-800-362-2421/Ext. 467)

Apple and Apple *lie* are registered trademarks of Apple Computer, Inc. VisiCalc is a registered trademark of VisiCorp, Inc. DB Master is a registered trademark of Stoneware, Inc.

to select whether binary or text files will be saved, providing the means to use files with other programs. DOS 3.2 is used in this mode, but files may be muffined to DOS 3.3 if desired.

Cursor and text movement are also handled in the cursor mode. Easy to use commands provide character, word, line, video screen or entire file. Find and Replace, a really strong point in all previous Super-Text versions, provides all the goodies we expect in a quality word processing program. Wild card characters, space matching and multiple locate and replace are all present. Replacement occurrence and word count are also provided.

A full set of block operation capabilities are included in Super-Text 40-56-70. After you have marked a block of text (using control-V), it may be saved, copied, moved, deleted or unmarked. Change markers may be inserted into the text to identify the location of the last change made to the

file in memory.

System Query, accessed from Cursor mode, provides selection of various options and current status of the system. Autolink (a method of constructing and utilizing linked files) On or Off, status of The Key (a method of defining a character or series of characters automatically printed in the text when the colon is pressed), number of occurrences replaced in the last Replace operation, and Print status are displayed. Print status may be Form (continuous paper), Sheet (single sheet), Preview (preview printed output on the video screen) or Design (character design module). On exiting System Query, a File Status line is displayed. This line shows the number of characters currently in the file, the name of the file currently in use and the number of characters that can be added to the file. Maximum file length is limited to 14904 characters, at which point the program displays the \*\*MEMORY FULL\*\* prompt.

#### Add Mode

Add mode is used to create a new file or add text to one that already exists. This mode is entered by pressing control-A and exited by pressing escape-escape. If you have modified your Apple, the shift keys will control the selection of upper and lowercase letters. A type ahead buffer is provided so the program will keep up with all but the fastest typists, but see the Impressions section for more on this.

Add mode is also used to enter formatting information in a file, set tabs, define headers and footers and numerous other functions incorporated into this program.

#### Change Mode

Change mode is used to change a character at the cursor to one from the keyboard. An echo sound verifies the fact that a change has indeed been

Circle 352 on Reader Service card.



made. Cursor movement capabilities are active in this mode, so multiple changes can be made in a file without having to exit and reenter the mode.

#### **Print Mode**

Print mode provides for either hard copy on your printer or preview material on the video display. You may print multiple files or mulitple copies of a file using either continuous or single sheet paper. Print may be interrupted or terminated at any point. Unlike other versions of Super-Text, this program does provide video display during print operations. Lines are shown on the screen according to the method of display you have selected.

Autolink printing provides the means to automatically sequence a number of files for printing or previewing operations. It is not possible, however, to print multiple copies of linked files if the Autolink feature is in use.

#### **Display Options**

Super-Text 40-56-70 is billed as a program that allows the user to select 40, 56, or 70 character lines (hence the name) for display with no additional hardware required. Many programs now on the market have gone a similar route, sporting displays that range between 40 and 70 characters. The selection process in Super-Text 40-56-70 is quite interesting—the display file is loaded from the disk in exactly the same fashion as any other file (control-L) and may be changed at any time. Text in each file is not formatted when saved and it adapts itself readily to changes in display mode.

Muse Software has provided the three character sets in software. You may, if desired, design and save your own character set using the Design mode. To use this feature, load the @Design file (it occupies the same memory area as Print, thus the two cannot be resident in memory at the same time). You may design characters for a 40, 56, 70 column display, depending on the mode that is selected when the Design mode is entered. The full character set currently in use is displayed along with a large matrix used for design of your own characters. After specifying the particular character to be designed, using the cursor movement and dot on-off commands pro"Although there are many users who really like the alternate character sets and are willing to live with the speed limitations, my preference lies elsewhere."

vided allows you to set your own. Once completed, your character set may be saved on disk and is identified by an @ preceding its name.

A few of the characters used in all displays may not be familiar to you. The carriage return, for instance, is a curved arrow. Control characters have also changed from the simple inverse video used in previous versions of Super-Text (except for the 80-column user of Super-Text 40/80).

#### What's Missing?

Super-Text 40-56-70 is primarily intended as a simplified version of Super-Text 40/80. What features are missing in this program? Split-screen editing has not been included. Noticeably absent is a Math mode that provides for calculations, columnar addition and alignment of numbers in a text file or entered from the keyboard.

#### **Impressions Of Super-Text 40-56-70**

Perhaps I should preface my remarks in this section by telling you that I have used every version of Super-Text. My applications for word processing are rather numerous, so each of these versions has seen quite a bit of use.

Super-Text 40-56-70 has faithfully incorporated all of the desirable features of previous versions of Super-Text. Each new version shows an improvement in the documentation and user friendliness of the program. In most respects, I find this program to be a very capable word processing system. Super-Text 40-56-70 will, by the way, interface with both Form Letter Module and Address Book from Muse to provide personalized form letter and document capabilities.

The software generated character sets provide some interesting display options. While all three of them are adequate for the intended purpose, I found the 70-column set somewhat hard to read (especially after an hour or two at the keyboard) and the 56-character set especially easy in that regard.

If you have ever attended a conference at school for your youngster, you know the usual format is to say all the good things first and then (with the proverbial but) lay on the bad news. Well folks, here is the but in this review. The switch to software generated characters has bogged down the video display operations of Super-Text to a pronounced degree. Although there is a type-ahead buffer so characters are not lost, the screen is rarely able to keep up with all but the most mediocre typist. You will often find it lagging several characters behind you. This really takes some getting used to! Even though I am far from the world's fastest typist, I find it necessary to pause after every few characters to let the screen catch up. The same problem is noted using text movement operations. Rather than scrolling in the normal fashion, each line ripples as it is updated on the screen.

Since I am accustomed to the speed and screen efficiency of Super-Text 40/80 (the same in both 40 and 80 column modes, by the way), Super-Text 40-56-70 really wouldn't convince me to switch to a software-generated character set program. Although there are many users who really like the alternate character sets and are willing to live with the speed limitations inherent in their use, my preference lies elsewhere.

It would be nice if some provision were made to print the characters you design using the program. No reference is made to that capability at this time, although some enterprising Apple users will likely find a method of doing so.

#### Summary

Super-Text 40-56-70 and Super-Text 40/80 are advertised as high quality word processors, combining different features for different user preferences. There is no doubt their ad copy is quite accurate—both programs are indeed very capable word processors for the Apple II. This user, however, much prefers the speed and efficiency of Super-Text 40/80.

Super-Text 40-56-70 sells for \$125 and is published by Muse Software Inc., 347 N. Charles St., Baltimore, MD 21201.

# The Echo II—Speech Synthesizer

An electronic Laurence Olivier it's not, but this exciting piece of hardware does put useful speech synthesis within reach of most Apple owners. There, you see, talk is still cheap.

#### by Chuck Doherty

A lthough it is not presently possible for a home computer to produce a convincing, totally human voice, it is possible to acheive some uncannily realistic results with speech simulation systems already on the market.

Of course, developing any speech synthesizer for a home computer entails many compromises. Processor speed, memory limitations and input/output architecture must all be considered in the design process. Price, too, is a big factor; a speech board costing more than the computer itself would be no bargain.

Speech synthesizers fall into two broad categories: those which are primarily hardware-based, and those which are built around software. There are advantages and drawbacks to both designs. One product which falls into the "hardware" category is the Echo II Speech Synthesizer from Street Electronics, 1140 Mark Ave., Carpinteria, CA 93103 for \$149.95.

The Echo II is based on Texas Instruments' TMS 5200 speech processor. (Street describes its system as an "upgraded version of the one used in the Speak and Spell.") The TMS 5200 uses a system known as "linear predictive coding," which reduces the parameters of speech to a form of "shorthand," allowing an unusually large amount of speech information to be stored in a relatively small portion of

memory.

As with most add-ons for the Apple, installation is made via the main bus. The Echo II is not fussy about which slot you choose—it will work in all of them. In addition to the board itself, the system includes a small, enclosed loudspeaker for audio output. Double-sided tape on the speaker box allows mounting inside the computer case.

A disk, which can be easily copied, contains the software portion of the package. Along with demo software, there are programs which facilitate the translation of written English into speech. There is also a provision for entering data in phonetic code for a more exact pronunciation.

The heart of the system is a program



)#zs'nd," Island dressing, Sir?

called Speakeasy. Used by most of the other programs on the disk, Speakeasy allows speech to be generated from phonetic code data. In many cases, this phonetic code does not resemble the spelling of the word it represents. For instance, although the phonetic code for the word "yes" is "yes," the code for the word "thousand" is ")#zs'nd,"

When using the Speakeasy program, data is spoken by "printing" a string containing the code after entering a control-V. As an example, the manual provides the following short program which demonstrates Speakeasy's operation; when run, it will produce the words "Echo Speech."

- 20 V\$5CHR\$(22)
- 30 PRINT V\$"EKO"
- 40 PRINT V\$"SP&C"
- 50 "DONE".

Line 20 assigns the variable V\$ to the code for a control-V so that we may easily call for it when needed. Line 30 begins by sending out the signal to turn speech on, control-V, and then sends the data to be spoken; in this case that is the string "EKO", which is the phonetic code for the word "ECHO."

Unless a print statement ends with a

Address correspondence to Chuck Doherty, 32 Meadowood Drive, So. Dartmouth, MA 02748. semicolon, it is automatically followed by a carriage return, which turns the speech mode off again. In this case, line 30 ends with an implied carriage return, forcing us to again send a control-V in line 40 to engage the speech mode. Line 40 also contains the phonetic code for the word "Speech," which is "SP&C". At the beginning of line 50 there is no control-V, so any data following the print command will not be spoken but will merely be written to the screen. Running this program results in the words "Echo Speech" being spoken, followed by the word "DONE" being printed to the


One very helpful mode of Speakeasy's operation is the phoneme editor which allows the direct input of phonetic code, which is spoken immediately. The editor allows for easy experimentation with the Echo system

There is much more to speech than the pronunciation of words. There is also stress, rate, pitch and volume. Speakeasy provides control of all of these modifiers, even within a single word. Subtle changes in modulation can result in very different meanings and make the difference between "canned" and natural-sounding speech.

All of us unconsciously use changes of pitch and inflection. A good example is the change of pitch we use at the end of a sentence when asking a question. Without inflection, speech becomes very literal and the definition of a phrase stays the same. For instance, by changing the emphasis within a simple phrase such as "My Apple is very versatile," the meaning varies widely.

Speakeasy provides several different means of changing pitch within a phrase. One is by using the numbers 1–9 which, when inserted in the proper place, will raise or lower pitch. When the program encounters fricatives (such as th) or stop consonants (like k from kick) the pitch is reset to the value held before it was changed.

Volume, too, may be altered with Speakeasy. The symbols + and - increase and lower the volume. The Echo II won't shout, but it will go all the way down to a whisper.



The Echo II Speech Synthesizer.

Also on the main disk is a series of programs titled Textalker. The main Textalker program is designed to translate ordinary written English into a form that can be processed by Speakeasy, a sub-program of Textalker.

The many exceptions to logical pronunciation may be second nature to us, but programming a computer to handle words such as "debut" is another thing altogether. According to Street, Textalker uses over 400 rules of pronounciation to give as accurate a response as possible to the input. Although this system works fine in many cases, you may find yourself spelling certain words in a way that Textalker can better understand. One example given in the manual is the word "robot." Entered without change, the first "o" is pronounced, as in the word "rob." In order for Textalker to handle this word correctly, you must enter it spelled "rowbot."

As with the Speakeasy program, data is converted from text to speech by placing it within quotes and giving a print command. Textalker allows for three different modes of output: speech only, write to the screen (as in an ordinary print command), or both.

Textalker has variable pitch and volume levels and will even automatically adjust the pitch to coincide with punctuation, lowering pitch at the end of a sentence and raising it when it sees a question mark.

If desired, the program can pronounce individual letters rather than entire words. The program will pronounce some of the punctuaton marks it encounters, but if you wish, it will say *most* of the punctuation or even all of it (including line feeds and carriage returns).

I was most impressed by one particular program on the disk, "Textalker.Blind." This routine allows sight-impaired persons to use a computer with an ease not possible before. With it, the operator can review the contents of the screen by moving an "audio cursor" in any direction and having whatever it encounters spoken aloud.

The manual supplied with the Echo II could have been better. Some portions are almost patronizing in their simplicity, while the technical and advanced information is sparse and vague. Also, the English-to-phoneme dictionary of only 35 words could stand some enlargement.

The future will undoubtedly hold great advances in the speech synthesis field, but until then, the Echo offers some outstanding performance. Although Street Electronics has made speech for the Apple II simple to implement and quite affordable, you will still have to do your share of the work for the product to give its all.

# Spreadsheet Variables

VisiCalc makes playing the "What If?" business planning game simple and fast.

#### by Archie Mason

ne of the most significant and exciting features of VisiCalc, the first of the spreadsheet programs, is its ability to "what-if" with ease and speed. You probably know the joy of preparing a large and complex matrix of sales, expenses, seasonal factors, personnel requirements, and so on, and then being able, with a few keystrokes, to change a few critical entries to see the effect on other entries.

This month I am going to explain a method to speed up this process, enabling you to keep track of the variables you have already "what-iffed" and to quickly re-enter them for another review. Instead of tracking around the model entering the new variables to be examined in the various places they occur, you will be able to preload groups of variables and speed up the printing of the various versions

of the matrix.

I am also going to mention some of the more useful functions of VisiCalc: nested If statements, a variation on the @SUM formula, and some other Visi-Tips (the little shortcuts and hints we feature in *Spreadsheet*, the InterCalc Users Group monthly newsletter).

#### Varying Variables

To speed up "what-iffing" you need an area in the model, preferably at the top, for "matched" groups of variables. Look at Figure 1. It represents the top of a sales profit and loss model. No criticisms, please, of the bookkeeping validity of the model—it's just for illustration purposes.

In preparing for a meeting our operator identified a group of factors to be examined. The first was the sales in the first month of a new sales operation.

Then came the cost of the merchandise slated to be sold—there were various possibilities. The rate at which sales were projected to grow each month was another variable, as was the percent of expected sales to be budgeted for advertising, the commission to be paid the salespeople, and the related cost of making telephone sales, an important contributor to sales and overhead.

The operator in our example made provision for four "sets" or combinations of these variables, and there could have been more (you'll see the limit in a moment). Notice that under each column of factors there is a location labelled Choose, and that in Column B there is an asterisk. It comes from the entry of a 1 in B10, with the format set /F\*. The locations C10 and E10 are similarly set, but are empty. The reason the asterisk is on the left is a peculiarity of VisiCalc-there are some formatting commands that are mutually exclusive. You cannot have an asterisk flush right, for instance, or an integer value flush left. If the offset bothers you, don't use the asterisk, just

			Ŧ				
		A	В	С	D	E	F
	1		VARIABLE	TABLES			CHOSEN
í	2		1.	2	3	4	FACTOR
	3						
	4	START SALES	22000	46000.00	51000.00	22000.00	22000
5	5	COST OF GDS	0.30	0.35	0.40	0.40	.3
· 6	5	INCREASE RT	.05	.075	. 12	. 15	.05
1	7	ADVERTISING	.075	0.15	0,22	0.17	.075
8	3	COMMISSION	0.10	0.17	0.45	0.22	.1
	9	TELEPHONE	0.05	0.20	0.23	0.11	.05
10	0	CHOOSE->	•				_
1	1						

Figure 1. The sets of variables.

Address correspondence to Archie Mason, c/o InterCalc, PO Box 254, Scarsdale NY 10583. A stamped, self-addressed envelope will speed a reply.

#### "Every time you change the variable set, the model displays a 'what-if' result."

	A	В	С	D	E	F	G	Н
1		VARIABLE	TABLES			CHOSEN		
2	.02	1	2	3	4	FACTOR		
4	START SALES	22000	46000.00	51000.00	22000,00	22000		
5	COST OF GDS	0.30	0.35	0.40	0.40	.3		
6	INCREASE RT	.05	.075	. 12	. 15	.05		
7	ADVERTISING	.075	0.15	0.22	0.17	.075		
8	COMMISSION	0.10	0.17	0.45	0.22	.1		
9	TELE PHONE	0.05	0.20	0.23	0.11	.05		
0	CHOOSE-> *							
1								
2		* 4 47/1 4 TO V		W . DO!!	4 DD 77	144 37		. moma
3		JANUARY	FEBRUARY	MARCH	APRIL	MAY	JUNE	TOTA
5	GROSS SALES	22000	23100	24255	25468	26741	28078	14964
6	COST OF GDS	6600	6930	7277	7640	8022	8423	4489
7								
8	GR. PROFIT	15400	16170	16979	17827	18719	19655	10474
0	EXPENSES							
1	JAN GROUD	6						
2	OFFICE RENT	2200	2200	2200	2200	2200	2200	1320
23	SALARIES	6500	6500	6500	6500	6500	6500	3900
4	ADVERTISING	1650	1733	1819	1910	2006	2106	1122
25	COMMISSION	2200	2310	2426	2547	2674	2808	1496
26	TELEPHONE	1100	1155	1213	1273	1337	1404	748
27	ALL OTHER	2200	2200	2200	2200	2200	2200	1320
8								
9	TOTAL EXP.	15850	16098	16357	16630	16917	17218	9906
30				2.2			29. 227	202
31	NET PROFIT	-450	73	621	1197	1802	2437	568
32				_4.1				
33	"CASH FLOW"	-450	-378	244	1441	3243	5680	

	· A	В	С	D	E	F	G	Н
1		VARIABLE	TABLES			CHOSEN		
2		1	5	3	4	FACTOR		
3	START SALES	22000	46000.00	51000.00	22000.00	22000		
5	COST OF GDS	0.30	0.35	0.40	0.40	. 4		
6	INCREASE RT	.05	.075	. 12	. 15	. 15		1
7	ADVERTISING	.075	0.15	0,22	0.17	. 17		
8	COMMISSION	0.10	0.17	0.45	0.22	.22		
9	TELEPHONE	0.05	0.20	0.23	0.11	.11		
0	CHOOSE->			-	•			
1								
2								
3		JANUARY	FEBRUARY	MARCH	APRIL	MAY	JUNE	ATOT
4								
5	GROSS SALES	22000	25300	29095	33459	38478	44250	19258
6	COST OF GDS	8800	10120	11638	13384	15391	17700	7703
7	GR. PROFIT	13200	15180	17457	20076	23087	26550	11554
9	EXPENSES							
1								
2	OFFICE RENT	2200	2200	2200	2200	2200	2200	1320
3	SALARIES	6500	6500	6500	6500	6500	6500	3900
24	ADVERTISING	3740	4301	4946	5688	6541	7522	3273
25	COMMISSION	4840	5566	6401	7361	8465	9735	4236
6	TELEPHONE	2420	2783	3200	3681	4233	4867	2118
7	ALL OTHER	2200	2200	2200	2200	2200	2200	1320
8	TOTAL EXP.	21900	23550	25448	27630	30139	33025	16169
0								
1	NET PROFIT	-8700	-8370	-7991	<del>-</del> 7554	-7052	-6475	-4614
3	"CASH FLOW"	-8700	-17070	-25061	-32615	-39667	-46142	
				-1517 Tu	F-10.7 1.8			

use 1 for yes (chosen) and 0 for no (not chosen). Then you can have them neatly lined up in their respective columns!

On the right side of this area, in Column F, you'll find the factors chosen for review—the ones from Column B. It is the formula in F that brought them there:

@IF(B10 = 1,B4,@IF(C10 = 1,C4,@IF(D10 = 1,D4,@TF(E10 = 1,E4,0))))

This is a nested bunch of If statements and, if you follow along, the formula is easy to understand. VisiCalc is first instructed to assess B10. If the value there is equal to 1, then VisiCalc inserts the value found in B4. If it is not, the program goes on to look for the next instruction, which then calls for the same judgement on C10, and the same subsequent procedure. VisiCalc keeps checking until it finds an asterisk (1), or it finally defaults to a zero. This formula is /Replicated down the column, with the Row 10 items (N)o change, and the bringover items as (R)elative.

In effect, then, you can move any one of columns B through E into Column F by blanking the existing asterisk and inserting it in another column. You are probably way ahead of me by now—the model is instructed to use whatever factor it finds in F for calculating, and every time you change the variable set, the model displays a "what-if" result.

The limit in the number of variable sets I mentioned is, of course, the maximum number of characters in a formula permitted by VisiCalc on the Apple. Assuming that you are working in Rows 1 through 9, which means that the location references in the formula are the minimum length (A1 instead of

Circle 363 on Reader Service card.

#### APPLE / ATARI / COMMODORE MEASURE & CONTROL TEMPERATURE

DISPLAY GRAPHICS HARD COPY OUTPUT ALARMS & SETPOINTS DISK FILE DATA STORAGE

1–256 Sensors
Precise to 1/100 Degree
Complete Software
\$129.00 Package

American Data Cable, Inc. 2864 Ray Lawyer Drive, #205-352 P.O. Box 2212 • Placerville, CA 95667 (916) 622-3465 "When you finally get the variable sets you want available for review plugged into the top, making printouts of the various combinations is easy."

A12, two characters instead of three), then you can have ten columns of variables using the nested @IF style.

#### **VisiTips**

The rest of the model illustrates some VisiTips you can use every day. The entry in B15 comes down from F4, the first of the "variable" variables. The February sales apply the Increase Rate multiplier from F6, the formula being (preceding month + (preceding month times F6)). A five percent increase results. The cost of goods and other variables perform the same way. . Two "what-ifs" appear in Figure 2 and 3. In Figure 2, the result of spending too much advertising money against too few sales-you lose your shirt! When you finally get the variable sets you want available for review plugged into the top, making printouts of the various combinations is easy. Choose the first column of variables.

print, choose another, print, and so on, and the job is done in a few moments.

First VisiTip: The formula in Row 29 is @SUM (Row 20...Row 28). So why do I include all that "white space" and the underlines? In model development it is often necessary to insert rows to add new items. If you start the @SUM range at a point you know you'll never exceed, and end it similarly at a level you will never go below, then inserted rows will always be included in the VisiCalc update of the formula. On the other hand, using an exact @SUM (Row 22...Row 27) means you cannot insert a new item before Row 22 or after Row 27 without remembering to change the summing formula and to replicate it across.

Second VisiTip: See that "Cash Flow" line? It is a running total, adding the earnings for the current month to the accumulated net profit. The first item, in Column B, is a simple bringdown of the net, and the second could be B33 (last month's total) plus C31 (the net for this month). But there is a simpler way. Since in doing an @SUM replication, VisiCalc asks that the relationship be used for both ends of the range, just use (N)o change for the first one and (R)elative for the second. In this way, each successive @SUM makes the range one location longer.

Incidentally, this tip can be used for a number of the VisiCalc functions that ask for ranges. By employing it, for instance, in an @MAX application, you can ask if this is the biggest value so far, rather than merely if this is the biggest item in the range.

Thanks to all of you who have sent letters. I am up-to-date on the replies (to those who sent stamped self-addressed envelopes). Please continue to write if there are things I can help you with.

Circle 8 on Reader Service card.



Big Al here......Me and the boys got sick and tired of listening to all the excuses from my representatives about power problems on their computers. Being in the Book Business, this can get expensive... losing customer records of purchases and payoffs payables.

To remedy this and to keep our agents' heads above the water (so to speak) we got us a truckload of MAYDAYS from SUN RESEARCH.

Even at retail, they are a bargain...only \$325.00 for a 150 watt Uninterruptible Power Supply with voltage regulator and battery. Keeps our computer free of problems caused by brownouts and rypouts blackouts and other bad stuff on the line. And small enough to be moved in case you have to pack up and leave quickly.

So, buy a **MAYDAY**...if you know what's good for you.



#### **MAYDAY** Division

SUN RESEARCH, INC. Box 210, New Durham, NH 03855 603/859-7110 TWX 5102974444

# Franklin's ACE 1000 Runs With The Best!

VisiCalc®, DB Master®, Desktop Plan®—they are all running on the Franklin ACE 1000. Cash flow, budgets, word processing or data base management, business or pleasure, the ACE 1000 runs with the best.

The Franklin ACE 1000 is hardware and software compatible with the Apple® II. Franklin users can choose from an enormous selection of programs—programs that run better on the ACE because it includes 64K of RAM, upper and lower case, VisiCalc keys, a numeric pad and an alpha lock key.

Run with the best. Call or write today for the name of your local authorized Franklin dealer.

Franklin ACE is a trademark of Franklin Computer Corporation. Apple is a registered trademark of Apple Computer Inc. VisiCalc and Desktop Plan are registered trademarks of Visi Corp. DB Master is a registered trademark of Stoneware.

FRANKLIN
COMPUTER CORPORATION
2138 ROUTE 38

Cherry Hill, NJ 08002 609-482-5900 Telex: 837-385

# All-American Program

by Jeffrey A. Mills

This program
has been written
in the
"Spirit of '76,"
Mom,
and Apple pie
for your
July Fourth
celebration!

```
10
    HGR2
20
    FOR S = 6 TO 5 STEP
    HCOLOR=5+(S=5) \times 2
30
    FOR A = 0 TO S:C = B + 12
40
    FOR Y = B TO C
50
    HPLOT 0,Y TO 278,Y
60
70
    NEXT
   B = B + 28
80
90
    NEXT
100 B = 14
     NEXT
110
     HCOLOR= 6
120
     FOR Y = 0 TO 82
130
     HPLOT 0,Y TO 92,Y
140
150
     NEXT
160
     HCOLOR= 7
     FOR Y = 15 TO 71 STEP 14: FOR
170
     X = 10 \text{ TO } 82 \text{ STEP } 8
180 Z = X + 1:T = Y + 1
     HPLOT X,Y TO Z,Y TO Z,T TO X
190
200
     NEXT: NEXT
     FOR V = 770 TO 795: READ N: POKE
210
     V,N: NEXT
     FOR A = 1 TO 6: READ D,F: POKE
220
     768,D: POKE 769,F: CALL 770:
      NEXT
230
     DATA 172,1,3,174,1,3,169,4,3
     2,168,252,173,48,192,232,208
     ,253,136,208,239,206,0,3,208
     ,231,96,7,100,5,70,29,18,10,
     70,9,100,25,148
```

#### 2-WAY-SCROLL / MULTIPLE UTILITY 34.95

BY MARK SIMONSEN

LISTINGS & CATALOGS SCROLL Up AND Down making file names and program lines much easier to access. Arrow-keys control scroll direction. New Applesoft List Format lists each program statement on new line for FAST program tracing and de-bugging.

Variable-Display shows all of a program's strings and variables with current values. Cross-Reference shows line nos. on which each variable & string appears. Bette Renumber/Append lets you merge programs (not just connect end-to-end). Applesoft Auto-Line-Number as you type. Instant Hex/Dec Converter, Program Stats, Cursor Eliminate/Redefine, Free Space-On-Disk...

With 2 Charts: Peeks/Pokes and Tipe & Tricks



## BY BERT KERSEY

SHAPE EDITOR: Keyboard-draw shapes for animation in your programs. Create Proportionally-Spaced
Typefaces with special characters. Six fonts included.
Listable Applesoft demos show you how to animate
graphics and create professional Charts & Graphs.

BYTE-ZAP: Rewrite any byte on a disk for repair or alteration. Load entire sectors on the screen for inspection. Hex/Dec/Ascii displays and input. Educational instructions include experiments for making trick file names, restoring deleted files, changing DOS, etc.

MORE: Useful music, text and hi-res tricks for your programs. Clear educational documentation

(Includes Peeks & Pokes Chart and Tip Book #5)

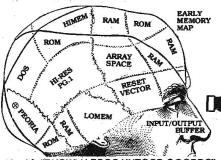
#### APPLE MECHANIC **YPEFACES**

ONLY 20.00

26 NEW FONTS for use with Apple Mechanic programs. Many sizes of fully-editable characters.

BEAGLE MENU: Display only the file names you want from your disks (e.g. only *Applesoft* or only *Locked* files) for fast one-key cursor selection.

(Includes Peeks & Pokes Chart and Beagle Menu)



A\$="RUQWLU RBOC YNTOOB C@OBDC": SPEED=180: VTAB 10: PRINT A\$

FOR X=0 TO LEN(A\$)-1: S=SCRN(X,19): COLOR=S+(S=12)-(S=13)-(SCRN(X,18)>10): PLOT X,19: NEXT X: GOTO 10 20

#### TILITY CIT 21 UTILITIES ON ONE DISK BY BERT KERSEY

ONLY

LIST FORMATTER prints each program statement on a new line. Loops indented with printer page breaks. great Applesoft program de-bugger! Also...

Multi-Column Catalogs for printouts, auto-post Runnumber & Date in programs, put invisible commands in programs, create invisible file names, alphabetize/store info on disk, convert dec to hex or Integer to FP, protect and append programs, dump text to printer...

MORE TOO: 21 Programs Total, a best-seller! (Includes Peeks & Pokes Chart and Tip Book #3)



licro Software inc

4315 Sierra Vista | San Diego, California 92103

#### DOS BOSS DISK COMMAND EDITOR BY BERT KERSEY & JACK CASSIDY

ONLY 24.00

RENAME COMMANDS AND ERROR MESSAGES: "Catalog" can be "Cat"; "Syntax Error" can be "Oops" or anything you want. **Protect your programs**. An unauthorized save-attempt can produce a "Not Copyable" message, or *any* message you want. Also LIST-prevention and one-key program-execution from catalog.

Customize DOS. Change the Disk Volume heading to our message or title. Omit or alter catalog file codes. Fascinating documentation, tips and experiments. Hours of juicy Apple reading material.

Anyone using your dista (booted or not) will be formatting DOS the way you designed it.

(Includes Peeks & Pokes Chart and Tip Book #2)

All Beagle Bros disks are Unlocked, Copyable, and Compatible with Apple\* II. II+ and lie. Don't settle for less.

""APPLE" is a registered trade mark of You-Know-Who.

#### New EL 29.50

20/40/56/70-COLUMNS WITHOUT HARDWARE BY MARK SIMONSEN

PRINT VARIABLE-WIDTH TEXT on both hi-res screens with normal Applecoft commands (including Htab 1-70). Normal, expanded & compressed text with no hardware. 70-columns requires a monitor (not tv).

Add graphics to text or text to graphics. Run your existing Applesoft programs under Flex Text control. Easy to use and compatible with GPLE.®

DOS Tool Kit® font compatibility, or use the supplied Flex Text typefaces. Select up to 9 fonts with control-key commands. Print, List and Catalog in any type style! Custom text character editor included.

(Includes Peeks & Pokes Chart)

## BEAGLE BAG 12-GAMES-PLUS ON ONE DISK BY BERT KERSEY

COMPARE BEAGLE BAG with any one-game locked-up disk on the market today. All 12 games are a blast, the price is right, the instructions are crystal clear, AND the disk is Copyable. You can even change the programs or list them to learn by seeing how they work.

Twelve Games from the Applesoft Ace, Bert Kersey— TextTrain, Slippery Digits, Wowzo, Buzzword, Magic Pack... A great variety that taps your Apple's flexibility. Excellent review in January 83 Softalk (page 148).

BEAGLE MENU too: See "Typefaces" disk

(Includes Peeks & Pokes Chart and Beagle Menu)

#### FRAME-UP HIGH-SPEED DISPLAY UTILITY BY TOM WEISHAAR

ONLY 29.50

MAKE PROFESSIONAL PRESENTATIONS of existing hi-res, lo-res & text frames. FAST hi-res loads in seconds! Paddle or Keyboard-advance frames.

2½-seconds! Paddle or Keyboard-advance frames.

Unattended Shows are optional with each picture arranged and pre-programmed to display from 1 to 99 seconds. Text Screen Editor lets you create black-and-white text "slides" and add type "live" from the keyboard during shows. Mail copies of presentations on disk to friends and associates (and home to Mom!).

(Includes Peeks & Pokes Chart)

#### ACH PRONTO-DOS

GH-SPEED DISK UTIL BY TOM WEISHAAR

ONLY 29.50

ONLY

Put HIGH-SPEED DOS in your Apple's normal memory, Language Card or Apple lie high-memory— Normal **Pronto** 

BLOAD HI-RES IMAGE LOAD 60-SECTOR PROGRAM SAVE 60-SECTOR PROGRAM 3 sec. 4 sec. .. 10 sec. 16 sec. 9 sec. 24 sec. BLOAD LANGUAGE CARD ...... 13 sec. (TEXT FILES: No Change)

Boot the Pronto disk or your updated disks, created with the normal INIT command. Compatible with all DOS commands, G.P.L.E.® and most of your programs.

Pronto-DOS will move DOS to your Language Card or Apple Ile's standard high-memory, giving you 10,000 Extra-Bytes of programmable memory!

ProntoDOS also frees-up 15-extra-sectors per initial-ized disk, almost one full track of disk spacei PLUS: Auto Free-Disk-Space, New "TYPE" Com-

PLUS: Auto Free-Disk-Space, New "TYPE" Comand displays Text File contents, and much more... (Includes Peeks & Pokes Chart)

#### ALPHA PLOT HI-RES GRAPHICS/TEXT UTILITY BY BERT KERSEY & JACK CASSIDY

DRAW IN HI-RES, on both pages, using keyboard OR paddles/joystick. View lines before plotting. Use mixed-colors and Reverse (background opposite) plotting. Fast hi-res circles, boxes and ellipses; filled or outlined.

Compress Hi-Res Images to 1/3 Disk-Space. Super-impose hi-res pages 1 and 2 or re-locate any rectangular image area anywhere on either hi-res page.

Proportionally-Spaced Hi-Res Type with adjustable character size and color. Upper and lower case with no htab/vtab limits. Sideways typing for graphs too.

(Includes Peeks & Pokes Chart and Tip Book #4)

GOTO your local Apple Software Store for Beagle Bros products. If they don't have what you want, tell them to get on the stick by calling Beagle Bros (619-296-6400) or ANY Apple Software Distributor.



## TIP DISK #1 100 TIP BOOK TIPS ON DISK BY BERT KERSEY

ONLY 20.00

100 LISTABLE PROGRAMS from Beagle Bros Tip Books 1-4. Make your Apple do things it's never donel All 100 programs are changeable for experimentation. Includes our Apple Command Chart featuring all Applesoft, Integer Basic and DOS Commands!

(Includes Peeks/Pokes and Command Charts)

#### RUSH the following disks by First Class Mail-

Alpha Plot ... \$39.50 ☐ Pronto-DOS .\$29.50 ☐ Alphechanic .29.50 ☐ Tip Disk #1 ... 20.00 ☐ Beagle Bag ... 29.50 ☐ Typefaces ... 20.00 ☐ Double-Take ... 34.95 ☐ Flex Text ... 29.50 ☐ Add me to mailing list. ☐ Frame-Up ... 29.50 ☐ Already on mailing list.

AT YOUR APPLE DEALER NOW! Or order directly from Beagle Bros-







Visa/MasterCard/COD, call TOLL-FREE Nationwide: **1-800-854-2003** ext. 827 California: **1-800-522-1500** ext. 827 Alaska/Hawaii: **1-800-854-2622** ext. 827

OR mail U.S.Check, Money-Order or Visa/MC# to BEAGLE BROS, 18th-Floor 4315 SIERRA VISTA, SAN DIEGO, CA 92103

Add \$1.50 First Class Shipping, Any-Size Order, erseas add \$4.00. COD add \$3.00. California add 6% ALL ORDERS SHIPPED IMMEDIATELY.

# Save It!

# Making the most of DIF in VisiCalc, VisiPlot & pfs:graph

#### by Trish McClelland

DIF (Data Interchange Format) file is a feature found in many software packages. It lets you transfer data from one file to another within a program, or between different software packages. It is especially useful when you want to save only a portion of the file for insertion in another file.

#### Using DIF in VisiCalc

For example, let's say that you have created a file with column headings that read "Category" and "Jan" through "Aug" (see Table 1). In the Category column you have inserted category names and, across those rows (in the columns identified as months), you have inserted values. You then saved the file with the /SS command.

Now you wish to begin another file, but the column headings and categories remain the same. You can input that information over again manually, or you can load the old file, change the numbers, and save it under a different name. Or you can utilize DIF. This would save only the portions you wish to save, requiring less effort but increasing your productivity.

To do this, you would simply posi-

tion your cursor at the upper left corner of the rectangle you wish saved. Then type /S#. The prompt will read: DATA: SAVE LOAD

Since you are saving a file, you will type the letter S. You are then asked to give a file name. After typing the name of your choice, I recommend that you add the letters .DIF to identify it as a DIF file. This file can only be accessed by the /S# command. After typing the file name, press return. You are prompted for the lower right corner. This is the lower right of the portion you wish saved, not necessarily the lower right of the worksheet. Type in the coordinate or move your cursor to that position, and press return. The

#### DATA SAVE: R, C, OR RETURN

prompt now reads:

This is asking whether you want your data to be saved by rows, columns or return for the default. You would type C if you were saving a column, such as the column of categories in our example; R would be used if you wanted a row saved; return is used if it doesn't matter whether the data is saved in rows or in columns.

Now you are ready to load it into another file. A DIF file can be inserted at any point in your spreadsheet. Simply position your cursor at the desired coordinate and type /S#, this time typ-

ing the letter L for Load. You are then asked the file name, and if you want it loaded by rows, columns or return for the default. This gives you the opportunity to save a column but load it as a row.

A DIF file can be as large or as small as you desire. Values can also be saved, but algorithms will be erased and only the result (the number) will be saved. This uses less of your valuable memory, and therefore increases file capacity.

#### Transferring Files from VisiCalc to VisiPlot

A common use of DIF files is storing data in VisiCalc and loading it into VisiPlot. Before doing this, however, you should know how the various packages define the data.

VisiCale is a calculations package. It operates with a collection of interrelated labels, numbers and formulae. It contains a lot of detail, and usually gives an end result such as totals, net present value, variances, etc.

VisiPlot is a graphics package. Graphs are normally concerned only with the end result (such as totals). It sees all numbers as time related, and interprets all labels (except the first in a series) as zeros. Blanks are also considered zeros. The label at the beginning of the series is interpreted as the name of the file.

Patricia R. McClelland (8283 Greensboro Drive, McLean, VA 22102) writes poetry, murder mysteries and women's features in addition to computer articles.

1903 HEADCOUNT PLANNING MODEL									
CATEGORY	JAN	FEB	MAR	APR	MAY	JUN	JUL	AUG	

LEGAL	30	30	30	31	32	33	33	33	
MKTG.	50	55	56	56	56	57	58	60	
ENG.	70	70	70	72	72	73	73	74	
FINANCE	22	23	24	24	24	24	24	24	
PERS.	10	12	12	15	15	15	16	16	
ADMIN.	25	25	30	32	32	32	32	33	

First you must have the data points you wish to use in VisiCalc as a DIF file. Multiple rows or columns can be stored. Each row or column (depending on the command you gave when storing it) will be considered an independent series.

Let's take another look at our example (see Table 1). If you were interested in plotting this data, you would position the cursor at the word LEGAL before typing the /S# command. If the coordinate you chose as the lower right corner is Administration's headcount for August (33), you will have six independent series. The labels in the category column will become the names of the respective files.

Then load your VisiPlot program with the VisiCalc data disk in Drive 2. When your Main Storage Menu appears, choose LOAD and select the DIF file saved previously.

The program will ask for the periodicity (such as 12 for annually, 4 for quarterly, etc.), the major start (the year), and the minor start (the month).

The example we are working with would be defined as the following:

PERIODICITY 12 1983 MAJOR START MINOR START 1

You have successfully transferred your file from VisiCale to VisiPlot at this point. Now you can remove your Visi-Calc data disk from Drive 2 and replace it with the VisiPlot data disk. Once it has been inserted, you can save your data in a normal VisiPlot file. Do not save data from two different programs on the same disk.

You are now able to treat this file as you would any other VisiPlot file, and edit or plot your series accordingly.

#### Transferring Files from VisiCalc to pfs:graph

The pfs:graph program, like VisiPlot, is a graphics package. Although manufactured by a different "You are now able to treat this VisiCalc file as you would any other VisiPlot file."

company (Software Publishing Corporation), it is compatible with VisiCalc.

We know that VisiCalc operates with a collection of interrelated labels, numbers and formulae; pfs:graph breaks these down into X and Y axes, with the X axis identified as time-related (day, month, year, etc.), as a number or as an identifier (which enables the insertion of words). The Y data is always a number.

First save the VisiCalc data in a DIF file. Then load your pfs: graph with the VisiCalc data disk in Drive 2. When the program is loaded, you will choose option #1 (GET/EDIT DATA) from the main menu. A new menu will appear and you will choose #2 (GET VISICALC FILE). Enter the additional information and press control-C to continue.

The Get VisiCalc File menu will now be displayed on your screen. There is certain information which you still must enter before the transfer of data is complete. The prompt for this information is displayed on your screen at this point. You are asked for the file name (enter it exactly as it was originally typed in VisiCalc), the X and Y data and the X data format.

The X and Y data prompts refer to the location of the data in the DIF file. It does not refer to the original worksheet. For instance, if we saved the first two rows from the example in Table 1, our DIF file would begin at

Table 1. Example of a data file.

JAN and end at 33, ignoring the category column altogether. The first row is the X data and the second row is the Y data. Therefore,

X DATA: 1 Y DATA: 2

The last prompt, X Data Format, is asking you to define the X data. Is it a month, year, number, identifier, or something else? For our example, we will enter M. Then press control-C to continue.

The message READING DATA will appear on your screen, and your data points will be counted. When the data has been successfully transferred to pfs:graph, you will be returned to the main menu. You can then edit, display or print your graph.

When you are storing your data in pfs:graph, remember to remove your VisiCalc data disk and insert the pfs:graph data disk, or your VisiCale data will be erased!

DIF files can be helpful in many different programs. Some advantages are speed, efficiency, error reduction and simplicity. When running out of memory in VisiCalc, I've saved parts of the file in DIF and overlaid them on the spreadsheet, letting me complete the project. DIF files can be used in a multitude of ways, given a lot of imagination and a little flexibility.

Circle 168 on Reader Service card.



10101011010001010:.... One minute you're without, the next you're

up and running! Just plug into your APPLE II PLUS. A neat and complete package.

- Model 600-1 Punch 50cps, rugged
  Model 605 Reader 150cps
- Parallel Interface Board/Cable
- Data Handling Program Code conversion available. TRS-80 package soon. ADDMASTER CORP. 416 Junipero Serra Dr., San Gabriel, CA 91776 213/285-1121.

# **PUT PRICES IN CHECK**

CARTRIDGE RIBBONS FOR

APPLE PRINTERS
NEC 8023A

C. ITOH PROWRITER

\$9.95<sub>EA.</sub> \$107.46<sub>DOZ.</sub>

INNOVATIVE CONCEPTS

#### FLIP'N'FILE

DISC STORAGE BOX HOLDS UP TO 60 DISKETTES **51/4**" **8**"

\$24.95, \$29.95,

**DUAL SPOOL RIBBONS FOR** 

#### OKIDATA PRINTERS

80, 82, 83 92, 93 EA. DOZ

92, 93 84 \$2.77 \$29.92

\$**5.**99 \$**64.**69

#### ANTI-STATIC SPRAY

FULL QUART SIZE WITH DISPENSER

\$**6.**95

1 GALLON REFILL\$19.95

**CARTRIDGE RIBBONS FOR** 

#### **EPSON**

MX-80 MX-100

\$6.99<sub>EA</sub>

\$11.95<sub>EA</sub>

\$86.29<sub>EA</sub>

\$129.06 DOZ

**RIBBONS FOR** 

#### IDS PRINTERS

Α.

DOZ.

440

\$2.77 \$29.92

PAPER TIGER S6.95 S75.06

MICROPRISM \$7.99 \$86.29

PRISM 10.95 118.25

# **MEMOREX DISKETTES**

5'4 SINGLE SIDE - DUAL DENSITY

\$24.99

CARTRIDGE RIBBONS FOR

**COMREX** 

**DAISYWRITER 2000** 

\$2.49 \$26.89 DOZ

# MAXELL DISKETTES

51/4" SINGLE SIDE DUAL DENSITY MD-1

\$29.90

#### DISKETTE STORAGE BOXES

54" - BLUE OR BEIGE

\$2.49<sub>EA</sub>

#### COLOR-CODER

LIBRARY CASE SET

51/4"

8′′

\$**19.**95

\$23.<sup>95</sup>

LABEL SPECIAL

**\$2.**99/

(5K MIN)

1 ACROSS 3 x 15/16 CONTINUOUS LABELS

#### **MOST RIBBONS AVAILABLE IN COLORS TOO!**

CALL OR WRITE FOR OUR SUPPLIES CATALOGUE
ON ORDERS UNDER \$14.00 PLEASE ADD \$3.00 FOR SHIPPING
MINIMUM RIBBON ORDER \$30.00 OR 1 DOZEN



Check-Mate

51 DIAUTO DR. P.O. BOX 103
RANDOLPH, MA 02368




MASS RESIDENTS ADD 5% SALES TAX

IN MASS 617-963-7694 PHONES OPEN 9AM-7PM EASTERN TIME

TOLL FREE 800-343-7706

104 Cider July 1983



# Viva Las Vegas

#### by Larry Bohn

hile watching a friend play a matching game on a TI-99, I decided to write a similar game for my Apple II. But after many changes, my game did not resemble my friend's at all. I had created a slot machine game. It's not a traditional slot machine—you don't use coins—but it is fun anyway.

Begin the game by entering your name and the amount of gambling money you have. This can be any amount. Be prepared to lose it, though. As in Las Vegas, you don't win often.

Your bet must be entered next. A bet of 0 allows you to exit the program giving you your winnings or losses. You cannot bet more money than you have.

The pictures are now selected and displayed in low-resolution graphics. These pictures include oranges, cherries, lemons and, of course, a bag of money. The payoff is calculated, displayed and the new amount of your gambling money is displayed for your convenience. If you have lost all of your money, you are given the opportunity to play again or quit. If you still have some money, you can play slot

Address correspondence to Larry Bohn, 2925 Foxcroft Court One, Topeka, KS 66614.

# Inside Apple Computer Inc., 20525 Mariani Avenue, Cupertino, California 95014 Vol. 1 No. 2

For the authorized Apple dealer nearest you, call 800-538-9696 (800-662-9238 in California.)

#### Fruitful Connections.

There are more people in more places making more accessories and peripherals for Apples than for any other personal computer in the world.

Thanks to those people — in hundreds of independent companies — you can make the humblest 1978 Apple II turn tricks that are still on IBM's Wish List for 1984.

But now we're coming out with our very own line of peripherals and accessories for Apple® Personal Computers.

For two very good reasons. First, compatibility. We've created a totally kluge-free family of products designed to take full advantage of all the advantages built into every Apple.

Second, service and support.



Now the same kindly dealer who keeps your Apple PC in the pink can do the same competent job for your Apple hard-disk and your Apple daisywheel printer.

So if you're looking to expand the capabilities of your Apple II or III, remember:

Now you can add Apples to Apples.

#### A joy to behold.

The new Apple Joystick II is the ultimate hand control device for the Apple II.

Why is it such a joy to use?
With two firing buttons, it's
the first ambidextrous joystick—
just as comfortable for lefties
as righties.

Of course, it gives you 360° cursor control (not just 8-way like some game-oriented devices) and full X/Y coordinate control.

And the Joystick II contains high-quality components and switches tested to over 1,000,000 life cycles.

Which makes it a thing of beauty. And a joystick forever.

## Gutenberg would be proud.

Old Faithful Silentype® has now been joined by New Faithfuls, the Apple Dot Matrix Printer and the Apple Letter Quality Printer.

So now, whatever your budget and your needs, you can hook your Apple to a printer that's specifically designed to take advantage of all the features built into your Apple. With no compromises.

The 7x9 Apple Dot Matrix
Printer is redefining "correspondence
quality" with exceptional legibility.

With 144x160 dots per square inch, it can also create high resolution graphics.

The Apple Letter Quality Printer, which gets the words out about 33% faster than other daisywheel printers in its price range, also offers graphics capabilities. See your authorized

Apple dealer for more information and demonstrations. Because, unfortunately, all the news fit to print simply doesn't fit.



# Ip the creek without a paddle?

Or lost in space? Or down in the dung tons?

Whatever your games, you'll be happy to know that someone has finally come out with game paddles built to hold up under blistering fire. Without giving you blisters

Aprile Hand Controller II game paidles were designed with one recent discovery in mind:

People playing games get excited and can squeeze very, very hard.

So we made the cases extra rugged. We used switches tested to 3,000,000 life cycles. We shaped them for holding hands and placed the firing button on the right rear side for maximum comfort.

So you'll never miss a shot.

### A storehouse of knowledge.

and reliability, you need only store

one word of wisdom:

Apple.

If you work with so much data or so many programs that you find yourself shuffling diskettes constantly, you should take a look at Apple's ProFile, the personal mass storage system for the Apple III Personal Computer.

This Winchester-based 5-megabyte hard disk can handle as much data as 35 floppies. Even more important for some, it can access that data about 10-times faster than a standard floppy drive.

So now your Apple III can handle jobs once reserved for computers costing thousands more.

As for quality



Good tidings for crunchers of numerous numbers:

Apple now offers a numeric keypad that's electronically and aesthetically compatible with the Apple II Personal Computer.
So you can enter

numeric data faster than ever before.

The Apple Numeric Keypad II has a standard calculatorstyle layout. Appropriate, because unlike some other keypads, it can actually function as a calculator.

The four function keys to the left of the numeric pad should be

of special interest to people who use VisiCalc® Because they let you zip around your work sheet more easily than ever, adding and deleting entries.

With one hand tied behind your back.

# Tired of Waiting?



#### THE SYNETIX SOLID STATE DISK FOR THE APPLE, INCREASES SPEED UP TO 1000%.

The Synetix Solid State Disk operates identically to the standard disk drive, but **responds much faster** for programs using disk I/O. The SSD also saves wear on your mechanical drive and diskettes.

The Solid State Disk is **compatible with** DOS 3.3, Pascal, SofTech p-Systems IV.0, IV.1, and CP/M operating systems. Call us for a complete list of compatible software and benchmark results on aforementioned systems.

Two Models are now available at new low prices. The Model 2201 (147K) single disk is now only \$395.00. The Model 2202 (294K) dual disk is \$695.00.

The Model 2201 (147K) is upgradeable to a Model 2202 (294K) by you or by Synetix.



Contact your local dealer, or call:

**A** Synetix Systems Inc. 15050 N.E. 95th Street Redmond, WA 98052 1-800-426-7412

Circle 10 on Reader Service card.

Apple and Apple DOS are trademarks of Apple Computer Inc. CP/M is a trademark of Digital Research.

machine again.

Program lines 20 through 110 create a title block. Lines 120 through 300 accept your bet. Lines 310 through 350 set up the slot machine in low-resolution graphics. Lines 360 to 710 select the shapes for the slot machine in three positions by random numbers. Lines 720 through 880 tally the score.

The payoff amount can be changed with lines 800, 810 and 840. Lines 890 to 970 let you decide to play again or exit the program. Lines 980 through 1340 create the four shapes—a bag of money, a cherry, a lemon and an orange.

The ten variables in the program are:

A Starting Money.

B Gambling Money.

C Amount Bet.

D Picture in First Position.

E Picture in Second Position.

F Picture in Third Position.

G Yes or No to Play Again.

H Amount Won or Lost. X Used to Position Pictures.

Z Your Name.

Good luck!

#### Program listing. Slot Machine.

```
HOME : VTAB (7)
PRINT TAB( 10)"$ $ $ $ $ $
30
              $ $ $ $ "
         PRINT : PRINT
PRINT TAB( 14) "SLOT MACHINE"
          PRINT : PRINT
          PRINT
                       TAB( 15) "CREATED BY"
TAB( 13) "LARRY R. BOHN
          PRINT
         PRINT : PRINT TAB ( 13) "DECEM
            PRINT
            PRINT TAB( 10) "S S S S S
           $ $ $ $ $*
FOR PAUSE = 1 TO 1888: NEXT
             PAUSE
            HOME : FOR PAUSE = 1 TO 200:
           NEXT PAUSE: VTAB (4)
PRINT "TELL ME YOUR NAME.": INPUT
140
Z$
150 PRINT: PRINT Z$;: PRINT ",
HOW MUCH"

160 PRINT "GAMBLING MONEY DO YOU
HAVE?";: INPUT A: PRINT

170 B = A: GOTO 236

180 IF B > 0 THEN 220

190 TEXT: HOME: FOR PAUSE = 1 TO
200: NEXT PAUSE: VTAB (4)

200 PRINT Z$;: PRINT ", YOU'RE B
ROKE, LET SOMEBODY WITH"

210 PRINT "SOME MONEY PLAY OR FI
ND SOME MORE MONEY.": FOR PA
USE = 1 TO 1000: NEXT PAUSE:
GOTO 860
               GOTO 860
            PRINT : PRINT ZS; : PRINT
             YOU HAVE $";: PRINT B: PRINT
             PRINT "HOW MUCH DO YOU WANT
           PRINT "HOW MUCH DO YOU WANT
TO BET?";: INPUT C: PRINT
IF C = 0 THEN 850
IF C = B THEN GOTO 300
IF C < B THEN GOTO 300
IF C > B THEN FRINT "YOU DO
N'T HAVE THAT MUCH MONEY,"
PRINT "PLACE YOUR BET AGAIN.
 260
            FOR PAUSE = 1 TO 1250: NEXT
PAUSE: GOTO 180
FOR PAUSE = 1 TO 250: NEXT P
             AUSE
            COLOR= 15
FOR N = 13 TO 25
```

Listing continued.

```
Listing continued.
      HLIN 0,39 AT N
      NEXT N
350
            PIC1=D
       REM
370 D = INT ( RND (1) * 9) + 1
380 X = 0
      IF D = 1 THEN 980
      IF D = 2 THEN 1090
IF D = 3 THEN 1180
IF D = 4 THEN 1270
400
410
       IF D = 5 THEN D = 2: GOTO 10
       IF D = 6 THEN D = 3: GOTO 11
440
       IF D = 7 THEN D = 4: GOTO 12
450
       IF D = 8 THEN D = 2: GOTO 10
460
       IF D = 9 THEN D = 4: GOTO 12
470
      REM
              PIC 2=E
480
            INT ( RND (1) * 9) + 1
     X = 13
500
       IF
           E = 1 THEN 980
       IF E = 2 THEN 1090
IF E = 3 THEN 1180
520
530
           E = 4 THEN
                          1270
       IF E = 5 THEN E = 2: GOTO 10
550
       IF E = 6 THEN E = 3: GOTO 11
560
570
       IF E = 7 THEN E = 4: GOTO 12
580
       IF E = 8 THEN E = 2: GOTO 10
       IF E = 9 THEN E = 4: GOTO 12
590
       70
       REM PIC 3=F
            INT ( RND (1) * 9) + 1
610 F
    F = IX = 26
620
      IF F = 1 THEN 980
IF F = 2 THEN 1090
IF F = 3 THEN 1180
IF F = 4 THEN 1270
630
640
650
660
       IF F = 5 THEN F = 2: GOTO 10
680
       IF F = 6 THEN F = 3: GOTO 11
       IF F = 7 THEN F = 4: GOTO 12
700
       IF F = 8 THEN F = 2: GOTO 10
       IF F = 9 THEN F = 4: GOTO 12
710
       IF F = E THEN 740
720
       IF D < > E THEN 820
IF D = F THEN 760
740
       IF D < > F THEN 820
IF D = 1 THEN GOTO
IF D = 2 THEN GOTO
                            GOTO 840
760
                            GOTO 800
       IF D = 3 THEN GOTO 810

IF D = 4 THEN GOTO 800

PRINT "YOU WON $";:C = C * 5

: PRINT C: FOR PAUSE = 1 TO
780
        1500: NEXT PAUSE:B = B + C: GOTO
       180
810
       PRINT "YOU WON S"; :C = C *
       5: PRINT C: FOR PAUSE = 1 TO
1500: NEXT PAUSE: B = B + C: GOTO
       180
820
       PRINT "YOU LOST $";: PRINT C
          FOR PAUSE = 1 TO 1000: NEXT
       PAUSE
830 B = B - C: GOTO 180
840 PRINT "YOU WON S";:C = C * 1
00: PRINT C: FOR PAUSE = 1 TO
1500: NEXT PAUSE:B = B + C: GOTO
850
       TEXT : HOME
       IF A > B THEN PRINT "SORRY,
860
         BUT YOU LOST $"; :H = A - B:
        PRINT H
       IF A < B THEN PRINT "YOU WO
N S";;H = B - A: PRINT H
FOR PAUSE = 1 TO 1500: NEXT
880
       PAUSE: PRINT
PRINT "DO YOU WANT TO PLAY A
GAIN? (YES OR NO)": INPUT G$
890
       IF G$ = "YES" THEN GOTO 940
900
       IF G$ = "Y" THEN GOTO 940
IF G$ = "NO" THEN GOTO 950
IF G$ = "N" THEN GOTO 950
FOR PAUSE = 1 TO 150: NEXT P
920
940
        AUSE: HOME : VTAB (6): GOTO
       PRINT : PRINT "THANK YOU FOR
950
         PLAYING 'SLOT MACHINE'
960
       FOR PAUSE = 1 TO 750: NEXT P
        AUSE
970
       GOTO 1360
       REM JACKPOT-1
980
       COLOR= 8: PLOT X + 6,15: HLIN
X + 6,X + 7 AT 15: HLIN X +
6,X + 8 AT 16: HLIN X + 5,X +
        9 AT 17
```

```
HLIN X + 4,X + 5 AT 18: HLIN X + 7,X + 10 AT 18: HLIN X + 3,X + 4 AT 19
HLIN X + 2,X + 4 AT 20: HLIN X + 6,X + 8 AT 20: HLIN X + 2,X + 4 AT 21: HLIN X + 8,X +
1000
             HLIN X + 2,X + 6 AT 22: HLIN X + 8,X + 10 AT 22: HLIN X + 2,X + 4 AT 23: HLIN X + 8,X + 10 AT 23
               10 AT 21
1020
             10 AT 23

HLIN X + 2,X + 5 AT 24: HLIN
X + 7,X + 10 AT 24: COLOR= 1
2: PLOT X + 6,18

HLIN X + 5,X + 7 AT 19: PLOT
X + 5,20: HLIN X + 5,X + 7 AT
21: PLOT X + 7,22: HLIN X +
5,X + 7 AT 23

PLOT X + 6,24
1030
1040
                PLOT X + 6,24

IF X = 0 THEN GOTO 480

IF X = 13 THEN GOTO 600

IF X = 26 THEN GOTO 720
1050
 1060
1070
 1080
                REM LEMON-2 OR 5 OR 8
COLOR= 13
 1090
1100
              HLIN X + 5,X + 7 AT 15: HLIN
X + 3,X + 9 AT 16
HLIN X + 2,X + 10 AT 17: HLIN
1110
1120
                 X,X + 12 AT 18
HLIN X,X + 12 AT 19: HLIN X
1130
              + 2,X + 10 AT 20
HLIN X + 3,X + 9 AT 21: HLIN
1140
              X + 5, X + 7 AT 22
                 IF X = 0 GOTO 480
1150
                 IF X = 13 GOTO 600
IF X = 26 GOTO 720
1180
             REM CHERRY-3 OR 6

COLOR= 1

HLIN X + 4,X + 6 AT 16: HLIN

X + 3,X + 7 AT 17

HLIN X + 2,X + 7 AT 18: HLIN

X + 1,X + 9 AT 19: HLIN X +

1,X + 10 AT 20

HLIN X + 1,X + 10 AT 21: HLIN

X + 2,X + 10 AT 22: HLIN X +

3,X + 9 AT 23: HLIN X + 4,X +

8 AT 24
                 REM
                             CHERRY-3 OR 6
1200
1210
1220
                   AT 24
              COLOR= 4: HLIN X + 11,X + 1
2 AT 15: PLOT X + 10,16: PLOT
1230
              X + 9,17: PLOT X + 10,16

X + 9,17: PLOT X + 8,18

IF X = 0 GOTO 480

IF X = 13 GOTO 600

IF X = 26 GOTO 720
 1240
 1250
 1260
                 REM ORANGE-4 OR 7 OR 9
COLOR= 8: HLIN X + 6,X + 7 AT
 1280
1290
             PLOT X + 6,15: PLOT X + 6,1
6: COLOR= 9
PLOT X + 5,16: PLOT X + 7,1
6: HLIN X + 4,X + 8 AT 17
HLIN X + 3,X + 9 AT 18: HLIN X + 2,X + 10 AT 19: HLIN X + 2,X + 10 AT 20: HLIN X + 2,X + 10 AT 21
HLIN X + 3,X + 9 AT 22: HLIN X + 4,X + 8 AT 23: HLIN X + 5,X + 7 AT 24
IF X = 0 THEN GOTO 480
                 PLOT X + 6,15: PLOT X + 6,1
1300
1310
               IF X = 0 THEN GOTO 480
IF X = 13 THEN GOTO 600
IF X = 26 THEN GOTO 720
 1330
                                                              GOTO 600
GOTO 720
 1340
  1350
                 END
```

#### **MEMOREX** FLEXIBLE DISCS WE WILL NOT BE UNDER-SOLD!! Call Free (800)235-4137 for prices and information. Dealer inquiries invited and C.O.D.'s accepted VISA PACIFIC 0 **EXCHANGES** 100 Foothill Blvd. San Luis Obispo, CA 93401. In Cal. call (800)592-5935 or 805)543-1037

Circle 31 on Reader Service card.

Circle 85 on Reader Service card.

# High Grade Electronic Components

AT YOUR FAVORITE COMPUTER STORE NOW!

Let the Ø-force be with you!

SCOURS I

#ZFII \$34.95

M SCOOTER Ø-FORCE TWIN-PORT

Two Ø-force sockets save fragile plug pins on game accessories. Slide switch to go from port to port. 3-foot cable and pressure sensitive backing for easy mounting. Ø-FORCE X-PORT. Single socket exter-

nal game port (#ZFXP-3): \$20.00

Centralize and protect your BBBBBBA power!

#SSP-6 \$47.95

#### SCOOTER GUARD-IT™ CONTROL CENTER

Surge Protected Outlet Strip

Scooter's Guard-it six-outlet strip offers surge protection plus one-switch power control of all computer components. Rated at 15 amp, 125 volts. Maximum spike current: 4000 amps. Clamping spike voltage: 350. Power indicator light. Push-to-reset protected circuit breaker. 6-foot grounded cord. UL listed.

Get the connection!

#DB25P-4S \$21.75



#### **D-SUBMINIATURE** CABLE ASSEMBLY

4-ft, cable with 25-pin male to male or male to female connectors. Compatible with serial printers.

#DB25P-4P: \$19.95 CENTRONICS-TYPE ASSEMBLIES 4-ft. cable (#CCAP4S): \$29.80 6-ft. cable (#CCAP6S): \$32.95

4-ft.(#CCAP4P):\$29.80 6-ft.(#CCAP6P):\$32.95

Other SCOOTER products:

- cable assemblies
   connectors
- · semiconductors · switches
- · integrated circuits & sockets
- electronic components & hardware

1-783

#### FREE SCOOTER™ T-SHIRT!

SEND proof of purchase (sales receipt) for Scooter merchandise...

OR SEND the name of your computer dealer if he does not carry the Scooter™ High Grade Electronic Component line...

WITH THIS COUPON and your name, address and T-shirt size to:

ohm/electronics 746 Vermont St., Palatine IL 60067

# Word Processing The Easy Way

Warmed up Apple Pie...Software, like food, can be better the second time around.

by Sandra M. Abernathy and Timothy J. Pettibone

lie Writer is an updated version of Apple Pie, a word processing program developed by Thomas Crosley and originally sold by Programma International. Hayden Book Company (50 Essex St., Rochelle Park, NI 07662) recently acquired rights to the program, changed the name, totally rewrote the manual and added some modifications to the program to increase its versatility. All files written under Apple Pie are compatible with Pie Writer. A synopsis of the program changes has been included at the beginning of the manual for those who are familiar with Apple Pie. Pie Writer is unlocked and owners should make backups of the original disk before using the program.

With the new manual and the tutorial on disk, a novice to the world of desktop computers can learn to produce reports, charts, tables and letters quickly and easily. In addition, the program is powerful enough to satisfy most users' needs. The ability to produce personalized form letters, mailing labels and to communicate with other computers may be of particular interest to many readers.

Pie Writer requires an Apple II microcomputer with Applesoft and 48K memory as well as a disk drive and printer. It can support multiple disk drives, special types of printer interface cards and printers, lowercase and shift key adaptors, 80-column boards, and a doubletime spooler. Underlining and boldface printing are possible if the user's printer has these capabilities.

#### The Manual

The quality of documentation and its relative ease-of-use is an important part of any complicated piece of software. Hayden Book Company has arranged Pie Writer's manual so that needed information can be found easily by using the chapter tab feature, or by examining the table of contents, the index or the reference card. The latter is a list of all command processor, text editor and text format commands. In addition, a Help program has been included on the disk.

Chapters are arranged in order of user expertise. Ideas are explained clearly throughout, but more detailed explanations are found in earlier chapters. The first three chapters, Introduction (turning on the Apple and accessing the System Menu), Pie (editing text, loading and saving files) and Format (formatting text and printing), along with information on the disk, are an extensive tutorial to introduce the new user to the word processing system. Upon completion of these chapters, the user should be able to perform routine word processing tasks.

Information within these chapters is organized for quick reference. A single idea is presented and discussed; the user is directed to practice the idea on the computer, and then the command and its definition are summarized. All commands are printed in boldface type throughout the manual to help the user spot them easily.

The fourth, fifth and sixth chapters. Configure, Reference and Advance Topics, are the three that a knowledgeable user would turn to first. Configure contains information to customize Pie Writer to fit the user's particular hardware and printing needs. The two configure programs on the disk are completely menu-driven and each option is clearly explained in the manual. The user can return to the configure programs and modify information as needed. Pie Configure allows the user to enter information

Timothy J. Pettibone, Ph.D., Professor of Educational Management and Development, has taught courses in computer applications and management technology for the past several years as well as giving workshops for teachers and administrators. In addition, he is the publisher/editor of Software Critic.

Sandra M. Abernathy, Ph.D., teaches courses in educational applications of computers and gives workshops for teachers and administrators in the public schools and at the post-secondary level. In addition, she uses her personal Apple II Plus for developing materials and for consulting projects.

# "The program has not been changed radically. However, there is one new feature that may save the user hours of grief."

about the interface card used with the printer, lowercase display, shift key modification, doubletime spooler, bell column, tab placements and other Pie features.

Format Configure permits the user to take advantage of the special features of particular printers and to set overall page specifications. If the user has a Diablo 1620, Qume Sprint 5, NEC Spin 5510, Epson MX-80 or Centronics 737, one keystroke will automatically enter the necessary information for the particular printer. If the user has a different printer or wishes to override the standard commands, information about printer initialization, high bit set on output, line feed after return, underline and boldface capabilities, and page stop may be entered manually.

Page formatting is also part of the Format Configure program. Top, bottom and side margins as well as heading and footing margins, right margin justification, page length, line length, line spacing, paragraph indentation and spacing and paragraph need value can be set here. All text format settings can be overridden within a specific text by entering imbedded commands within that text. The latter ability enables the user to set general page formats and not have to return to the Configure program if a particular text needs different settings.

Chapter Five, Reference, is an extensive summary of all Command Processor, Text Editor and Text Format commands used during text production and printing. Specific information in the chapter can be located quickly by looking in the Table of Contents or the Index. Information contained in this chapter will be discussed in the following section.

The final chapter, Advanced Topics, discusses the production of personalized form letters and mailing labels; the programmed interruption of the printing process to change print wheels, etc. or to enter information from the keyboard; and the use of shell files for frequently used functions and the transmission of files between computers. Information about a shift key modification and address tables are also found in this chapter. The latter is included to aid those who wish to write

their own programs to use in conjunction with Pie Writer.

The Program

Pie Writer consists of the two configure programs discussed earlier, the Pie Text Editor program, where all text entry, editing and formatting as well as loading and saving of text material takes place and the Format Text Processor program that sets up printing options and initiates printing. The latter program, like the Configure programs, is menu-driven and allows the user to specify the number of copies to be printed, whether the whole or a portion of text is to printed and whether printing is to be continuous or a page-by-page process. Files can be called from the disk or from the com-

"Hayden rewrote the manual and added some modifications to the program to increase its versatility."

puter's memory and can be "printed" to the monitor, the printer or the disk. A printed copy can be any length since a series of binary files can be printed sequentially if an imbedded command is added at the end of each to indicate the next file.

The text editor program has not been changed radically. However, one feature has been added to the current program that may save the user hours of grief. The command processor now displays the name and size of the file currently in memory as well as the amount of memory still remaining. Armed with this information the user no longer has to guess the name of the current file when it is time to save. This feature should also keep the user from saving the current file under the name of another, existing file on disk, thereby erasing the other file. In addition, if the user wishes to save the modified text under the original name, he need only type "S?" and the file will be saved under the displayed name. This feature eliminates the problem of typing the name incorrectly.

Pie Writer has several other additions that make the program more useful. One, you can now write comments during text entry that will not be printed. This feature can be used to specify the previous and succeeding files in a multifile product. Two, the literal text, complete with imbedded commands, can be printed out. This is helpful as a reference if a complicated or little-used sequence of commands is used to produce a particular format. Three, the formatted text can be saved to disk. This may be useful if you wish to send a formatted copy of the text to another computer at a later time. Four, when editing text, you can now move from the end of one line to the beginning of the next and vice versa much more easily.

Pie Writer has a versatile and powerful text editor. The program is not menu-driven as are the others in the system. This means that text entry as well as text editing and formatting can be accomplished without moving to different parts of the program. The lack of good documentation had made the earlier version, Apple Pie, difficult for the beginner to use. The present documentation has corrected the problem and now information about commands is easy to find and understand.

After entering Pie Text Editor, the command processor portion of the program will display the current file name, the length of the file, the amount of memory left for further text entry and the word, Command, followed by a question mark. From this point the user can load and save text material in either text files or binary files, enter a file that has been loaded into the computer's memory, begin a new file, call the Help program, the catalog or a machine language routine, enter the Apple system monitor, transfer to the Text Format program, or quit.

Text is displayed within a window during text processing. The window consists of a rectangle 21 lines long by 38 columns wide, or 78 columns for computers with an 80-column board. A status line is displayed beneath the window and shows information about the line number, type of entry mode and other information. As the user

types in text, lines scroll up and off the screen. About thirteen to fourteen double spaced pages of straight text can be stored in a single binary file.

There are three text entry modes, Manual, Wrap (PPWRAP) and Indent, which can be used as needed. Manual mode is used to enter tables and other information that must be printed as entered. Current column numbers are displayed on the status line to aid the user. A total of 64, or 128 columns for 80-column boards, are available to you by moving between two horizontal, overlapping windows.

Wrap mode is used for straight text entry. The user does not move between windows when using this mode because words are automatically wrapped around to the next display line when there is not enough room at the end of a line. The return key is pressed at the end of each sentence to produce a double space between sentences in the printout. When printed, the lines will be the length prescribed by format commands.

Indent mode is used to set automatic hanging indents for special types of text entry such as outlines and some types of programming. Hanging indents can also be set up with imbedded commands when in Wrap mode. Text entry modes can be exchanged easily by pressing appropriate keys.

Commands are accomplished by pressing appropriate keys to move the cursor, insert and delete characters or lines, search and find or search and replace characters, move or copy blocks of text and automatically insert preprogrammed character strings during text entry as well as split and rejoin lines. These commands are fairly logical keystrokes. For instance, control-I inserts a line, control-P inserts or deletes characters within a line, a diamond pattern of four keys, E (up), S (left), C (down), F (right), along with the control key allow the user to move the cursor horizontally or vertically over the text to arrive at a location. Other control commands allow the user to move the cursor from one end of the display line to the other or from one screen to another with a single keystroke sequence. An advantage of Pie Writer is that the user can perform the same function in a variety of ways. 112 Cider July 1983

The beginner, with a limited Pie Writer vocabulary, is capable of accomplishing the same task as an advanced user, although possible in a less efficient fashion.

Imbedded commands are used to signal special formatting within the text. Commands are placed on a line by themselves, begin with a period, and signal a change in format for one or more succeeding display lines. Examples of frequently used imbedded commands are .IN (indent), .BP (begin new page), .PP (begin paragraph), and .CE (center), .LL (line length) and LS (line space). Some imbedded commands use numbers to indicate the number of lines that should be processed using this command; .CE is one of these. For instance, .CE 2 would command the next two display lines to be centered. Unless a number is typed after the command, the number is assumed to be one. Other commands set up a temporary format until a further command is written. For instance, .IN 5 moves the left margin five columns to the right until another .IN is encountered; .IN +3 moves the margin an additional three spaces to the right; .IN - moves it to the left three spaces and .IN restores the original margin.

#### Summary

Pie Writer has very good documentation, an excellent software program, the ability to produce personalized form letters and mailing labels and to send and receive text files, as well as an attractive price (\$149.95). The owner has the ability to back up copies of the disk for personal use. Two features Pie Writer lacks, which may be important to some readers, are ghost hyphenation and the ability to produce double column text. Very few word processors have all the features a user desires. For those familiar with Apple Pie, the new Pie Writer will prove to be a more convenient and versatile tool particularly because of the printer support and the text name display during the save procedure. The manual is certainly a tremendous improvement over the old one. For those looking for a first word processing system, Pie writer, with its excellent tutorial and powerful text processing system, should be given serious consideration.

### MORE MICROTEK COMPUTER PRODUCTS THAN EVER BEFORE.

FOR APPLE/FRANKLIN & other look-a-likes" (APPLE He Con

DUMPLING-GX Hi-Resolution Graphics Parallel Printer Interface Card with Graphics Features for all major

printers

**DUMPLING-64** 64K Spooler Buffer for Text, Block and Dot Addressable Graphics.

Works with all major printers **BAM-128** 64K/128K Memory Card **128K Disc Emulation System** Q-DISC MAGNUM-80 80 Column Video Card VISI-PAC

A BAM-128, a MAGNUM-80, and Software for maximum use of your VISICALC Spreadsheet

RV-611C 7 or 8 BIT Parallel Printer Interface Card

**RAINBOW-256** RGB Board with 256 Output Colors to monitor

BAM-16MM 16K Card with Memory Management System (MOVE-DOS)

VIZ-E-EXPAND Visicalc Expansion Software VIZ-E-EXPAND 80 Adds 80 Column Features to VIZ-E-EXPAND

#### FOR THE IBM PC

The HAL Series of IBM compatible memory boards: HAL-64, 128, 192, 256 Memory Expansion without Parity

HAL-64P, 128P, 192P, 256P Memory Expansion with Parity

The HAL Parallel Printer Cables The HAL Utility Software Package

#### THE VIC-20 and COMMODORE 64

VIM-8/16 8K or 16K Memory Expansion

VIM-0 **EPROM/RAM User Definable** Module

CC-2064 Parallel Printer Cable & Software for the VIC-20/64

FOR ATABI 400 and 800 COMPUTERS AMR-16 16K Memory Card for Atari

AMB-32A 32K Slot Independent Memory Card

ATC-P Atari Parallel Printer Cable ATC-S Atari Serial or Modern Cable ALSO

SCAMP SERIES RS-232C Serial Interface Cables 6', 10', 25'

 Stand-alone Printer Buffers with Auto Serial/Parallel Conversion up to 256K!

Serial Dumplings—with and without Buffer.

MICROTEK products carry a 2 Year Warranty and are available from your local Dealer. For your Dealer's name or for further details call MICROTEK.

#### MICROTEKinc.

9514 Chesapeake Drive San Diego, CA 92123 (619) 569-0900

> Toll Free Outside CA (800) 854-1081 TWX 910-335-1269

BAM-16, DUMPLING-GX, DUMPLING-64, HAL, MAGNUM-80, Q-DISC, RV-611C, and SCAMP are trademarks of Microtek, Inc. APPLE and APPLE II are registered trademarks of Apple Computer, Inc. ATARI 400 & 800 are trademarks of Atari, Inc. CP/M is a registered trademark of Digital Research, Inc. IBM P.C. is a trademark of IBM. VIC-20 is a trademark of Commodore Business Machines, VISICALC is a trademard of VisiCorp. Z-80 is a trademark of Zilog, Inc. © Microtek, 1983

# IF YOU HAVE A GRAPHICS PRINTER YOU MUST HAVE A GRAPHICS INTERFAC

# UMPUMG-GX

The Dumpling-GX is a DIP Switch Selectable Dual Hi-Resolution Graphics Screen Dump parallel interface card for Apple computers and most popular printers.

At the flick of the DIP switch, The Dumpling will interface with: APPLE = EPSON = NEC = IDS\* = ANADEX = C-ITOH = PMC = CEN-TRONICS - OKIDATA - MANNESMANN **TALLEY** 

Selectable Strobe and Acknowledge polarities allow use with any 8-bit parallel printer in text and block graphics mode.

Microtek's proprietary on-board firmware enables the **Dumpling-GX** to establish intelligent communication between your Apple computer and your printer. Simple commands allow:

- Selection of your printer by DIP switch.
- Selective Dump Page 1, Page 2, or both in either text or graphics mode.

  • Chart Recorder Simulation.

- Left & Right Margin Control.Line Length/Page Length Selection.
- Block graphics via 8th bit Control.
  Printer bell Control.
- Skip over Perf.
- 90 degree Rotation.
- Double Size Graphics.
- Emphasized Graphics Print.



\*With special PROM and cable


The **Dumpling-64** is the next logical extension to the industry standard Dumpling-GX parallel interface card, allowing the computer to DUMP vast quantities of data into the Dump**ling-64** for later printing, thus freeing up the computer for additional tasks.

The Dumpling-64 allows full use of all Dumpling-GX features. In addition to the standard graphics features, the Dumpling-64 offers:

- Buffer sizes from 0 K to 64K. User upgrad-
- Graphics Dumps to Buffer. Page 1 and/or 2.
- Multiple Consecutive Screen Dumps to Buffer.
- Software reset to clear Buffer.
- "Space Compression" saves valuable memory taken up by 'spaces' in text or spread
- Automatic Buffer Size Recognition.
- Pause while printing-immediate.
- Pause while printing-delayed.
- Resume printing.
   REMOTE pause-immediate: hooks up to telephone, switches—etc.

  • Buffer ON/OFF control.
- INSERT text editing capability with Pause and Buffer ON/OFF control.





U 0

# Compute While You the Buffer that

#### MICROFAZER PUTS YOU BACK TO WORK

Your computer helps you work fast. Unless the printer is running. Then it doesn't help you work at all. It won't let you enter data or process information. It simply won't compute.

That's where Microfazer by Quadram comes in. It's the print buffer that frees your computer. And lets you keep right on working.

# THE BUFFER THAT REMEMBERS IT ALL

Microfazer stores data from your computer in its own memory, then sends it to the printer at the proper er rate.

You don't have to worry about losing vital information because of limited buffer space. Because Microfazer starts with 8K of memory and is expandable to 512K—a full half-megabyte. So it can keep pace with your needs. Now, and in the future.

# THE ANY COMPUTER, ANY PRINTER BUFFER

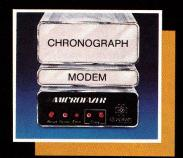
Microfazer is perfect for any buffer task. Word Processing. Accounting. Graphics.



Available at retail stores worldwide.

# Print with Microfazer, Remembers It All.

You name it. And it's perfect with any enhancement. Printers. Plotters. Even modems.



You'll find Microfazer in a variety of models and sizes. Some stand alone while others are stackable. There's one that

snaps onto the back of the popular MX Series Epson printers. And another that plugs inside an Epson MX or FX.

There's a Microfazer to interface incompatible devices. And for any data transmission need. Serial or parallel.

#### **QUADRAM REMEMBERS TOO**

Whatever your system, Quadram has a buffer to handle it. Including Microfazer's counterpart: Interfazer, for buffering and controlling up to eight computers with one or two printers.

Quadram didn't forget the hardware features either. The Ready LED, manual Reset and Pause/Copy buttons are all part of the Quadram Quality tradition.

#### A PRICE YOU'LL GO FOR

You'll be glad

to know that you can get Microfazer backed by Quadram Quality at a price that won't stop you from own-





ing one. Parallel to parallel versions start at \$159 (8K). Serial to parallel, parallel to serial and serial to serial versions start at \$199.



MICROFAZER, THE PRINT BUFFER THAT REMEMBERS IT ALL



QUADRAM CORPORATION An Intelligent Systems Company

4357 Park Drive / Norcross, Ga. 30093 / (404) 923-6666 TWX 810-766-4915 (QUADRAM NCRS)

# ORCA/M:

# A Powerful New Tool For Software Development

Shift into high gear with this new assembler package that makes machine coding as easy as Pascal.

by Randel B. Reiss

few months ago I decided to do what any healthy red-blooded American teenager wants to do. I decided to start my own computer game software company. I was careful to look into all the available assemblers. I didn't want to start work developing the next Pac-Man unless I knew I was

using the best assembler there was.

Parker Brothers had just started developing for the Atari VCS using a Digital VAX unit with an incredible 6502 assembler and a six-digit price tag. For a while I had used various macro assemblers but still envied the power my little Apple system lacked. Hayden Software heard my cry. "The Greatest Assembler in the World" is how the ads read. Doubtful? Don't be. The new Hayden ORCA/M macro assembler package finally does justice to the hidden power of the Apple computer and provides the full power of a mainframe system to your home computer.

I brought home my demo copy of ORCA/M and, being a true computer hacker (not reading the instructions), began to examine the files on the three accompanying disks. I was impressed to find that full source code on the system was at my disposal, including

#### Table 1. Macro library.

#### FLOATING POINT

Absolute Value

Character Input Integer

Add

Change Sign Convert from 4 Byte

Input Subtract

Natural Logarithm Random Number

Sine Tangent

Set Floating Point Error

#### Arc Tangent

Convert to 4 Byte Integer

Exponent Divide

Convert to Floating Point

Multiply Output **Integer Function** Raise to a Power Sign Function

Square Root Convert to Integer

#### DOUBLE PRECISION FLOATING POINT

Convert Double to Single Precision

**Absolute Value** Tangent Cosine Exponent

Convert to a 4 Byte Integer Convert from Integer

Natural Logarithm

Input

Raise to a Power Sine Function

Subtract INTEGER MATHEMATICS

2 Byte Add

Convert 2 Byte to 4 Byte

2 Byte Divide

2 Byte Integer Absolute Value

2 Byte Input

2 Byte Sign Function

Convert Single to Double Precision

Addition Change Sign Division

Convert to Integer

Convert from a 4 Byte Integer

**Integer Function** Multiply Output Sign Function Square Root Tangent

4 Byte Add

Convert 4 Byte to 2 Byte

4 Byte Divide

4 Byte Integer Absolute Value

2 Byte Integer Output

2 Byte Square Root

Table continued.

Address correspondence to Randel B Reiss, 15 Temple St., W. Roxbury MA 02132.

macro libraries (see Table 1). Eventually resorting to reading the manual I began to realize that ORCA/M was in fact a true environmental operating system that made machine coding as easy as Pascal. The user has full control of DOS functions such as CATALOG, RE-NAME, DELETE and COPY, all with a wildcard option. Deleted files can even be RESTORED if the implied disk sectors have not been damaged. Disk sector tracks can be read, changed and written to, all without leaving the ORCA/M monitor (see Table 2).

Finally it came time to type up some source code and see what this assembler could do. I jumped into the system editor. I wish that all text editors had the same function keys so I wouldn't have to get used to a new command set every time I tried to use a new editor.

> "What would you expect from the people who brought the world Pie Writerof course, powerful source code editing."

ORCA/M's commands are given in Table 3. But it certainly was a pleasure to come from using Merlin's line editor to a full page text editor. What would you expect from the people who brought the world Pie Writer-of course, powerful source code editing.

As I began to use the system environment I became more familiar with it and discovered some of its advantages and faults. One of the drawbacks of the system is the need for two disk drives to easily operate the system from editor to assembler to linker. This brings me to an interesting asset of the system: it lets the user reassemble the operating system to custom fit his system's disk drives, printer, 80-column board, or a calendar/clock card.

#### Table continued.

4 Byte Input

4 Byte Sign Function

2 Byte Modula Function

2 Byte Multiply

2 Byte Subtract

#### LOGIC AND BRANCHING

2 Byte Arithmetic Shift Left Branch If Greater Than

Decrement and Branch Not Equal

Decrement and Branch If Plus

2 Byte Decrement

Jump If Carry Clear

Jump If Equal

Jump If Greater Than or Equal

Jump If Less Than

Jump If Not Equal

Multiple Arithmetic Shift Left

#### INPUT AND OUTPUT

Write Character

Set Flashing Character

Horizontal Tab

Set Inverse Character

Print A,X as Hex

Print Accumulator as Hex

Print 'ERR'

Set Prompt Character

Print Centered Character

**Print Number String** 

Vertical Tab

Set Window Left Edge

Set Window Width

Write Centered Character

#### LOW RESOLUTION GRAPHICS

Clear Screen

Read Graphics Screen

Plot a Point

Set Display to Low-Res Graphics

#### HIGH RESOLUTION GRAPHICS

Clear Graphics Page

Draw a Line

Display High-Res Graphics

Plot High-Res Point

#### MISCELLANEOUS MACROS

Sound Apple Bell

Define a Word Load Memory

Set Display to Page 1

Read a Paddle

Save Registers

Pause for a While

4 Byte Output

4 Byte Square Root

4 Byte Modula Function

4 Byte Multiply

4 Byte Subtract

Branch If Less Than or Equal

2 Byte Unsigned Compare

2 Byte Decrement and Branch Not Equal

2 Byte Logical Shift Right

2 Byte Increment

Jump If Carry Set

Jump If Greater Than

Jump If Less Than or Equal

Jump If Minus

Jump If Plus

Multiple Logical Shift Right

Issue Return

Get a Line

Input with Prompt

Set Normal Character

**Print Blanks** 

Clear Screen and Home Cursor

Print Hex Digit

Print Character with Return

Print Character without Return

Read a Character

**Set Window Bottom** 

Set Window Top

Write Character with Return

Write Character without Return

Set Color

Draw Horizontal Line

Draw Vertical Line

Set Color

Position the Cursor

Set the Page to Draw On

Read a Button Load Address

Move Memory Set Display to Page 2

Restore Registers

Display Text

Talk about software support-a utilities package will soon be on the shelves which includes a disassembler and other tools. A mini version of the ORCA/M package at half the price without linker and macros will soon be available. An enhancement kit for the mini version will be available, containing the linker and macros for the paid difference. There is also talk of an incredibly efficient Pascal compiler in the works, which will be compatible with the ORCA/M operating system.

ORCA/M has a large inventory of macros in its library, making programming easier for both the experienced programmer and novice user. ORCA's macros collection is mathematically inclined and lacks graphics support. This lack of graphics support is compensated for by the creation of user macro definitions, which are simply created in a macro library and easily called from a program and inserted by ORCA during assembly.

ORCA/M's ability to allow subroutine modules proves to be a helpful asset in assembling programs. It allows assembly of separate subroutines to avoid reassembly of an entire program. Implemented in its unique linking system is the distinction of local labels that are only valid in the subroutine they are declared for, and global labels which may be accessed by any of the program subroutine modules. You can use duplicate label names in separate subroutines with no symbol table conflict.

One of ORCA's most outstanding features is its ability to move the monitor and operating system out of core before assembly and back again on subroutine link completion. This, along with the creation of relocatable program files during assembly, means no more worry about writing over the operating system. ORCA is a disk-based system and immediately saves to disk binary and root files during linking. This easily allows programs of any length with no worry about space configuration and writing over your assembler.

The ORCA/M system was not designed as a learning tool—don't expect to learn assembly language from the system. The user instead should be very familiar with assembler procedures and 6502 source coding. The operator's manual is straightforward and very technical; Hayden tells me the manual is still in the working stage. The manual explains how each function of the ORCA environment works, without using enough examples of how features and functions are used in actual situations. This lack of examples led to a lot of time-consuming trial and error programming

Two important things occur during the assembly error detection. The first is that when the assembler encounters an op-code it does not recognize, it immediately checks the system's macro library including user-defined macros. Second, after an error has been detected, the assembler loads the monitor back into memory and places the program in the editor at the point at which the error occurred. This allows the programmer to correct the error before it happens.

ORCA/M is a serious macro assembler that gives developers large system assembler techniques on the Apple. There's no doubt in my mind that ORCA/M will become the number one product for 6502 source code generation for R & D work at the personal level, and at most major software houses.

Append File Assemble, Link and Go **Execute File** Compile and Link Check a Disk Compress the Disk Delete File Soft Entry to Editor Display Core Used Link Edit Set Left Margin Don't Expand Load Print File Turn Printer On Rename File Restore File Save File Set Tab Line

Unlock File

Call a User Subroutine

Assemble and Link
Assemble File in Memory
Catalog the Disk
Compile, Link and Go
Compile File in Memory
Copy Files
Boot DOS
Expand Load
Load File
Lock File
Hard Entry to Editor
Examine/Change Disk Sectors
Turn Printer Off
Exit the Assembler
Reset Modification Count

Assemble, Link and Execute

Switch Files

Print Time and Date

Set Volume Number

Table 2. Monitor instructions.

Tab Right Home to Bottom of Page Search and Replace Up Clear to End of Line Home to End of Line Home to Top of File Page Tab Toggle Display Left Bracket Home to End of File Switch Return Mode Insert a Line Scroll Screen Down Scroll Screen Up Display Core Used Delete a Character Insert a Character Move Cursor Up Move Cursor Left Move Cursor Right

Move Cursor Down

Delete Lines to Buffer

Copy Lines to Buffer

Shift Lock Pop Buffer Lines Ouit Remove Blank Lines Tab Left Home to Top of Page Search and Replace Down To Start of Line String Search Down Switch Cursor Mode String Search Up Scroll Down a Page Scroll Up a Page Delete a Line Left Curly Bracket Umlant **Backward Slash Underline Character** Enter Search String **Enter Replace String** Insert Buffer Character Delete Character to Buffer

Table 3. Text Editor commands.

	ORCA/M	MERLIN
EDITOR	Full Page Editing	Line Editing
MACROS	Double Precision Floating Point Integer Miscellaneous (Graphics, etc.) User Defined	Miscellaneous User Defined
BASED ON	IBM370	TED II +
SYSTEM SOURCE CODE	Included	Not Included
UTILITIES (DISASM, ETC.)	Available Soon	Included
USER LEVEL	Expert	Intermediate
RETAIL PRICE	\$99.95	<b>\$64.95</b>

Table 4. ORCA/M-MERLIN comparison.



FRICTION FEED FOR YOUR EPSON

MX-70 and MX-80 are Trademarks of EPSON, Inc.

- Converts your printer for friction feed of SINGLE SHEETS or ROLL PAPER.
- SIMPLE Installation (all you need is a screwdriver, no soldering).
- Tractor feed remains undisturbed.
- Only \$3995 (add \$2.00 for shipping)

SATISFACTION GUARANTEED OR YOUR MONEY BACK



MICRO-GRIP 3164 Dumbarton Ave.

San Bernardino, CA 92404

CALIFORNIA RESIDENT ADD 6% STATE SALES TAX

VISA & Master Card (714) 864-6643

Circle 267 on Reader Service card.

### MAIL ORDER PRICES FIRST CLASS SERVICE

My prices are just as good as anyone else's, but I don't charge 2% this and 3% that. Just \$3 shipping. If you need help in deciding what business or other software is just right for you, I'll provide you with a no-nonsense, detailed personalized report of what's available. What's more, if it doesn't work OR if it doesn't work for you-exchange it, get your money back, or get a credit towards another product. I'll match my competitor's price; they can't match my service.

THIS MONTH'S SPECIALS

CHOPLIFTER	24.45	BANK STREET WRITER	47.95
MINER 2049er	27.45	MULTIPLAN	. 192.00
S.A.M		SUPERTEXT (PRO)	68.95
KNOW YOUR APPLE	23 95	WORD HANDLER	134 95



1805 SAULTER ROAD BIRMINGHAM, AL 35209

(205) 871-5510

SPECIALISTS IN HELPING THE NOVICE GET STARTED IN PERSONAL COMPUTING

Circle 161 on Beader Service card

## Feel Free to Travel With Your Apple .... Call (800) 847-4176!

- Apple
- Atari
- Bell & Howell
- Centronics
- Commodore
- Epson
- IBM
- Hewlett-Packard

Aluminum Shipping Case Removable Cover \$215.50\*

> Apple II cases holding 2 disk drives



\*UPS Shipping Included.



Aluminum Shipping Case

\$216.50



- NEC
- Radio-Shack
- Sanyo
- **TRS-80**
- Xerox
- Zenith
- Texas Instruments



Call for Complete Computer Case Catalog. Credit Card Customers Call Toll Free



Ikelheimer-Ernst, Inc. 601 West 26th Street New York, New York 10001-1199

(212) 675-5820 (N.Y.C. area)

# Apple Repair and Care

Why truck your Apple down to the repair shop when you can handle some repairs yourself? These troubleshooting tips will get you started.

#### by Matteo Leona and Earle Hancock

e have all experienced that hollow, sinking feeling when a piece of equipment malfunctions. Did you ever notice how the breakage occurs just when you need the equipment the most? Microcomputers fail to work the way they are supposed to as often as any other piece of machinery. But since the microcomputer is very powerful, the resulting inconvenience is equally powerful.

Over the past few years we have experienced our share of microcomputer failures and have worked out solutions to many of the problems. Here are a few common, unpleasant situations and how to handle them.

• When I attempt to boot my favorite disk on my Apple II Plus, the disk just spins and spins in the drive. This disk worked last month. What can I do?

First check to make sure that your disk is not formatted in DOS 3.2. If your format were 13-sector, you would have to use the Boot 13 program on your system master to get the disk running.

If your disk is 16-sector, perhaps it isn't centered correctly in the drive. The read/write head in a disk drive only reads disks turning in perfect circles. If your disk isn't centered correctly, it will turn in an ellipse and be impossible for the read/write head to decipher. Try gently opening and closing the disk drive door while the

disk is spinning to center it.

Perhaps your disk is ruined due to dirt, mishandling or just old age. Sometimes mishandling can result in tracks 0, 1 and 2 being wiped clean or scrambled. Try to get around these bad tracks by booting your system master disk and then running your program from the damaged disk. Tracks 0, 1 and 2 contain the Disk Operating System or DOS. Without DOS your computer cannot get the program from the disk. Booting the system master installs DOS in the RAM, ready for use. A true computer enthusiast could examine the contents of the malfunctioning disk to see what is wrong, using a program like Bag-of-Tricks. But most of us will just call for help.

If none of these suggestions works, your disk drive may be out of alignment. The alignment can be adjusted at home, but is better left to an authorized Apple dealer.

Occasionally, the speed of the drives varies enough to cause problems. Programs like Locksmith 4.1, Brain Surgeon and The Filer may help you check and correct the speed, but please note that removing your disk drive cover to make speed adjustments could void your warranty.

When you have a disk/drive failure, do not reach automatically for your backup disk to see if that works.

Sometimes a drive fails in a way that removes all information on the disk as it spins. You don't want your only backup to be in that drive until the drive is adjusted.

● My Apple won't turn on. What shall I do?

First make sure the computer is plugged into a functioning wall socket. Try clicking the on/off switch a few times. If it still does not turn on, there may be a problem with the power supply.

Do not attempt to fix the power supply yourself; the high voltages are dangerous. Also, Apple will penalize you for tinkering with the power supply by charging more to replace the total component. Bring your Apple to an authorized dealer.

• When I boot my disk, strange nonsense characters appear on the screen. What shall I do?

Make sure that the vertical hold on your CRT is adjusted properly. If it appears correct, try shutting off the computer and booting the disk again; the Apple gnome may have played a

Matteo Leona and Earle Hancock are both involved in vocational education. Address correspondence concerning their article to Matteo Leona, Winthrop 15, Swanson Road, Boxboro MA 01719.

Keep your Hardware on the SWEEPSTAKES!

DON'T WAIT! COMPLETE THE ENTRY BLANK BELOW TO ENTER THE FABULOUS



So send us your entry form today! 1st prize-\$600.00 in software 2nd prize-\$300.00 in software 3rd prize-\$100.00 in software

RULES AND REGULATIONS

NO PURCHASE NECESSARY Limit one entry per household Void where prohibited by low FASTRACK COMPUTER PRODUCTS is not responsible for software packages not available to us All entries must be postmarked by midnight, August 31, 1983. Employees of this magazine FASTRACK COMPUTER PRODUCTS, its advertising agency or their families are excluded Drawing to be held September 17, 1983. Winners will be notified by mail. 1st prize drawing awarded \$600.00 in software. 2nd prize drawing awarded \$300.00 in software. 3rd prize drawing awarded \$100.00 in software.

MONTHLY CATALOG AND

All we need to mail you a FREE monthly HIGH VOLTAGE newsletter is your name and address. When you enter our \$1000.00 Software Sweepstake

or place an order for software packages, you will automatically receive the most informative literature ever. A complete catalog of our updated software inventory, software and hardware news updates, innovative applications, programming tips and much more!

#### OFFICIAL SOFTWARE SWEEPSTAKE **ENTRY FORM**

Complete, clip and insert this form in an envelope or write your name, address and computer brand on a separate sheet of paper and mail your entry today!

Name\_ Please Print

Address\_

Computer Brand

Mail To:

-723-CZ-ACC COMPUTER PRODUCTS

Box 456-E Columbus, Ohio 43216

Box 456 • Columbus, Ohio 43216 • 24-HOUR PHONE ORDERS (614) 863-1699 or





practical joke on you. If the video still comes out in gibberish, try another program disk. Should this new disk work, then you know that the problem is a destroyed disk. However, if this new disk also yields nonsense, your computer may have a defect in ROM or RAM. Take it to the repair shop.

• The letter "t" on my Apple keyboard will not register on my monitor screen. Why does this happen? What can I-do?

The switch connected to the letter "t" has broken. An authorized Apple dealer can easily fix the problem. Should you tamper with the keyboard on your own but ultimately have to

take it to the shop, Apple may charge you more.

If many keys on your keyboard do not work, open your microcomputer and look under the keyboard to see if the ribbon cable is plugged into the motherboard properly. Just press the cable gently with your finger to make sure it is seated tightly.

 Everywhere I look I see ads for fans and filters for my Apple. Are these things really necessary?

If you use your microcomputer for any length of time, the integrated circuits or chips heat up and expand. This is especially true when many peripheral cards are plugged into the back of the Apple, inhibiting air flow and causing more heat output from the power supply. When you turn the computer off and it cools, these same parts contract. This expansion and contraction will eventually cause the components to malfunction. Fans ensure that your computer keeps cool and works smoothly.

Powerline conditioner filters provide uniform voltage to the microcomputer. Electricity from your wall socket varies with power surges. Filters assure the user of an even energy supply. Additionally, filters remove powerline electrical noise that may cause parts of your microcomputer to misbehave.

Circle 270 on Reader Service card.

## Can your VisiCalc Sort?

Sort the rows or columns of a VisiCalc spread sheet.

Date 2/05/83 2/09/83 2/11/83 2/15/83 2/19/83 2/23/83	Contribution \$225.00 \$450.00 \$1,500.00 \$390.00 \$2,000.00 \$945.00	Jones, Billings, J. Mares, P. Davis, N. Franks, B. Howard, R.
--	--	--

#### It can with VIS\Bridge/SORT" from Solutions, Inc.

The sorted spread sheet still contains all the formulas and values from the unsorted original. Use up to 4 additional keys to break ties or specify secondary sorts. Each key may be alpha or numeric and either ascending or descending.

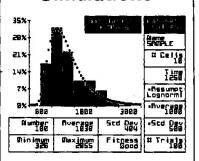
Date 2/19/83 2/11/83 2/23/83 2/09/83 2/15/83 2/05/83	Contribution \$2,000.00 \$1,500.00 \$945.00 \$450.00 \$390.00 \$225.00	Fran Mares, Howard, R. Billings, J. Davis, N. Jones, R.

VIS \ Bridge/SORT is available for the Apple® II + and III, the IBM PCTM and the TRS-80® I, II/12/16, and III. \$89 plus \$4 shipping and handling from Solutions, Inc. Order 802 229 0368. 97 College St., Box 989, Montpelier, VT 05602. Mastercard and Visa. Dealer inquiries welcomed. Also available: VIS\ Bridge/REPORT™ for \$79 and VIS\ Bridge/DJ™ for \$445.

All VIS / Bridge products are trademarks of Solutions, Inc. VisiCalc\* is a trademark of VisiCorp. TRS-80\* is a trademark of Tandy Corp. 18M PC™ is a trademark of IBM Corp. Apple\* is a trademark of OApple Computers, Inc.

Circle 83 on Reader Service card.

### Monte Carlo **Simulations**



- Explore future possibilities Analyze past experience . Non-technical approach • VisiCalc compatible • Hi-res graphics - Color - Sound -
- Financial planning Risk management . Insurance . Self funding . Education Business •
- Generates random numbers based on many common probability distributions - Statistical Analysis -Goodness of fit test . Much more .

#### **Actuarial Micro Software**

3915-A Valley Court Winston-Salem, NC 27106 (919) 765-5588

# "Treat your microcomputer and software disks as you would an expensive stereo record player and fine records."

• The printer for my Apple is filthy. Little pieces of paper appear to be jammed in the paper feed. What can I do to clean it up?

Tiny paper fibers can clog your printer and cause it to malfunction. You can take it to an authorized repair shop for periodic cleaning, or attempt to clean it yourself.

You'll need filtered high-pressure air (from 50 to 75 pounds). Holding the air gun 8 to 12 inches from the printer, very carefully blow away all dust and dirt. Pay specific attention to the flexible electrical connections so you don't damage them. After cleaning, spray all moving parts with a low flashpoint silicone lubricant spray.

• Can you please provide a summary of general care and maintenance guidelines for my Apple microcomputer?

You should always treat your microcomputer and software disks as you would an expensive stereo record player and fine records. Remember that dirt and dust are dire enemies of computers. Static charges in the computer itself and the CRT attract dirt. They should both always be covered when not in use. Attempt to maintain a dust-free environment for your system. Keeping the windows in the room closed will help. Before the advent of microcomputers, mainframes and minis required special air-conditioned, dust-free rooms. While today's microcomputers are not as delicate and can function in most normal living conditions, reasonable care should still be taken to keep dust and dirt away.

Avoid eating, drinking and smoking at the computer. Clean the monitor screen and all external computer parts periodically with a nonabrasive window cleaner and a soft cloth or paper towel.

Clean the read/write heads in your disk drives by using one of the several head cleaning kits available on the market. These kits consist of a special disk that you coat with cleaning fluid and run through the drive.


Dirt can also destroy disks. Do not put your fingers on the exposed read/write slot. When not in use, always store disks in their sleeves. Don't leave them on a CRT or on the dashboard of your car. They are susceptible to extreme temperatures.

Disks can also be scrambled or destroyed by magnetic fields. Keep them away from ringing telephones, stereo speakers and magnetized screwdrivers. Your CRT also emits magnetic fields, so disk drives should always be located at least 6 inches away from it.

One last word of caution—never use lubricants on the inside of a disk drive. An authorized service person might lubricate some of the internal mechanism, but the average microcomputer user should not attempt this rather delicate operation.

Circle 386 on Reader Service card.

# Slim is in.



Apple\* compatible

half-height 5½" floppy disc drive.

The new TEAC\* 40 track, 160K disc drive is only half

the height of conventional drives. The highly reliable brushless DC direct drive motor operates without the noise of conventional drives. Track to track access time is a fast 6 milliseconds.

Controller Card \$45 Flip 'n Files \$19.95 Palm Boards \$19.95 DAY & NIGHT COMPUTERS (408) 438-5062

4738 Scotts Valley Drive Scotts Valley, CA 95066

We carry a complete line of Apple\* compatible products.

- \*TEAC is a trademark of TEAC CORPORATION
- \*Apple is a trademark of Apple Computer, Inc.

# Small Packages

The secret behind making Pascal work for you is to neatly structure your units of code.

Structure makes it happen!

#### by John Stephenson

nits, or precompiled support modules, are the UCSD Pascal programmer's great efficiency tools. Just as programmers create unique data types within modules to express and solve application problems, so they create and use specialized libraries of units aimed at generic tasks. Using units reduces the amount of code that needs to be compiled during individual program development, limits the amount of code that needs recompilation during maintenance, and improves communication between many programmers working on a single project. Time invested isolating common subtasks of different application problems and coding them in unit form yields a high return.

#### What Is DataOps?

DataOps is an all purpose data processing module. Perhaps the most common element of application programming is management of data entry and formatting. Numeric lists need to be justified. Phone numbers, dates and the like need to be shown in a consistent manner. Text needs to be precisely placed on the screen. The data entry process must be controlled and robust. Validity must be assured. Unanticipated user input should never cause a system error message except, possibly, from use of the break key. Unit Data-Ops attempts to address these prob-124 Cider July 1983

lems in a general manner useful to many programs.

Like all units, DataOps consists of an interface section and an implementation section. The interface section

> "The only effect will be improved operation."

defines what services DataOps can provide; the implementation section defines how DataOps will provide them. Later optimizations of the "how" part require no modification to programs. The only effect will be improved operation.

#### What Kind of Data?

DataOps processes fundamental data types and special data types. The specials are money, dates, telephone numbers and Social Security numbers. The fundamentals are single ASCII characters, integers, reals and strings. Strictly speaking, a string is not a fundamental (nonreducible) data type,

but an array of characters prefixed with a length byte. However, since strings are predeclared in UCSD Pascal, it is convenient to think of them as fundamental.

#### How Does DataOps Accept Data?

DataOps accepts data as an item described by a series of attributes. The attributes streamline processing. They inform the unit and program about the screen position for display, how to justify the item within its field position, what default value may be assigned, what special image the data might conform to, and what specific Pascal data type is being processed. DataOps packs this information into one record structure, which contains variant subrecords to handle different types.

The powerful variant record structure supported by UCSD Pascal is crucial to DataOps. The variant record allows the program to interpret the same chunk of memory as different data, depending on how that memory is referenced by name. Programmers use variant records for a variety of reasons, such as accessing machine-specific memory locations (systems programming) or converting data from one type to another.

Address correspondence to John Stephenson, 9118 Smith Ave., N. Bergen, NJ 07047.

# BYTES PIECES

### Extra Special! Magic Window II \$149.95 - 103.96

\$1.00 credit for all phone orders over \$100.00

LIST PRICE \$29.95 . OUR PRICE \$22.16 Micro Cookbook Rhymes & Riddles Minotaur Kindercomp Hey Diddle Diddle Castle Wolfenstein LIST PRICE \$34.95 • OUR PRICE \$25.86 Face Maker Story Machine Choplifter Frogger Sea Dragon **Knight of Diamonds** Bolo AE LIST PRICE \$39.95 • OUR PRICE \$29.56 Stickybear Numbers Zaxxon Stickybear ABC's Wiz Plus Stickybear Bop Type Attack In Search Of ... Algebra 1.2.3 or 4 Mask of the Sun Miner 2049'er Serpent's Star Legacy of Llygamym

_			-
		LIST OURS	
	Arcade Machine		
	Bag of Tricks	. 39.95 - 29.56	
	Delta Drawing	. 59.95 - 44.39	
	General Manager		
	Graforth		
	Graphics Magician		
	G.P.L.E	64.95 - 48.06	
	G.P.L.E. Krell SAT	. 299.95 - 254.96	
	Krell Logo		
	Lisa Ed. System	. 119.95 - 88.76	
	List Handler		
	Maxell Disks (10)	55.00 - 31.00	
	Micro Mother Goose	. 39.95 - 29.56	
	Microbe	44.95 - 33.26	
	Multiplan (CP/M or DOS)	.275.00 - 203.49	
	Nibbles Away II	69.95 - 51.76	
	Pinball Construction Set	39.95 - 29.56	
	PFS Graph (II+ or IIe)	125.00 - 92.49	
	Screenwriter Pro	199.95 - 147.96	
	Sensible Speller	125.00 - 92.49	
	16K Ram Card (Microsoft)		
	Snooper Troops 1 or 2	44.95 - 33.26	
	Step by Step II	89.95 - 66.56	
	Suspended	49.95 - 36.96	
	System Saver Fan	89.95 - 76.46	
	TASC Compiler	175.00 - 129.49	
	Ultima II	59.95 - 44.36	
	Wizardry	49.95 - 36.96	
	Wiz Print	24.95 - 18.46	
	Word Handler	199.00 - 147.26	
		. 49.95 - 36.96	
	SPECIALS	00.00	
	Dark Crystal	39.95 - 28.56 49.95 - 34.96	
		124.95 - 90.46	
	Bank Street Writer Wildcard	120.05 111.10	
	Screenwriter II	.139.95 - 111.19 .129.95 - 94.16	
	Replay II		
	nopiay it		

C.O.D. • Money Orders • Certified Checks • Personal Checks Allow 2 Weeks . N.Y.S. Res. Add Sales Tax U.S.-Orders Under \$150, Add \$2,00 P& H All Canadian, U.S. Funds \$3.00 P&H

Foreign, Charges Only, Min. P&H \$6.00

 SEND FOR FREE PRICE LIST #300 Source TCP637

Box 525 Dept. J • E. Setauket, N.Y. 11733

In the Apple II, RAM address - 16336 is not memory, but a hardwired connection to the speaker. Attempting to read from that location does not retrieve data (nothing's there), but generates a click. The short program in Example 1 produces a steady tone by employing a variant record to access the Apple II speaker. First the program treats the variant record named Memory as an integer. It is assigned the target address. Then the program treats the variant record Memory as a pointer to the first byte of the target word. The program repeatedly attempts to read from the target location, thereby sustaining a tone.

#### How Do Programs Use Unit DataOps?

Designating DataOps, or any unit for that matter, in a USES statement will incorporate it into a program. Refer to pp. 75ff in the *Apple Pascal* 

```
{ $S+ . G- }
                                         procram example:
                                         uses dataons:
Var
                                integer:
          each.total
          gotoxy(0,4);
           riteln ('Example of using unit DataOps'):
          ( set up the screen display ) gotoxy(15,10); write('qty');
          gotoxy(20,10);write('price each');
gotoxy(32,10);write(' total amt');
{ pass necessary attributes to enter an integer from -99 to 999 }
          sampledata.mpos:=15;
sampledata.ypos:=11;
          sampledata.justify:=rightjustify;
sampledata.origin:=userdata;
          sampledata default: - '
          sampledata.map.kind:=sizedata;
          sampledata.map.size:=3;
          sampledata.result.kind:=ini
          ( Let user keep trying until he gets it right. Not the friendliest
            way to treat him!
          repeat input(sampledata) until sampledata.errcode=0;
          qty:=sampledata.result.i;
          ( Pass necessary attributes for a money amount up to tens digits lone
            Some attributes are the same as last time so no need to reset them. )
          sampledata.zpos:=20;
          sampledata.map.size:=10;
          sampledata.result.kind:=moneydata;
          ( Input until user dets it right. )
repeat input(sampledata) until sampledata.erroode=0;
          each: =sampledata.resúlt.m;
            Calculate the total. Set attributes for its display. )
          total:=qty * each;
sampledata.xpos:=32;
          sampledata.result.m:=total;
          ( Display it )
output(sampledata);
          ( And, end the demo. ) gotoxy(0,5);
          writeln ('End of demo program.');
```

Circle 226 on Reader Service card.

# THE ULTIMATE APPLE DISK UTILITIES THE INSPECTOR AND WATSON

The Inspector is one of the most valuable additions I have made to my Apple. I use it almost daily in repairing blown disks, editing files, and many other uses. There are other disk access utilities on the market, but almost all require a separate program to be run. The Inspector is always available and easily accessed when in ROM. Likewise, if the disk version is used, it is always available if you boot the modified DOS. The documentation is excellent, and the product is superb. Rating AA. (Disk \$59.95) Watson greatly expands the potential of the Inspec-

tor. The utilities of Watson are available in most cases through software, but from a variety of different sources. Watson combines them all together in a convenient and powerful package that is always available. Since Watson must be used in conjunction with the Inspector, the package as a whole must also be evaluated. Consequently, since the routines provided by both the Inspector and Watson are so useful and the documentation clear and well done, the overall package must be considered as outstanding. Rating AA. (Disk \$49.95)



MONTY LEE, VOLUME 4, NUMBER 2, 1983



222 So. Riverside Plaza, Chicago, IL 60606, 312-648-4844 MasterCard and Visa holders order **Toll-free 1-800-835-2246** 

Apple is a registered trademark of Apple Computer, Inc. The Inspector. Watson and Omega MicroWare are trademarks of Omega MicroWare, Inc. 🕲 1983 Omega MicroWare, Inc.

Language Reference Manual that came with the Apple Pascal 1.1 system for details.

In particular, Unit DataOps contains two procedures, Input and Output. Both operate according to the attributes contained in the DATAREC passed in their parameter lists. Input accepts a string from the user and converts it to the required data type. Output accepts a data type and displays it as a formatted string.

The source listing of Unit DataOps is substantial. It is broken up into several text files for editing ease. Listing 1 shows the main file. Listing 2 illustrates a trivial example of using DataOps. Listings 3 through 11 provide the necessary Include files.

Listing 1 contains the Interface sec-

```
PROGRAM buzzoff;
CONST
  speaker
                                  - 16336:
TYPE
  byte
                                 0..255;
                                 PACKED ARRAY [0..1] of byte;
   word
VAR
                                 INTEGER;
  i,j
                                 PACKED RECORD CASE BOOLEAN OF
  memory
                TRUE
                              (address:INTEGER);
                FALSE
                              (target:9word);
                END:
  BEGIN
  WITH memory DO
                BEGIN
                address: = speaker;
                FOR i: = 511 DOWNTO 0 DO j: = target^{9}[0];
END
```

Example 1. Program Buzzoff.

```
Listing 3. Procedure Output.
PROCEDURE output:
               : STRING:
                                  ( tempstring FOR various subprocedures )
      PROCEDURE outstring;
       VAR
               fieldsize
                                  INTEGER:
                blanks,
                leftfill.
               richtfill
                                  : STRING:
                PROCEDURE fill (VAR filler:STRING);
                                 : INTEGER;
                        space
               REGIN
                space:=fieldsize-length(d.result.s);
                F(space)0)THEN filler: wcopv(blanks,1.space);
                END:
         (d.map.kind=picturedata) THEN fieldsize:=length (d.map.pic)
      ELSE fieldsize: = d.map.size;
       fillchar(blanks[0],1,fieldsize);
      IF(d.justify=securejustify)THEN fillchar(blanks[1],fieldsixe.securefill)
       ELSE fillchar(blanks[1],fieldsize,'
      IF NOT(d.justify IN Cleftjustify, rightjustify) THEN IF (d.origin=userdata) THEN
                      BEGIN
GOTOXY(d.xpos,d.ypos);
                      WRITE(blanks)
                      END;
      IF (d.justify IN [leftjustify..rightjustify]) THEN IF (d.origin=userdata) THEN ( display it )
             BEGIN
             leftfill:='';
             rightfill: = '';
                                                                       Listing continued.
```

Circle 313 on Reader Service card.

#### **GET STARTED** ON THE APPLE IN **UNDER AN HOUR**

Yes...at last, computer instruction is available on videotape.

If the computer "newcomers" in your family are overwhelmed by the technical manuals, we have made it easy. We have extracted the most-needed facts and put them into an easy-to-understand form. We demonstrate

- Install circuit boards and disk drives
- Install modems and game paddles
- Boot up
- Run software
- And much more

Our series of "Introduction to..." tapes take the mystery out of getting started on the Apple and enable you to begin with confidence.

It's as easy as watching television! Price? Only \$60.00.

Mail and phone orders invited.



**Lewis Video Productions** 601 West End Avenue New York, N.Y. 10024 (212) 496-0223

I want the 

Apple II plus version ☐ Apple He version in the following format:

□ VHS ☐ Beta II

MasterCard and Visa holders order toll free:



(800)835-2246 Ext. 35



Kansas residents call (800) 362-2421, Ext. 35 For product information, call: (212) 496-0223 (New York residents add applicable tax )

Circle 311 on Reader Service card.



# **IMPROVED**



quick access to personal or business information with

### data **KEY**ber



From personal records, to mailing labels, to business transactions dataKEYper is doing it all! You too can create, edit, sort and format reports with the versatile, easy to use, menu-driven ESP data management system . . . dataKEYper.



**NEW** features include:



- **Automatic multiple** record updating (global change).
- Transaction file processing.



Purge and archive files created by dataKEYper For more Information

call or write ESP COMPUTER RESOURCES INC. Dept. 5C

9 ASH STREET · HOLLIS, N.H. 03049 TEL.(603)465-7264

# New Inmac Catalog jam-packed with computer/



loaded with great products and ideas for your personal computer, minicomputer or wordprocessing system. You'll enjoy

- Gae-step skepping. Over 2,000 products to choose from.
- Easy ordering. Mail, phone, or TWX. Verbal P.O.'s welcome
- Fast delivery. 24-hour shipment. Overnight emergency shipments available.

  45-day trial. Full refund if not completely
- satisfied ■ Guaranteed quality. All products field-
- tested to highest standards.

  Lewer shipping cests. 7 fully stocked distribution centers serving the U.S.

Send today for your free 100-page inmac catalog. Or phone (408) 727-1970.

<u></u>	_
inmaa a	7

Catalog Dept., 2465 Augustine Drive, Santo Clara, CA 95051 Please be sure to include your phone number.

NAME PHONE COMPANY ADDRESS

STATE

Circle 53 on Reader Service card.

## **OUR ISOLATORS** FOR YOUR PROTECTI

disk drive woes, printer interaction, memory loss and damage due to lightning or AC power line disturbances.



#### **Commercial Grade Isolators**

ISO-1 3 Isolated Sockets \$76.95 ISO-2 2 Isolated Socket Banks, 6 Sockets 76.95

#### **Industrial Grade Isolators**

ISO-3 3 Double Isolated Sockets 115.95 ISO-11 2 Double Isolated Banks, 6 Sockets 115.95

#### **Laboratory Grade Isolators**

ISO-17 4 Quad Isolated Sockets 200.95 ISO-18 2 Quad Isolated Banks, 6 Sockets 169.95

Circuit Breaker, any model (Add-CB) Add 10.00 Remote Switch, any model (Add-RS) Add 18.00

#### Esp. Electronic Specialists, Inc.

171 South Main Street, Box 389, Natick, Massachusetts 01760

Toll Free Order Desk 1-800-225-4876 MasterCard, VISA, American Express

```
Listing continued.
CASE d. justify OF
     leftjustify:fill(rightfill);
centerjustify:
                BEGIN
                fill(rightfill):
                 copy(rightfill.1.length(rightfill)DIV 2);
rightfill:=leftfill;
                 IF((odd(length(d.result.s)))
                   AND(length(d.result.s)(fieldsize)) THEN leftfill:=concat(* ',leftfill);
     rightjustify:fill(leftfill):
END (CASE d.justify);
GOTOXY(d.xpos.d.ypos);
WRITE(leftfill);
WRITE (d.result.s);
WRITE (rightfill):
        END:
outputstring:=d.result.s;
PROCEDURE outchar;
BEGIN
ss[1]:=d.result.c;
d.result.s:=ss;
d.result.kind:#stringdata;
END:
PROCEDURE outreal;
       serofill
                                STRINGE 361:
                             : INTEGER:
       FUNCTION shift: INTEGER:
       CONST
                  targethi
                                           =10000 00:
                  shiftup,
                  shiftdown
                                        : INTEGER:
       BECIN
       shiftup:=0; shiftdown:=0;
       IF(d.result.r()0.00) THEN
BEGIN
                       WHILE (d.result.r(targetlow) DO (shift up)
BEGIN
                             d.result.r:=d.result.r*10;
shiftup:=shiftup+1;
                       WHILE (d.result.r)=targethi) DO (shift down)
BEGIN
                             d.result.r:=d result.r/10;
shiftdown:=shiftdown+1;
                             END .
                  END;
       shift:=shiftup-shiftdown;
       PROCEDURE pad;
                  shiftleft
                  p1.p2
                                          INTEGER :
                  fraction
                                        : STRING :
       BEGIN
       pl:=trunc(d.result.r);
       fraction:=d result r-pl;

FOR i = 1 TO shiftleft DO fraction:=fraction * 10;

p2:=round(fraction); IF(p2)999) THEN p2:=999;
      str(p1.s1); str(p2.s2);
WHILE(length(s1)(4) DO si:=concat('0'.s1);
WHILE(length(s2)(3) DO s2:=concat('0'.s2);
ss:=concat(serofill.s1.s2, zerofill);
           PROCEDURE decimalpoint:
           BECIN
           insert('.'.ss.41-decimaladiust)
           PROCEDURE shave;
           BEGIN
           WHILE(ss[1]='0') DO delete(ss,1,1);
           WHILE(sstiength(ss))='0') DO delete(ss,length(ss),1);
IF(sstil='.') THEN ss:=concat('0',ss);
IF(sstiength(ss))='.') THEN ss:=concat(ss.'00')
           ELSE IF(ss[length(ss)=13e',') THEN ss:econcat(ss
BEGIN
fillchar(zerofill[0],1,36);
filichar(serofill[1],36.'0');
If(d.result.r)=0.0) THEN negative:=FALSE ELSE negative:=TRUE;
d.result.r:mabs(d.result.r);
                                                               Listing continued.
```

```
Listing continued.
       decimaladjust:=shift;
       pad;
decimalpoint;
       shave;
       IF(negative)THEN ss:=concat('-',ss):
       d.result.kind:=stringdata;
d.result.s:=ss;
       outstring:
       PROCEDURE outint:
       d.result.s:=ss;
d.result.kind:=stringdata;
       outstring;
       PROCEDURE outmoney;
                 i, j: INTEGER;
       IF(d.result.m(0) THEN negative:=TRUE ELSE negative:=FALSE;
       str(d.result m,ss);
WHILE (length(ss)(3) DD ss:=conoat('0',ss);
insert('.',ss,length(ss)-1);
       insert('.', ss, length(ss)=1);
i:=pos('.', ss);
       WHILE(1)1) DO
                 1:=1:
IF NOT((negative)AND(i=2)) THEN insert(','.ss.i):
                 1:=i-3:
                 END:
       d.result.s:=ss;
d.result.kind:=stringdata;
       outstring;
       END:
       PROCEDURE outdate:
                 mo, da, yr : STRING;
       str(d.result.d.month.mo):
       str(d.result.d.day.da);
       str(d.result.d.year.yr);
ss:=concat(mo,'/',da,'/',yr);
       d.result.s:=ss;
d.result.kind:=stringdata;
       outstring;
       PROCEDURE outsen;
                 sensize
                                      . 11:
                                      integer;
       BECIN
       IF(d.map.kind=picturedata)THEN limit:=LENGTH(d.map.pic)
ELSE limit:=d.map.sixe;
       IF NOT((length(d.result.ssn)+2))limit) THEN
                 BEGIN
                 segin
insert('=',d.result.sen,4);
insert('=',d.result.sen,7);
                 END:
       d.result.kind;=stringdata;
        outstring;
       PROCEDURE outphone:
       VAR
                            :STRINGEB1;
                 number
       REGIN
       IF (length(d.result.phone.prefix)>0) THEN
       ss:=concat(d.result.phone.prefix,' ');

IF (length(d.result.phone.area))) THEN
ss:=concat(ss,'(',d.result.phone.area,') ');
       IF (length(d.result.phone.number)=7) THEN
BEGIN
                 number:=d.result.phone.number;
                 insert('-',number,4);
ss:=concat(ss.number)
       ELSE ss:=concat(ss,d.result.phone.number);
        IF (length(d.result.phone.extension))0) THEN
            ss:=concat(ss,' [',d,result.phone.extension.']'):
        d.result.s:ess;
       d.result.kind:=stringdata;
        outstring;
       END:
BEGIN (output)
CASE d. result kind OF
       chardata: outchar:
       realdata:outreal;
integerdata:outint;
       monevdata: outmoney;
        datedata:outdate;
       stringdata: outstring;
        ssndata:outssn;
       phonedata: outphone;
       END (CASE)
END :
```



Circle 34 on Reader Service card.



# Micro Power Bench™



- Single Switch Control of CPU and Peripherals
- Built in circuit breaker protects your system
- Four power expansion outlets
- Opt. Power Surge (\$40), Opt. Cooling Fan (\$40)
- IBM, Apple, TRS, Atari, Commodore, Others



Dealer & Ordering Info

800-343-4311

Master Charge and Visa Accepted Shipping & Handling Charges Additional

#### CAB-TEK, Inc.

Riverside St., Nashua NH 03062

DESKTOP ACOUSTIC SILENCERS FOR ALL POPULAR PRINTERS \$99. TO \$199.

Circle 199 on Reader Service card.

# **AUTHORS! AUTHORS!**

No matter how accurate or well designed your software is . . . it is judged by how it looks.

Introducing Programmer's Power Tools II and ///.

Take advantage of machine-language speed in your Applesoft® programs. Expand your BASIC®. Commands like:

■ <u>Sort</u> a string array ■ <u>Search</u> a string array ■ <u>Cut</u> garbage collection time by 90%. ■ <u>Format</u> numeric output ■ <u>Pack</u> numbers ■ Read anything from a disk ■ Utilize a machine language input routine which will help you "rival the masters."

For the Apple ///? Get PPT ///, it does for your Business BASIC® what PPT II does for Applesoft®. Like:

Sort, Search, Format, Convert and more.

PPT II and /// offer your programs speed and power.

More than ever before. Available for just \$59.95 for

PPT II and \$79.95 for PPT ///, at your computer store or

VISA MasterCard.



order direct from:

**CE SOFTWARE** / 801-73rd / Des Moines, IA / 50315 (515) 224-1992

Compatible with Apple Ile

Both PPT II and PPT /// are sold on unprotected diskettes and can be included in your own programs. (Programs using PPT that are to be sold nationwide may require registration and payment of a token licensing fee.)

```
PROCEDURE input:
CONST
                         esc = 27;
                                          cr = 13:
                                                           bs = 8;
        bell = 7:
        magresponse = 80;
VAR
                          : BOOLEAN:
        defaultselected : BOOLEAN;
        letterset
        controlset
        processet
                         : charset;
        maskset
                           charset;
        next
        endinput
                           BOOLEAN:
        blankstring
                           STRING[makresponse]:
                            PACKED ARRAY (1 .. maxresponse) OF CHAR;
        response
        datastring
                           STRING[maxresponse];
         charcounter
                           INTEGER:
    PROCEDURE convert;
        tempdate
                           daterec:
         tempmonev
                           monev;
        tempesn
                            STRING:
        tempphone
                          : phonereo;
                      Listing 4. Procedure Input.
```

```
Listing 5.
FUNCTION inreal (userstring:STRING) : REAL:
         interprets STRING as a REAL.
                                           IF garbage characters
         THEN returns zero AND sets d erroode TO 1
CONST
         minus
VAR
         negative, endstring, badchar, decimal found
                                                         BOOLEAN:
         len, index, dindex, vindex
                                                          INTEGER:
         factor, result
         BEGIN
         inreal:=0.0; d.errcode:=1; EXIT(inreal)
         PROCEDURE validate:
                  PROCEDURE ionoreblanks:
                  LABEL 10.20;
BEGIN
                  len:=LENCTH(userstring);
                  IF NOT(len)0) THEN zero
ELSE IF (userstring[i]=' ')THEN
                           DELETE(userstring.1.1):
                           END:
                  IF NOT(len)0) THEN sero
                  ELSE IF (userstring(len)=' ')THEN
BEGIN
                           DELETE(userstring, len. 1):
                            len:=LENGTH(userstring);
                            GOTO 20:
                           END:
                  FND .
         BEGIN
         ignoreblanks:
         IF NOT (userstring[1] IN digitset) THEN
                  BEGIN
                   IF NOT (userstring[1] IN symbolset) THEN sero:
                  IF (len=1) THEN zero:
                 IF ((userstring(1)=plus)OR(userstring(1)=minus))
THEN BEGIN
                      IF (userstring[2]=dp) THEN
                         IF (len(3) THEN zero
               ELSE (it'S VALID)
ELSE IF NOT (userstring[2] IN digitset) THEN zero:
IF (userstring[1]=minus) THEN negative:=TRUE
               ELSE negative: = FALSE
               END
          ELSE IF (userstring[1]=dp) THEN
                   IF NOT (userstring[2] IN digitset) THEN sero ELSE (continue)
          END;
  henumber: =userstrin
 IF ((thenumber[1]=plus)
    OR(thenumber[1]=minus)) THEN delete (thenumber.1.1)
 END (validate):
 PROCEDURE checkchars;
```

Listing continued.

```
Listing continued.
         index:=0; badchar:=FALSE; decimalfound:=FALSE;
         endstring:=FALSE;
                 IF (length(thenumber)=index) THEN
                     BEGIN
                      vindex:=index
                 IF (thenumberlindex1=do) THEN CASE decimalfound OF
                     TRUE: BEGIN vindex:=index-i; badchar:=TRUE END:
                     FALSE:BEGIN decimalfound:=TRUE; dindex:=index END:
                 ELSE IF NOT (thenumber[index] IN digitset) THEN BEGIN
                     vindex:=index-1;
                     badchar:=TRUE
                     END:
         UNTIL ((badchar) OR (endstring));
         (checkchars);
         PROCEDURE evaluate;
                 hilimit
                                 = 1.00000E37
                 1 · INTEGER :
          result:=0.0:
         CASE decimalfound Of
                 TRUE:
                 IF (dindex)1) THEN
                         BEGIN
                         FOR i:=(dindex-1) DOWNTO 1 DO
                                 result:=result+
                                    (ord(thenumber[i1)-ord('0'))*factor;
                                 factor := factor * 10 :
                                     (NOT(factor(hilimit)) THEN zero:
                          END.
                  IF (dindex(length(thenumber)) THEN
                          BEGIN
                          FOR i:=(dindex+1) TO length(thenumber) DO
                                  result: =result+
                                      (ord(thenumber[i])-ord('0'))*factor:
                                  factor:=factor/10:
                                    (factor(lolimit) THEN zero:
                                  END
                  END (TRUE);
                  FALSE
                  BEGIN
                   factor: =1.0;
                  FOR i := vindes DOWNTO 1 DO
                          result:
                            result+((ord(thenumber[i])-ord('0'))*factor);
                          factor := factor * 10 :
                          IF (NOT(factor(hilimit)) THEN sero:
                          END
                  END (FALSE)
          END (CASE decimalfound);
          IF (negative) THEN result:=result*(-1);
          END (evaluate);
  BEGIN
         (FUNCTION inreal)
     (length(userstring)(1) THEN sero;
  negative: =FALSE:
  symbolset:=[plus,minus,dp]+digitset;
  validate: checkchars: evaluate: inreal:=result; d.errcode:=0:
```

```
FUNCTION inint (s:STRING):INTEGER;

VAR

r:REAL;

PROCEDURE badint;
BEGIN inint:=0; EXIT(inint) END;

BEGIN

r:=inrewl(s);
IF (d.erroode(>0)) THEN BEGIN d.erroode:=1; badint END:
IF (abs(r))maxint) THEN BEGIN d.erroode:=2; badint END:
inint:= round(r);
d.erroode:=0;
END;

Listing 6.
```

tion, the beginning of the Implementation section, the Include directives instructing the compiler to fetch appropriate text files in correct order, and the unit initialization code.

The initialization code is executed when the unit is loaded, before the application program begins. It sets up global variables.

"It is unwise to express money amounts as reals because of limited precision."

The Interface section contains the declarations needed to exchange, enter, validate and format multiple data types. Programs interact with the unit through these declarations.

The first special type is Money. It is unwise to express money amounts as reals because of limited precision. Calculations performed with long integers are slow, but pennies do not get misplaced. Money is a long integer type.

Next is DATEREC. Dates are carried in various parts of the UCSD p-System. This type mirrors that structure.

The PHONEREC is used for telephone numbers. Telephone numbers are stored as a series of short strings, one each for PBX prefix, area code, local number and extension.

The JUSTIFYTYPE enumerates the possible styles of displaying data within a defined field; DONTJUSTIFY is used for temporary data, such as answers to prompts; LEFTJUSTIFY and CENTERJUSTIFY are used for names, labels, and titles; RIGHTJUSTIFY is used for numbers; SECUREJUSTIFY is used for passwords. They are not limited to these uses and may be interchanged.

The RESULTTYPE enumerates the possible kinds of data that may reside in a RESULTREC, such as characters, Social Security numbers, integers, etc.

The MAPTYPE enumerates the possible entry modes that may reside in

```
Listing 7.
                                                                                           WHILE (asoii[i]=' ') DO i:=i-1;
PROCEDURE inmoney (VAR mm:money; ascii:STRING);
                                                                                           i:=i+1;
IF (i(=length(ascii)) THEN delete (ascil,t,length(ascii)-i+1);
           inmoney interprets strings as INTEGER(16)s money amounts
           the maximum is $ 97,999,999,999,999.99. the result is
                                                                                           END
                                                                                                   (checkblanks):
           deposited into the VAR parameter mm
                                                                                           PROCEDURE chackcomma:
           error codes are returned IN the global variable dierroode
                                                                                                      check FOR proper placement OF commas
                 conversion successful
                                                                                           VAR i.j.k: INTEGER:
            0
                 illegal character IN STRING
null STRING passed
misplaced dollar sign
misplaced comma
                                                                                           BEGIN (checkcomma)
                                                                                            j:= 1; FOR i:= 1 TO (length(ascii)) DO IF (ascii(il='.') THEN
                                                                                                      BECIN
                                                                                          STRING overrun
                                                                                                      comma_pos[j]:= i: j:= j+1:
                 misplaced decimal point
                  too many cents digits
                 misplaced minus sign
CONST
           seros14='000000000000000':
seros16='00000000000000';
                                                                                           IF (pos(dp.ascii))0) THEN k:=pos(dp.ascii)
                                                                                           ELSE k:= length(ascii)+1;
                                                                                           FOR i:= 1 TO 4 DO 1F (comma_post(i)>0) THEN

IF (((k-comma_post(i)>MOD 4)<>0) THEN

BEGIN err:=4: error END:

WHILE (pos(comma_asoli)<>0) DO
VAR
           negative . nodicits : BOOLEAN :
           symbols, possibles: charset:
           dollars.cents:STRING;
           minus, blank, comma, dsign, do: STRING[1];
                                                                                                       delete (ascii,pos(comma.ascii).1);
                                                                                           END {checkcomma};
           comma_pos:FACKED ARRAY(1..4) OF INTEGER; i,j,err,minuscount,blankcount,
                                                                                           PROCEDURE checkcents;
           commacount, dpcount, dsigncount: INTEGER;
           PROCEDURE error;
                                                                                                      check FOR properly entered cents digits. supply missing
                                                                                                      seros IF needed.
                      SET d.errcode TO error code. SET mm TO sero AND EXIT the PROCEDURE.
                                                                                           IF ((dpcount=0)OR(length(ascii)=pos(dp,ascii))) THEN cents:='00'ELSE
           BEGIN d.errcode:=err: mm:=0; EXIT(inmonev) END;
                                                                                           cents:=copy(ascii.pos(dp.ascii)+1.lenqth(ascii)-pos(dp.ascii));
IF (length(cents)=1) THEN cents:=comcat(cents,'0');
IF (length(cents)>2) THEN BEGIN err:=7; error END;
FOR i:=1 TO 2 DO IF NOT (cents(i) IN dicitset) THEN
           PROCEDURE initialize:
                      SET up variables
                                                                                                      BEGIN err:=1; error END;
                                                                                           END
                                                                                                   (checkcents);
           VAR + INTEGER:
           BEGIN (initialize)
           IF (length(ascii)(1) THEN BEGIN err:=2; error END;
                                                                                           PROCEDURE checkdollars:
           err:=0;
           negative: =FALSE;
                                                                                                      check FOR properly entered dollars amount. OR SET
           FOR i:= 1 TO 4 DO comma postil:=0;
                                                                                                      TO zero IF necessary.
           mm:=0;
           minus:='-';
dp:='.';
                                blank:=' ';
                                                       comma . . . .
                                                                                           BEGIN (checkdollars)
           dp:='.'; dsign:='5';
minuscount:=0; blankcount:=0; commacount:=0;
                                                                                           IF (dpcount=0) THEN dollars:=ascii
ELSE IF (pos(dp,ascii)=1) THEN dollars:=zerosi4
                                                                                           ELSE dollars: *copy(ascii,i,pos(dn.ascii)-1);
FOR i:=1 TO length(dollars) DO
           IF NOT(dollars(i) IN digitset) THEN
                                                                                                      BEGIN err: m1; error END;
                                                                                           END (checkdollars);
       (initialize):
END
PROCEDURE minus sign check;
                                                                                           PROCEDURE makelong;
           check IF valid negative number.
                                                                                           convert the ascii STRING TO long16
BEGIN
                                                                                           VAR
IF (pos(minus.ascii)=0) THEN (no action needed) ELSE IF (pos(minus.ascii)=1) THEN
                                                                                                       1 : INTEGER :
                                                                                                      factor: INTEGER[17];
           BEGIN negative: =TRUE; delete (ascii.i.i) END
                                                                                           BEGIN
                                                                                           factor: #1;
mm:=0;
ELSE
           FOR i:* 1 TO (pos(minus,ascii)-1) DO

IF ((ascii[]]()' ') OR (ascii[i]()'s')) THEN

BEGIN err: w8: error END:

negative:* TRUE; delete (ascii,1.pos(minus,ascii));
                                                                                            FOR i = length(ascii) DOWNTO 1 DO
                                                                                                      BEGIN
                                                                                                                 mm:=mm +factor * (ord(asciilil) - ord('0')):
factor:#factor * 10;
           END:
END;
                                                                                                      END:
PROCEDURE checkdsion:
                                                                                           BEGIN (inmoney)
                                                                                            initialize;
           check FOR properly placed dollar sign.
                                                                                            nodigits:=TRUE; FOR i:=1 TO length(ascii) DO
                                                                                                 REGIN
                                                                                                BEGIN
IF NOT (ascii(i) IN possibles) THEN BEGIN err:=1: error END:
IF (ascii(i) IN digitset) THEN nodicits:=FALSE
ELSE IF (ascii(i)=' ') THEN blankcount:=blankcount+1
ELSE IF (ascii(i)='.') THEN commacount:=commacount+1
ELSE IF (ascii(i)='.') THEN dpcount:=dpcount+1
ELSE IF (ascii(i)='.') THEN dsigncount:=dsigncount+1
ELSE IF (ascii(i)='-') THEN minuscount:=minuscount+1;
BEGIN (checkdsian)
IF (pos(dsign,ascii)=0) THEN (no action needed)
ELSE IF (oos(dsign,ascii)=1) THEN delete(ascii.1.1)
 ELSE
           BECIN
           FOR i:=1 TO (pos(dsign,ascii)-1) DO
IF (ascii[i]()' ') THEN BEGIN err:=3: error END:
            blankcount:=blankcount-(pos(dsign.ascii)-1);
                                                                                                 END:
           delete (ascii,1,pos(dsign,ascii));
                                                                                           IF ((nodigits=TRUE)OR
                                                                                                         count)1)OR(commacount)4)OR(dpcount)1)OR(dsigncount)1))
                                                                                            (minuscount)) DM(commacount) 4) DM(commacount) 4) DM(commacount) 4) THEN minussigncheck:
IF (dsigncount) 0) THEN checkdsign;
IF (blankcount) 0) THEN checkblanks;
IF (commacount) 0) THEN checkblanks;
END (checkdsign);
 PROCEDURE checkblanks;
           remove leading AND trailing blanks.
 BEGIN (checkblanks)
                                                                                            checkdollars:
                                                                                            ascii: =concat(dollars,cents);
                                                                                            IF (length(ascii))maxlen) THEN BEGIN err:=5; error END:
IF (length(ascii)(maxlen) THEN
 WHILE (asciilila' ') DO i:=i+1;
 IF (i)0) THEN delete(ascii,1,i):
                                                                                                                                                             Listing continued.
 t:slength(ascii);
```

#### Listing continued. BEGIN (pad left part OF STRING WITH zeros) ascii:=concat(zeros16,ascii) delete(ascii, 1. length(ascii)-maxlen) END: makelong; IF (negative) THEN mm:=mm \* (-1); d.erroode:=err END {inmoney}:

```
Listing 8.
PROCEDURE indate (date:STRING; VAR rec:datereo);
CONST
         delimeter = '/';
         mo, da, yr, i
                                : INTEGER;
         PROCEDURE bad date:
          BEGIN
          rec.month:=0;
EXIT(indate);
                                   rec.day:=0;
          END;
         PROCEDURE assign (VAR part: INTEGER; index: INTEGER); VAR temp: STRING:
          REGIN
          temp:= copy (date.1.index-1);
          part := inint(temp)
          delete (date, 1, index);
          END:
         PROCEDURE verify;
         month_range=1 .12: day_range=1 .31: year range=0 100:
          leapyear: BOOLEAN:
          short months.
          feb month.
                             SET OF month range;
SET OF day range;
SET OF year_range;
          valid months
         valid_days
valid_years
                   PROCEDURE initialize;
                   BEGIN
                   valid months : =[1..12]:
                   valid_days =[1..31];
valid_years:=[0..100];
short_months:=[4,6,9,11];
                   feb_month:=[2];
                   FND
         BEGIN
          initialise;
          IF (mo IN valid months) THEN rec month = mo
                   BEGIN
                   d errcode.=1, bad date.
                   END:
          IF (da IN valid_davs) THEN rec dav =da
         ELSE
                   d errcode = 2, bad date; END;
         IF (yr IN valid_years) THEN rec year:=vr
                   BEGIN
                   d.errcode:=3; bad date:
                   END:
         leapyear = (rec.vear MOD 4 = 0):
         IF ((NOT(leapyear))
             AND(rec month IN feb
AND(rec day)28))THEN
                   d.errcode:=2; bad date
         IF ((leapyear)
AND(rec month IN feb month)
AND(rec dav)29))THEN
                   BEGIN
                   d.errcode: #2; bad_date
                   END:
         IF ((rec.month IN shortmonth)
             AND(rec.day)30))THEN
                   BEGIN
                   d errcode =2; bad date END:
         END:
BEGIN (PROCEDURE indate)
 := pos(delimeter,date);
IF (i=0) THEN
BEGIN
         d.errcode:=6: bad date
         END;
IF (i(2) THEN
BEGIN
          d.errcode:=1; bad,date
         END
ELSE assign (mo.i);
                                                        Listing continued.
```

```
Listing continued.
                   : = pos(delimeter,date);
                  IF (i=0) THEN
                          BEGIN
                           d.errcode:=6; bad date
                          END:
                          REGIN
                            errcode:=2: bad date
                          END
                  ELSE assign (da.i)
                  IF (length(date)(1) THEN
                          d.errcode = 6: bad date
                 ELSE vr : = inint(date) :
                  d errcode:=0;
END (PROCEDURE indate);
```

```
PROCEDURE insen (s:STRING; VAR sen:STRING);
  checks FOR a STRING consisting OF exactly nine digits
  d.erroode value are
        0
                  normal completion
length OF numeric STRING () 5
         128
                  non digit chars encountered IN STRING
CONST exactlength=9;
VAR i : INTEGER;
    PROCEDURE abort (err:INTEGER);
    BECIN
    ssn:=''
    d.erroode:=err;
     EXIT(insen):
    END:
IF(length(s)()exactlength) THEN abort(127);
FOR i:=1 TO exactlength DO

1F NOT(s[i] IN digitset) THEN abort(128);
SSR : -S:
d.errcode:=0;
END:
                          Listing 9.
```

Circle 24 on Reader Service card



NEW!! The Apple users group software library bonanza at truly affordable prices. For the first time enjoy your Apple to its fullest capacity using specially packed disks with over 60 outstanding programs each. Not available from any other source!

> Applesoft 3.3 DOS

ÄPPLEWARE INC. offers An extensive variety of interesting, useful and entertaining programs indispensable to the serious computerist including:

Business

Educational

Graphics

Games

Music

Science

Utilities

Data Base

Finance . . .

Library disks 1, 2 & 3 are mixed categories and new disks 4 (Games), 5 (Utilities), 6 (Graphics) & 7 (Integer) at \$59.95 each. Why pay more?

Order direct from this ad and \$ave up to \$136. Buy disk library package 1, 2 & 3 and get a special bonus disk FREE — over 260 programs for \$179.95 + shipping. For best value, get all 8 disks for \$349, postage prepaid, for over 530 of our best programs at 65¢ each! Call now toll free: 1-800-327-8664

Florida: 1-305-987-8665

6400 Haves St. Hollywood, FL 33024





```
PROCEDURE imphone (s:STRING; VAR f:ohonerec):
{ s should be a STRING IN the form OF a (bbb) ccc - dddd [eeee] where
a is an optional single digit prefix
bbb is an optional area code enclosed IN parenthesis
eees is an optional extension up TO 4 digits enclose IN brackets
the following are examples OF valid STRINGS
9 (212) 676 - 2888 [127]
(212) 676-2888
completion valid
          carbage STRING passed
aborted on prefix WITH bad data
aborted on area code WITH bad data
128
          aborted on number WITH bad data aborted on extension WITH bad data
130
255
          null string passed
CONST
          leftparen
          leftbrac
VAR
     PROCEDURE abort (err:INTEGER);
     BEGIN
     d.errcode:=err;
     fillchar(f.sizeof(phonerec).0);
     EXIT(inphone)
PROCEDURE shrinkit;
          I INTEGER.
FOR i =1 TO length(s) DO
IF NOT(stil IN inphoneset) THEN s(i):=extracher;
WHILE (pos(extracher,s)()0) DD delete(s.oos(extracher,s),1);
IF (length(s)(1) THEN abort(127);
END:
PROCEDURE prefix:
f.prefix:='';
   pos(leftparen.s)=2 THEN
     BEGIN
     IF NOT(f.prefix[1] IN digitset) THEN abort(128);
ELSE IF pos(leftparen,s)>2 THEN abort(128);
PROCEDURE area;
f.area.mit.
 IF(pos(leftparen,s))1) THEN abort(129)
ELSE IF (pos(leftparen.s)=1) THEN
     delete(s,1,1);
     f area:=copy(s,1,3);
      If (length(f,area)()3) \ THEN \ abort(129), \\ FOR \ i:= l \ TO \ 3 \ DO \ IF \ NOT(f,areal()) \ IN \ digitset) \ THEN \ abort(129), \\ delete(s,1,3); 
PROCEDURE number:
BEGIN
IF (length(s)(7) THEN abort(130);
f.number:=copy(s.1,7);
FOR i:=1 TO 7 DO IF NOT(f.number(i) IN digitset) THEN abort(130):
PROCEDURE extension:
f.extension: * ' '
IF(length(s)>0) THEN
     IF pos(leftbrac.s)=1 THEN
          delete(s.1.1):
          f.extension:=s;
          IF length(f.extension)>4 THEN abort(131);
IF length(f.extension)>0 THEN
   FOR 1:=1 TO length(f.extension) DO
                    IF NOT(f.extension[1] IN digitset) THEN abort(131);
          END
     ELSE abort (131);
END:
BEGIN
fillchar(f, siseof(phonerec),0);
IF (length(s)(1) THEN abort(255);
inphoneset:=digitset+[leftparen.leftbrac];
shrinkit:
....;
extension;
d.erroode:=0;
END:
```

MAPREC. The two modes of entering data are free form and picture form. Free form is ASCII characters within a maximum area (sizedata). Controlled form is restricted ASCII characters according to a specified mask (PICTUREDATA).

Following is MAPREC and RESULT-REC, both variant records whose actual data is defined by the tag field, KIND.

The ORIGINTYPE enumerates the possible modes of conversion: convert from one type to another only (programdata), or convert and display on the console (userdata).

Finally, there is DATAREC. This large record is used as the staging area for all data communication between unit DataOps and application programs. All of the types described above are combined to form the fields of DATAREC.

"The two modes of entering data are free form and picture form."

DATAREC.ERRCODE contains an integer value indicating status after a data entry operation. Zero indicates proper completion, -1 indicates the escape key was pressed, and a positive number indicates an exception, which is defined differently depending on the actual data type desired.

DATAREC.XPOS and DATAREC.YPOS contain screen coordinates for the entering and the displaying of the item. These are assigned by the application.

DATAREC. JUSTIFY governs how data will be displayed within its field area on the screen. This is assigned by the program.

DATAREC.ORIGIN governs if the data will be both converted and displayed, or simply converted. This will usually be set to USERDATA by the program.

DATREC.DEFAULT contains a default value to be displayed on the screen

#### Listing 11.

```
BEGIN (convert)
CASE d.result.kind OF
    integerdata:d.result.i:=inint(datastring);
    realdata:d.result.r:=inreal(datastring);
chardata:d.result.c:=datastring[1];
    monevdata: BEGIN
              inmoney(tempmoney,datastring);
              d.result.m:=tempmoney;
              END;
    datedata: BEGIN
              indate(datastring, tempdate);
              d.result.d:=tempdate;
              END;
    stringdata:d.result.s;=datastring; sendata:BEGIN
              insen(datastring, tempsen);
              d.result.ssn:=tempssn;
              END:
    phonedata: BEGIN
              inphone(datastring,tempphone);
              d.result.phone =tempphone;
              END:
    END;
END:
PROCEDURE scho (c:CHAR);
BEGIN
GOTOXY(d.xpos+charindex-1,d.ypos);
IF(d.justify=securejustify) THEN WRITE(securefill) ELSE WRITE(c)
PROCEDURE been:
BEGIN
WRITE(chr(bell))
END:
PROCEDURE backup;
CASE d.map.kind OF
         sisedata
                  BEGIN
                   IF NOT(charindex)d.map.size) THEN acho(fieldmarker):
                   IF (charindex)1) THEN
                            charinder acharinder-1:
                            echo(fieldmarker);
                            END
                   ELSE been
                   END:
         picturedata
                   BEGIN
                   IF NOT(charindex)length(d.map.pic)) THEN
                            ELSE echo(fieldmarker);
                   IF (charindex)1) THEN
                            BEGIN
                            charindex: wcharindex-1;
                            IF NOT(d.map pic(charindex) IN maskset) THEN BEGIN
                                     echo(d map pic[charindex]).
                                     backup.
                                     END
                            ELSE echo(fieldmarker);
                            END
                   ELSE been
                   END:
         END (CASE):
END:
PROCEDURE keyin (VAR c:CHAR);
               ( SET d.errcode TO -1 IF specialset is pressed
AND EXIT ELSE return a CHAR )
TYPE
         coarray - PACKED ARRAY [0..1] OF CHAR;
VAR
          cc
                   : ccarray;
BEGIN
         REPEAT
                   unitread(2,ocf01,i);
         IF (ord(cc(03))127) THEN col03:-chr(ord(cc(03)-128);
UNTIL (cc(03) IN processet);
IF (oc(03) IN specialset) THEN
                   BEGIN
                   d.justify:=dontjustify;
                   output(d);
d.errcode:=-1;
                   EXIT(input);
                   END
         ELSE o: =cc[0];
END;
PROCEDURE endit;
 charindex:=charindex-1; endinput:=TRUE
PROCEDURE addit;
BEGIN
 response [charindex]: =next;
 charindex:=charindex+1;
END:
                                                                     Listing continued.
```

Special Offer Smartmodem 300 \$219.95 Smartmodem 1200 \$519.95 \$279.95 Micromodem II Micromodem II with Terminal Software \$319.95 Okidata

\$409°5

\$659°5

\$97995

0.0
\$519°5
\$879°5
.#cc.#9

82A

83A

84

#### Star Micronics Gemini 10" \$34985 Gemini 15" \$47995

#### IDS Microprism 80 \$559°5 Prsm 80 Loaded \$1349°5 Prsm132Loaded \$1529\*

#### Transtar 130 Daisy



130p 2k 16cps \$72495 140s 2k 40cps \$129995

#### C Itoh

Prowriter 10"	\$399°5
Prowriter 15"	\$669°5
F10 40cps	\$1349°5
F10 55cps	\$1544 <sup>95</sup>

#### Epson

MX80	\$399°
MX80 F/T	\$459*
MX100	s639°
FX80	\$549°
FX80	3549

#### Microsoft

Softcard Pr/Sy	s \$ <b>459</b> 95
Softcard Plus	\$42895
Z80 Softcard	\$234°5
16K RAMcard	\$8995

#### 41.0

7.50	
Z80 cpm 2.2	\$1449
Z80 cpm 3.0,	

#### 6mhz, 64k \$309°5 Smarterm I \$25995 \$14495 Smarterm II

#### Amdek

300 G 12"	\$154°
300 A 12"	\$169°
Color1LowRes	\$309°
Color 2 Hi Res	\$559°
Color 3 Med Res	\$3009

#### Rana Drives

Elite 1	163	KB	\$299**	
Elite 2	326	ΚB	5469°5	
Elite 3	652	ΚB	5629°5	

Saturn	
32 K RAM	5184°5
64 K RAM	\$209°5
128 K RAM	539995
101	

#### PI 19"G \$13995 \$159°5 PI 2 12"G \$164°5 PI 3 12"A

#### PI 49"A \$159°5 Percom Data Systems

5 mb Hard	\$129595
10 mb Hard	\$1595°5
15 mb Hard	\$1895°
20 mb Hard	\$239595

#### SSM

\$25495 Modem 300 TrnsMdem1200 \$559°5

#### Quadram

Microfazer Print Buffers



-	011	177		
16K	\$164°5			
32K		\$184°5		
64K		\$219°5		
128K		\$279*5		
256K		5619°5		
512K	\$959°			

#### Granbia Boards

wiepinio pour	
Grappler II +	\$135°
PKASO	\$135°
Wizard IPI	\$6995
Dumpling GX	\$119°5

#### Franklin



ACE 1000, Drive, Color, 64K \$139995 ACE 1200, Drive, Color, 128K \$1749°5

We also carry Mountain, Vista, Videx, Corona, Corvus, Axlon, Micro SCI, Prometheus



12 School Street • Peterborough, NH 03458 (603) 924-9881 Free Shipping

```
Listing continued.
               PROCEDURE stuffit;
               ($5-)
               datastring[0]:=ohr(charindex);
               moveleft(response[1], datastring[1], charinder);
               END:
               PROCEDURE inputpicture:
                    d.map.picture STRING is interpreted as follows:
               D OR d means accept chars '0' thru '9' only N OR n means accept chars '0' thru '9' and space L OR 1 means accept alphas AND space A OR a means accepts alphas only
               S OR s means accept digit chars, alphas, OR space X OR x means accept any printable CHAR
               any character appearing IN d.map.bicture but NOT IN the above list will be inserted verbatim into the input STRING.
          BEGIN
          WHILE NOT(endinput) DO BEGIN
                     IF(charindex)length(d.map.pic)) THEN
                                REPEAT
                     IF NOT(next IN controlset) THEN beed;
UNTIL (next IN controlset)
ELSE IF NOT(d.map.pic(charindex) IN maskset) THEN
                                next:=d.map.picCoharindex3
                     ELSE
                          BEGIN
                                GOTOXY(d.xpos+charindex-1,d.vpos);
                                CASE d.map.picCoharindex1 OF
                                  'A'. 'A'
                                       REPEAT
                                            keyin(next)
                                       UNTIL (next IN letterset)OR(next IN controlset);
                                             kevin(nest)
                                       UNTIL (next IN digitset)OR(next IN controlset):
                                       REPEAT
                                             kevin(nest)
                                  UNTIL (next 'IN letterset)OR(next IN controlset)
OR(next=' ');
'n','N':
                                       REPEAT
                                             keyin(next)
                                       UNTIL (next IN digitset)OR(next IN controlset)
OR (next=' ');
                                       REPEAT
                                       keyin(next)
UNTIL (next IN processet);
                                       REPEAT
                                                                                              Listing continued.
```

prior to data entry. The default string may be null. In that case no default is accepted.

DATREC.MAP contains either the maximun number of characters allowed during data entry or a precise mask that will be enforced during data entry. If the program assigns SIZEDATA to DATAREC.MAP.KIND, then it should also assign DATAREC.MAP.SIZE an integer value. If the program assigns PICTUREDATA to DATAREC.MAP.KIND, then it should also assign DATAREC. MAP.PIC a string image.

DATAREC.RESULT.? contains the converted user's input string. The program assigns a value to the tag variant field DATAREC.RESULT.KIND, which governs the conversion procedure subsequently called by the unit. For instance, if DATAREC.RESULT.KIND: = moneydata, then the unit will convert the user's input into a money value, returned as DATAREC.RESULT.M.

Unit DataOps provides three global variables: SECUREFILL is the character printed on the screen when data is

"I would be delighted to hear about improvements."

entered in SECUREJUSTIFY mode. It is preset to an \*(\*) but may be changed by the program. FIELDMARKER is the character used to outline the area on the console where data will be entered.

It is preset to an underscore (\_\_) but may be changed by the program. OUT-PUTSTRING contains the string interpretation of the last item of data sent to PROCEDURE INPUT or PROCEDURE OUT-PUT.

#### Example

Listing 2 shows a meager program that uses DataOps. Two items of data are obtained, a third item is calculated, and all are formatted on the console. Using DataOps in a trivial program is overkill; it is intended for screen-intensive and data-intensive programs such as accounting packages and database managers.

Before compiling or executing the example program or any program that uses DataOps, the unit's code file must be installed into the library file named SYSTEM.LIBRARY located on the boot disk. Proceed as follows:

Step 0—Start with an initialized disk. Name it DA:. Type in all the text files (Listing 1, and Listings 3–11) and store them on DA. Enter the filer and set the prefix to DA. Enter the compiler and compile LISTING1.TEXT to DATAOPS. CODE. Transfer DATAOPS. CODE to a work disk. Save DA in a safe place.

Step 1—Execute the program called LIBRARY CODE (usually found on the Apple Pascal 1.1 System disk named APPLE3:) Follow to the instructions for this program on pp. 188ff in the Apple Pascal Operating System Reference Manual that came with the system.

Step 2—Replace \*SYSTEM LIBRARY with the file NEW LIBRARY. Of course, always work with *copies* of the system disks. In case of castastrophe, recover from the master disks.

#### Conclusion

I hope unit DataOps saves you time and effort in programming projects and inspires you to code and share your favorite units. I would be delighted to hear about improvements in the DataOps implementation, especially about any bugs that have escaped my notice. Strictly as a convenience for those readers who would like to try DataOps but abhor typing in long files, I will send a disk copy of the source for \$10. Enjoy.

136 Cider July 1983

```
kevin(next)
Listing continued.
                            UNTIL (next IN digitset)OR(next IN controlset)
                                    OR(next IN letterset)OR(next='
                  END:
             IF((next=chr(cr))AND(firstkeyin=TRUE)AND(length(d.default))0))THEN
                       BEGIN
                       defaultselected:=TRUE;
                       endit
                       END
                       ELSE IF (nextachr(bs)) THEN backup
                       ELSE IF((next*chr(cr))AND (charindex)length(d.map.pic))) THEN
                                endit
                       ELSE IF ((next=chr(cr)) OR NOT(next IN processet)) THEN been
                       ELSE addit;
                       tirstkeyin:=FALSE;
                       END:
             IF(defaultselected) THEN datastring:=d.default
             ELSE stuffit;
             END;
             PROCEDURE inputfreeform;
             IF (length(d.default))0)AND(next=(chr(cr))) THEN
                      BEGIN
                       defaultselected: =TRUE;
                       FOR charcounter: =1 TO length(d.default) DO
                                BEGIN
                                 next:=d.default[charcounter];
                                 addit;
                                 END:
                       endit;
                       END
             ELSE defaultselected: =FALSE;
             WHILE NOT(endinput) DO
                       BEGIN
                       IF (next=chr(bs)) THEN backup
ELSE IF (next=chr(cr)) THEN endit
                       ELSE IF NOT(next IN processset) THEN beep
ELSE IF (charindex)d.map.size) THEN beep
                       ELSE addit;
                       IF NOT(endinput) THEN
                                 REGIN
                                 GOTOXY(d.xpos+charindex-1,d.ypos);
                       END:
             stuffit;
             PROCEDURE initialize;
             BEGIN
             charindex:=1;
             endinput.=FALSE;
defaultselected:=FALSE;
             firstkeyin = TRUE;
letterset := f'A'...'Z','a'...'s'];
brintset := f'...')'];
digitset := f'0'...'9'];
             specialset =[chr(esc)];
maskset:=['A','a','D','d','L','I','N','n','S','s','X','x'];
              controlset: =(chr(bs), chr(cr)),
              processset :=printset+specialset+controlset:
             blankstring[0] =chr(maxresponse),
             fillchar(blankstring[1],maxresponse.' ');
fillchar(response[1],maxresponse.'?');
              d errcode := 0 ,
     GOTOXY(d.xpos,d.ypos);
CASE d.map.kind OF
                         REGIN
                         IF length(d.default)>0 THEN
                                  BEGIN
                                   IF (length(d.default))d.map.size) THEN
                                  d.default:=copy(d.default:1,d.map.size);
FOR i:=1 TO d.map.size DO WRITE(' ');
GOTOXY(d.zpos,d.ypos);
                                   WRITE(d.default);
                                   END
                         ELSE FOR i:=1 TO d.map.size DO WRITE(fieldmarker);
                         END:
               picturedata
                         BEGIN
                            length(d.default)>0 THEN
                                  BEGIN
                                   IF (length(d.default))length(d.map.pic)) THEN
                                       d.default:=copy(d.default,1,length(d.map.pic));
                                   FOR i:=1 TO length(d.map.pic) DO WRITE('GOTOXY(d.mpos.d.ypos);
WRITE(d.default);
                                   END
                         ELSE FOR i:=1 TO length(d.map.pic) DO
                             IF NOT(d.map.pictil IN maskset) THEN WRITE(d.map.pictil) ELSE WRITE(fieldmarker);
                         END;
               END (CASE);
     GOTOXY(d.xpos,d.ypos);
   BEGIN (input)
   initialize:
       (d.map.kind=picturedata) THEN inputpicture ELSE inputfreeform;
   convert:
   output(d);
   END :
```

### **Settle Your Bowling Scores** "BOWL-KEEPER"

Introductory Offer \$24.95

- Stores, Calculates and Prints
  - Individual games
  - Weekly series
  - Weekly average
  - Total pins
  - Cumulative average
  - Handicap (optional)
  - High series
  - High game
- Menu Driven
- · League or Individual
- Applesoft Basic
- Unprotected
- Apple II+, Single Disk

<b></b>
Copies Bowlkeeper @ \$24.95 ea.
Total
5% Sales Tax (FL residents only)
Postage & Handling
Total Order

City\_ \_State \_\_\_\_Zip

> Send Check or Money Order **SOFTWARE UNLIMITED** P.O. Box 6361 Clearwater, FL 33518

(C.O.D. Orders ONLY 813/797-5119)

Circle 314 on Reader Service card.

# **Apple Video**'

Works with all Apple II or Apple IIe computers.

- Easy to install
- High reliability

Low price includes: Modulator, Video Switch Box and 12 feet of cable.

(NY State Res. add applicable tax Add \$3 shipping and handling)

Computer Corp.

81 Plymouth Road, Plainview, N.Y. 11803 516 433-6745

Apple II and Apple are registered trademarks of Apple Computer Inc.

Dealer Inquiries Invited

# Confessions of a Franklin Owner

How one man turned his back on the Apple for... the Other Machine.

#### by Gerry Souter

ife is not easy for a Franklin owner, standing alone in the orchard. I thought of submitting this under a nom de word processor, but at the last moment I decided to let the chips fall where they may. You have to take a stand somewhere and what better place than in a publication devoted to the Apple.

Let me risk instant rejection by stating that this is not an apologia. The Franklin computer is an excellent machine and a real workhorse. Many. many hours have been spent hunched over its hot keyboard since it was uncrated in my home some months ago. This is no sleezoid compilation of bits and pieces imported from the Third World and cobbled into a tatty imitation. The Franklin is a stand-alone computer designed to take advantage of the widest selection of software and some of the better peripherals available. At the time I made my purchase (the waning months of 1982), the features it offered were very competitive.

I had shopped for two months before narrowing my purchase options down to the most computer I could get for the money I had to spend. Since I am a writer, word processing was paramount, and since my wife runs a graphic design business from our home, business management and eventual graphics packages were needed.

A friend of mine owned an Apple and touted it to the skies. He even let me fondle the keys and make the G beep. He ran mailing lists, word processing, spreadsheets, games, the whole gamut of software, churning it

"I noticed an unfamiliar shape crouching on the counter top. The lump was brown and beige and sort of squarish."

out through a huge Perkin Elmer letter quality printer he got in a horse trade. The amount of Apple software seemed limitless and the II Plus chugged away day and night without complaint. There were a few quirks to be noted, however.

He described how he had wandered around inside his Apple with a soldering iron and some bell wire to effect the legendary "shift key option." I blanched at the idea of drooling hot solder around those delicate-looking innards and poking wires into tiny holes. Sobered by the possibility of turning my investment into a ten pound paperweight, I decided I could

get along using the escape key if I had to.

Another problem was entering columns of numbers into his spreadsheets. The typewriter-style keyboard was inconvenient at best. Still, I persisted. I had spent years pecking away at the standard QWERTY keyboard. In the end, the vast amount of available software and peripherals swayed me. I sought out the best deal on an Apple.

Having found an amiable Apple dealer who would take my money a little at a time, I went to his shop with my car trunk empty. As he showed me his best package deal, I noticed an unfamiliar shape crouching on the counter top. The lump was brown and beige and sort of squarish. On top of its huge, aircraft-carrier-size lid, an NEC monitor continuously scrolled the words, "I am a Franklin Ace computer...Won't you please buy me for 'n' dollars...?"

I was moved. "What's that?" I asked. "We used to be a Franklin dealer," the salesman answered. "That's the last model we have in stock."


A memory stirred, recalled from the tons of magazines and literature I had pored over. The light seemed to leave the salesman's eyes as I moved closer to the Franklin. In my mind's microfiche, the specs came together: 64K RAM, full keypad with a set of math operators, built-in fan, upper/lowercase letters—and Apple hardware and

Address correspondence to Gerry Souter, 905 E. Frederick St., Arlington Heights, IL 60004.

### **APPLE users**

# Discover the ultimate in quality printing.

# The Tally MT 160L \$798 complete!



The Tally MT 160 is the one machine solution to every application. A printer for today that you won't outgrow tomorrow. It does word processing duty. . . letter quality text, proportional spacing, margin justification, auto centering. It faithfully captures your Apple graphics routines. And at 160 cps bi-directionally, it prints reports as fast as you can use them. Make it a point to see the MT 160 at your computer dealer.

#### MANNESMANN TALLY

8301 S. 180th St., Kent, WA 98032 For the name of the sales outlet nearest you, call toll free 1-800-447-4700.

(In Illinois 1-800-322-4400)

software compatible! It was huge, half again as large as the Apple. It was brown with an orange stripe. It was last year's model—the Ace 100. It was the last puppy in the window, the runt of the litter.

"N dollars?" I asked. The salesman nodded numbly. "Then I could afford a second disk drive—that Apple Disk II—and an Apple dot matrix printer?"

"Yes...yes," he answered, the light returning beneath his shaggy brows.

"Done," I said, stroking the NEC monitor which accompanied the deal and was still scrolling its plaintive message. I switched off the screen.

That was months ago. Today, words fill my disk files, numbers virtually thunder across my VisiCalc. I have become a connoisseur of word processors, having tried AppleWriter II, Screenwriter II and finding simple pleasure in the one I am using to write this manuscript: Acewriter, of course. It needs no shift key modification to give full keyboard function and I have an 80-column screen with full-size letters—thanks to horizontal scrolling. All keys repeat their duties effortlessly, and the tab key is a joy, sitting as it does above both a break and a pause key. I use the latter convenience to page through my homework from the Applesoft basic programming course I'm taking at the local community college.

I heard that sneer! I've encountered it before—mostly in Apple showrooms when I buy disks and other supplies. I've seen Apple salesmen go pale at the mere mention of "Franklin." Some can barely control their rage. "No color!..." they stammer. "No serial interface!" "Screwed up ROMs!" "Big and stupid-looking!" "... programs won't run!" Sometimes, just a puff of dust comes out of their mouths and they faint away behind the counter.

Sure, there's no color, but I don't have a color monitor yet. When I'm ready for that big jump, Franklin has a hard-wired board that will do the trick. As far as screwed-up ROMs and programs that won't run? Well, I haven't found an Apple program that won't run on my old Ace 100 system. The Ace 1000 and the new 1200 must be at least as good. Yes, my beast could almost store an Apple inside it—for all intents and purposes, it does. But that's

okay. I like a sense of solidity. Besides, there's that orange racing stripe.

Being a Franklin owner, I've grown accustomed to that blank stare I receive at cocktail parties when someone asks me what kind of computer I own. I reassure them by saying, "It's sort of a

"I haven't found an Apple program that won't run on my old Ace 100 system. . . . Besides, there's that orange racing stripe."

great, big Apple." They nod with approval and I am admitted back into their circle.

The same thing happened with the computer club at work. Most members own either an Apple, or the TRS Color Computer. They are electronic engineers, so forgive them. By the time they finish marching around inside the Radio Shack products, wierd hybrid machines are born. I joined and heads swiveled around when I announced my brand—but, surprisingly, I found I was not alone and those in the club who shared my eccentricity were normal-appearing human beings without scales or horns. I almost wept. In the meantime, all our software literature and hardware purchase lists have been amended to read "Apple/Franklin compatible."

And so, you Apple folk, while you ponder the Lisa, the Macintosh and the IIe, think about us, your brothers, playing with our keypads, buying tons of Apple software, buying crates of Apple peripherals, programming the same Applesoft FOR/NEXT loop. We just couldn't help making Aces out of ourselves.

# Ampersand Number Converter

This may be the world's handiest number converter.

#### by Richard L. Emerson

orking with Apple utility programs usually requires some conversion of numbers from hexadecimal to decimal and the reverse. The conversion is complicated by the frequent use of negative numbers for memory locations above hexadecimal \$7FFF (decimal 32767). The number conversion can be accomplished using printed conversion tables, a hand calculator, pencil, paper and a little time. This, however, violates a basic rule of the computer user's unwritten code—let your computer do the calculating.

Hex-dec conversion programs show up frequently in computer magazine articles. Some use Basic and others use assembly language. They convert one or many digits, in one or both directions, and are proclaimed in some cases to be the "world's shortest converter" or the "ultimate converter." But there is a problem; they are not always easy and convenient to use.

This number conversion program operates without the bother of entering the monitor and then returning to Basic. It makes conversions without dumping the program and enters hexadecimal numbers, positive decimal numbers and negative decimal numbers without elaborate selection rou-

tines. All appropriate conversions are displayed together, and the program also reminds the user how to enter the numbers to avoid having to memorize or look up the required procedures.

The assembly language and Applesoft Basic programs in the following two listings allow the instructions to be

"This, however, violates a basic rule of the computer user's unwritten code—let your computer do the calculating."

displayed and the program to be put in the computer memory by one simple keyboard entry. Once the program is in memory, number conversion is as easy and as complete as the following entry and display examples indicate:

]&53248 \$D000 53248 - 12288 ]&-151 \$FF69 65385 - 151 ]&182 Negative conversions are displayed only when the entry is greater than \$7FFF. Numbers greater than 65535 cause an ? ILLEGAL QUANTITY ERROR message. Hexadecimal digits other than 0 to 9 result in ? SYNTAX ERROR. If more than four hex digits are entered, the extras are ignored.

While the applications are not too evident, decimal formulas can be entered also, as indicated by the following entry and display examples. The results are displayed as integers not greater than 65535.

]&4\*4096 \$4000 16384 ]&450.95-327.15 \$007B 123

This handy program has one resident bug. The entry of any hexadecimal number containing the sequence DEF, such as &\$FDEF, causes a ? SYNTAX ERROR message. DEF is a reserved word used in the define function command as indicated on page 122 of the Applesoft Basic Programming Reference Manual. This limitation is not much of an inconvenience since the 32

Address correspondence to Richard L. Emerson, 7921 Borson St., Downey, CA 90242.

memory locations involved are not significant locations.

#### **Assembler Program Listing**

The Apple Assembler/Editor was used for the Ampersand Number Converter assembly language listing. See Listing 1. The program is located on page 3 of memory from \$0345 to \$03CA, at the end of the \$0300 to \$03CF space available for machine language programs. This leaves room for other short routines that start at \$0300. Lines 19 to 29 list the many monitor and Applesoft Basic locations and subroutines used to minimize the program length.

When the program is BRUN, the instructions in lines 35 to 41 set the ampersand (&) vector in locations \$03F5 to \$03F7 to make the computer jump to the start of the Convert Numbers (CONV) routine at \$0355 when the & command is entered. Refer to page 65 of the Apple II Reference Manual for a reference to these locations.

The CONV routine starts by checking the accumulator (A) to see if the first character after the & in the entry is a hex sign (\$). If it is, the computer falls through to the Hex Input routine in lines 50 to 77. This routine converts the first four ASCII hex digits in the entry into a two-byte number. It is based on the monitor GETNUM subroutine located from \$FF8A to \$FFBD with the entry point at \$FFA7. The modifications include use of the LINNUM locations to assemble the two-byte number, conversion of ASCII character codes with the high bit reset, and stopping after the first four digits. The use of the Applesoft subroutine Data in line 76 is necessary to avoid a ? SYNTAX ERROR message even for valid entries. This subroutine moves the text pointer (TXTPTR at \$B8 to \$B9) to the end of the entry.

If the first character after the & in the entry is not a hex sign (\$), the computer branches to the Decimal Input (DEC) routine in lines 81 and 82. The two powerful Applesoft subroutines FRMEVL and GETADR used there evaluate the decimal number or formula in the entry, leave the result in the floating point accumulator (FAC at \$9D to \$A3), and then convert the re-

Listing 1. Ampersand Number Converter.

```
SOURCE FILE: AMP NUMBER CONV
0000:
                  2 *
0000:
                                         AMPERSAND
0000:
                                    NUMBER CONVERTER
0000:
0000:
                                    BY R. L. EMERSON
0000:
                  8 *
0000:
                          BRUN PROGRAM
0000:
                          ENTER HEX OR DECIMAL NUMBERS AS
00000
                 11 *
                          &$ED24, &60708, OR &-4828
HEX AND POSITIVE AND NEGATIVE
                 12 * 3
0000:
0000:
                          DECIMAL NUMBERS WILL BE DISPLAYED
0000:
                  14 * 4
                          SOLVES DECIMAL FORMULAS WITH
0000:
                 15 *
                          INTEGER ANSWERS TO 65535, ENTER %2*3
0000:
                 16
0050:
                 19 L'INNUM
                                              ; 2 BYTE NUMBER LOCATION
                             EQU
                                   $50
0200:
                 20 BUF
                                   $0200
                                              INPUT BUFFER
                              EQU
                 21 AMPERV
03F5:
                              EQU
                                   $03F5
                                              AMPERSAND VECTOR LOCATION
                                              MOVE TXTPTR TO END OF INPUT
FORMULA IN BUF TO FAC
D995:
                 22
                    DATA
                                   $D995
                              EQU
                    FRMEVL
DD7B:
                              EQU
                                   $DD7B
                                   $E752
F752:
                 24 GETADR
                              FOIL
                                              FAC TO 2 BYTE INTEGER IN LINNUM
                 25
ED24:
                                              PRINT DECIMAL NUMBER IN X,A
                    LINPRT
                              EQU
                                   $ED24
                                              PRINT HEX NUMBER IN X,A
F941:
                 26
                    PRNTAX
                              EQU
                                   $F941
F948:
                              EQU
                                   $F948
                    PRBLNK
                                              PRINT 3 BLANKS
FD8E:
                 28 CROUT
                              FOIL
                                   $FD8F
                                              PRINT CARRIAGE RETURN
FDED:
                    COUT
                              EQU
                                              PRINT BYTE IN A
                                   $FDED
     - NEXT OBJECT FILE NAME IS AMP NUMBER CONV.OBJO
                 31
                              ORG
                                   $0345
                                              ; AT END OF $0300-$03CF SPACE
0345:
                 33 *** SET AMPERSAND VECTOR ***
0345:A9 4C
                                              SET AMPERSAND VECTOR TO JUMP
                 35
                              LDA
                                   #$4C
0347:8D F5 03
                 36
                              STA
                                   AMPERV
                                              TO CONV
034A: A9 55
                 37
                                   #>CONV
034C:8D F6 03
                 38
                              STA
                                   AMPERV+1
034F:A9 03
                 39
                              LDA
                                   #<CONV
0351:8D F7 03
                 40
                                   AMPERV+2
0354:60
0355:
                 43 *** CONVERT NUMBERS ***
0355:C9 24
                 45 CONV
                              CMP
                                   #$24
                                              ; CHECK FOR HEX $ IN A
0357:D0 35
                                              BRANCH ON DECIMAL INPUT
                              BNE
                                   DEC
0359:
                 48 * HEX INPUT *
0359:A9 00
                              LDA
                                   #$00
                                              FIRST 4 ASCII HEX DIGITS IN BUF
035B:85 50
                 51
                                   LINNUM
                                                TO 2 BYTE NUMBER IN LINNUM
                              STA
                                   LINNUM+1
                                              : BASED ON MONITOR GETNUM
035F:A0 02
                                              : ROUTINE FROM $FF8A TO $FFBD
                              LDY
                                   #$02
0361:B9 00 02
                 54 NXTCHR
                              LDA
                                   BUF, Y
                                              START AFTER & AND $
0364:F0 22
                 55
                              BEQ
                                   EOL
                                              ; BRANCH ON END OF LINE $00,
0366:08
                 56
                              INY
                                               LESS THAN 4 DIGITS
                              EOR
                                   #$30
                                              CONVERT ASCII 0-9, $30-$39,
0369:C9 0A
                 58
                              CMP
                                   #$0A
                                                TO $00-$09
                                              ;BRANCH ON 0-9
;CONVERT ASCII A-F, $41-$46,
; TO $FA-$FF (CARRY SET)
036B:90 09
                 59
                              BCC
                                   DIG
036D:69 88
036F: C9 FA
                 61
                              CMP
                                   ##FA
0371:B0 03
                              BCS
                                   DIG
                                              BRANCH ON A-F
                 62
0373:40 94 03
                              JMF
                                   PRINT
                                              NOT HEX DIGIT
0376:A2 03
                 64 DIG
                              LDX
                                   #$03
0378:0A
                 65
                              ASI
                                              : DUMP USELESS HIGH ORDER
0379:0A
                                              : NIBBLES $0 AND $F
                              ASL
                 66
037A: 0A
                 67
                              ASL
037B: 0A
                              ASL
                 68
037C:0A
                    NXTBIT
                                              :LOW ORDER BIT INTO CARRY
                 69
                              ASL
                 70
037D:26 50
                              ROL
                                   LINNUM
                                              CARRY BIT INTO LINNUM
037F:26 51
                 71
                                   LINNUM+1
                              ROL
                 72
73
0381:CA
                              DEX
0382:10 F8
                                   NXTBIT
                                              :STOP AT 4 BITS
                              BPL
                 74
0384:C0 06
                                   #$06
                             BCC
0386:90 D9
                 75
                                   NXTCHR
                                               STOP AT 4 DIGITS
                 76 EDL
77
0388:20 95 D9
                              JSR
                                   DATA
                                              TO AVOID SYNTAX ERROR MESSAGE
038B:4C 94 03
                                   PRINT
038E:
                 79 * DECIMAL INPUT *
```

Listing continued.

038E:20	7B	DD	81	DEC	JSR	FRMEVL	FORMULA IN BUF TO FAC AND THEN
0391:20	52	E7	82		JSR		TO 2 BYTE INTEGER IN LINNUM
0394:			84	* PRINT	NUMB	ERS *	
0394:A9	A4		86	PRINT	LDA	#\$A4	PRINT HEX \$
0396:20	ΕD	FD	87		JSR	COUT	- 4
0399:A6	50		88		LDX	LINNUM	
039B: A5	51		89		LDA	LINNUM+1	u .
039D:20	41	F9	90		JSR	PRNTAX	PRINT HEX NUMBER
03A0:20	48	F9	91		JSR	PRBLNK	PRINT 3 BLANKS
03A3: A6	50		92		LDX	LINNUM	
03A5: A5	51		93		LDA	LINNUM+1	w
03A7:20	24	ED	94		JSR	LINPRT	PRINT POSITIVE DECIMAL NUMBER
03AA: 20	48	F9	95		JSR	PRBLNK .	PRINT 3 BLANKS .
03AD: A5	51		96		LDA	LINNUM+1	NO NEGATIVE PRINT UNLESS >\$7FF
03AF: 10	16		97		BPL	END	
03B1:A9	AD		98		LDA	#\$AD	;PRINT MINUS -
03B3:20	ED	FD	99		JSR	COUT	
03B6:18			100		CLC		CONVERT POSITIVE DECIMAL
03B7:A5	50		101		LDA	LINNUM	; TO NEGATIVE DECIMAL
0389:49	FF		102		EOR	<b>#</b> 事FF	
03BB:69	01		103		ADC	#\$01	
03BD: AA			104		TAX		
03BE: A5	51		105		LDA	LINNUM+1	
03C0:49	FF		106		EOR	##FF	
0302:69			107		ADC	#\$00	
0304:20					JSR	LINPRT	PRINT NEGATIVE DECIMAL NUMBER
0307:20	8E	FD	109	END	JSR	CROUT	PRINT CARRIAGE RETURN
03CA: 60			110		RTS		

```
REM NUMBER CONVERTER MAKER -- MAKES AN EXEC FILE NUMBER

CONVENTER TO DISPLBY INSTRUCTIONS AND RUN THE

AMPERSAND NUMBER CONVERTER BINARY PROGRAM

110

REM TO USE, ENTER 'EXEC NUMBER CONVERTER'

120

PRINT CHR$(4); "UPEN NUMBER CONVERTER"

130

PRINT CHR$(4); "WRITE NUMBER CONVERTER"

140

PRINT "PRINT"CHR$(34) "TO CONVERT NUMBERS, ENTER HEX OR_

DECIMALNUMBERS AS $$ED24, $60708, OR $-4828"CHR$(34)

PRINT "BRUN AMP NUMBER CONV":

REM LOADS FROM $0345 TO $03CA

160

PRINT CHR$(4); "CLOSE NUMBER CONVERTER"

END

Listing 2. Number Converter Maker.
```

sult into a two-byte positive integer in LINNUM. If the resulting number is negative, the positive integer in LINNUM is 65536 minus the negative number.

Both the Hex Input and Decimal Input routines display the hex and positive and negative decimal numbers by means of the Print Numbers (PRINT) routine in lines 86 to 110. The hex sign (\$) is printed followed by the contents of LINNUM in the X and A registers as a hex number using the monitor subroutine PRNTAX. Three blanks are printed by PRBLNK and then the X and A registers are loaded again from LINNUM to print the positive decimal number with Applesoft subroutine LINPRT.

After more spaces, the high order byte of LINNUM is checked to see if bit 7 is set indicating a number greater than \$7FFF. If not, the computer branches

to END and no negative decimal number is displayed. If bit 7 is set, however, a minus sign (-) is printed and the equivalent negative decimal number is obtained by complementing the number in LINNUM with EOR #\$FF instructions and then adding \$01. This has the same effect as subtracting the number from 65536. The negative decimal number is then displayed using LINPRT. A carriage return is output through monitor subroutine CROUT to space the number of displays apart for easier reading on the screen. A return from subroutine instruction RTS returns the computer to an Applesoft prompt () for the next entry.

The assembly language program can be assembled and saved on a disk by using your own assembler program. Or the 134 bytes of machine code can be entered directly into memory as in-

dicated on page 44 of the Apple II Reference Manual. The machine code should be saved on a disk as a binary file by entering BSAVE AMP NUMBER CONV, A\$0345, L134.

#### **Applesoft Program Listing**

While the Ampersand Number Converter can be put into operation by a simple BRUN AMP NUMBER CONV keyboard entry, the instructions for using the program can be displayed and the binary file BRUN all at the same time by use of a short EXEC file on the same disk.

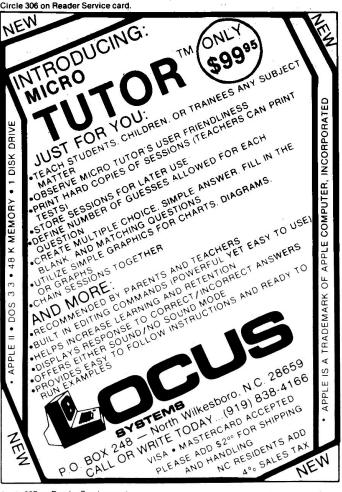
The Applesoft Basic listing Number Converter Maker should be entered as shown in lines 120–170. (See Listing 2.) The REM statements are not required.

"The Applesoft program should be saved on a disk, at least until correct operation of the text file is confirmed."

When this program is run, it creates a text file on a disk with the file name Number Converter. The Applesoft program should be saved on a disk, at least until correct operation of the text file is confirmed. When EXEC NUMBER CONVERTER is entered, the text file displays the instructions in line 140 and then the AMP NUMBER CONV binary file is BRUN ready for use.

For a description of the creation and operation of EXEC files, see chapter 7 of the Apple II DOS Manual. CHR\$(4) is the control-D necessary for use of DOS commands within a program. CHR\$(34) provides quotation marks (") for DOS that are necessary to allow the instructions within conventional quotation marks to be displayed on the screen.

The Ampersand Number Converter will remain in memory for use until Applesoft is booted again, unless the page 3 memory space is used for some other assembly language program.



### PROTECT YOUR APPLE\* KEYBOARD

#### PLEXA-LOK

#### PROTECT YOUR EXPENSIVE INVESTMENT

OFFERED FOR THE FIRST TIME PLEXA-LOK COMES WITH A 30-DAY MONEY BACK GUARANTEE IF NOT SATISFIED!

> PLEXA-LOK slips up and over the keyboard then gently snaps into position.

- Your valuable computer is protected from objects and spills directly on top of keyboard which could cost hundreds of dollars to repair!
- PLEXA-LOK allows your secretary to go on break without having to worry about visitors accidentally destroying their hours (and your \$) of work.





ALLOWS computer to

TM APPLE COMPUTER Inc.

MON.-FRI. 9:00-5:00

MasterCard and Visa Accepted Dealer Inquiries Welcome

Æ LAST ELECTRONICS

P.O. BOX 1300S SAN ANDREAS, CA 95249 (209) 754-1800

#### INTRODUCTORY SPECIAL

APPLE II \$19.95 FROST 1.50 extra

Prepaid UPS Continental USA CA Residents Add 6% Tax

MONITOR SKEWING TESTS
MONITOR & MODULATOR CALIBRATION
MONITOR TEXT PAGE TEST
MONITOR TEST PATTERN
MONITOR & TY YOKE ALIGNMENT
LO-RES COLOR TESTS
HI-RES COLOR TESTS
HI-RES COLOR TESTS
HI-RES COLOR TESTS

Circle 387 on Reader Service card.

### WHEN THE CHIPS ARE DOWN

## "master diagnostics + plus"

It's reasonable to suspect that every Apple owner has wondered at some time or another, if all those chips are working up to par, or if it's time for Disk Speed Calibration, Head Cleaning or General Maintenance

Master Diagnostics Plus is a comprehensive diagnostics package for the Apple computers. As a diagnostic set, it can save unhooking all the peripherals and carrying an Apple to the dealer every time a minor hardware problem is suspected or periodic maintenance procedures are required, such as DISK SPEED CALIBRATION, MONITOR ALIGNMENT, DRIVE HEAD CLEANING. etc., etc. Necessary maintenance is made easy by the routines and documentation provided.

For those without a service center nearby, the diagnostic routines can save travel or shipping and considerable downtime for minor problems. Anyone lighting glitches in a program would rest a little easier knowing the computer, at least, is working property.

As quoted in NIBBLE magazine: "Master Diagnostics Plus is an impressive collection of diagnostic routines for the Apple II and Apple II Plus. It is capable for supplying sufficient information so you know whether or not your computer is performing normally. Regular use of the maintenance routines and supplies will help to insure top-notch operation. The peace of mind alforded by being able to regularly monitor computer performance is well worth the price of the program. This package should be in the library of every Apple user \_\_ " Also received "AAA" reviews in every U.S. Micro Mag

Specify Version II or //e

**REQUIRES: 48K, FP IN ROM** 

1 DISK DRIVE, DOS 3.3 master diagnostics \$55.00

unlimited warranty master diagnostics + plus \$75.00

MOTHERBOARD FOM TEST
APPLESOIT CARD TEST
INTEGER CARD TEST
MOTHERBOARD RAM TEST
IOK RAM CARD TEST
AUX RAM TEST
80 COLLUMN CARD TEST
PARALLEL CARD TEST
SPEAKER FUNCTION TEST
SOUARE WAVE MODULATION
ON BOARD HELP

THE TESTS INCLUDE THE TESTS INCLUDE
DISK DRIVE SPEED CALIBRATION
DRIVE HEAD READ/WRITE TEST
WRITE PROTECT SWITCH TEST
DRIVE HEAD CLEANING ROUTINES
DISK ORIVE MAINTENANCE
DC HAYES MICROMODEM II TEST
PADDLE & SUTTON TEST
PADDLE DRIFT TESTS
PADDLE ORIFT TESTS
PADDLE ORIFT TESTS
INTERNAL MAINTENANCE
FORTY PAGE MANUAL

RND HI-RES COLOR GENERATOR GENERAL MAINTENANCE \* APPLE //e

THE + plus

master diagnostics + plus provides everything needed to maintain your computer. The entire package is housed in our own molded case to protect against static electricity, x ray and other contaminants.

- Included in the kit is:

  THE DIAGNOSTICS DISKETTE

  FORTY PAGE PROCEDURE MANUAL

  HEAD CLEANING KIT + 2 CLEANING DISKS

CRT SCREEN CLEANER
 COMPUTER/DRIVE HOUSING CLEANER
 REUSEABLE CHAMOIS TIPPED WANDS

ORDER TOLL FREE ANYTIME or SEE YOUR NEAREST DEALER MasterCard, Visa & C.O.D. users call: 1-800-835-2246 Kansas Residents call: 1800-362-2421 Add: \$5.00 shipping outside U.S. & Canada



Technical Products, Inc. 25 PROSPECT STREET . LEOMINSTER, MA 01453







# discounte

# CALSOFT

Personal — Entertainment — Business

s/15% to 25% Discount off List Price

CALSOFT |

We have all the latest software—ASK US! ATARI, IBM PC, CP/M: send for FREE catalog!

Low Discount Prices/15% to 25% Discount off List Price
Fast Convenient Service/Same day shipping on most orders
Large Selection of Software/Call or Write for our FREE Catalog!

Call Toll Free: (800) 423-5290 In California: (213) 991-9641

BEAGLE	List Price	Our Price	PENGUIN List	Qur Price
DOS Boss		20.40	Complete Graphics System 69.95	
Utility City		25.05	*Graphics Magician 59.95	
Apple Mechanic		25.05	Special Effects 39.95	
Pronto DOS		25.05	Spy's Demise 29.95	
Flex Text		25.05		
riex Text	29.50	25.05	Transylvania	29.70
BRODERBUND			GENERAL MANAGER	
Apple Panic		25.45	229 00 171.75	
David's Midnight Magic		29.70	177.75	
The Arcade Machine		44.95		
Star Blazer		27.15	SIERRA ON-LINE	
Choplifter		26.20	HI-RES Adventures 0-5	15% OFF
Serpentine		29.70	*Dark Crystal 39.95	
Sea Fox	29.95	25.45	*Cross Fire 29.95	
AE		29.70	LISA 79.9	
Bank Street Writer	59.95	50.95	Screenwriter II 129.9	
			★Screen Writer Professional 199.9	
CONTINENTAL				
	74.05	FA 00	★ Ultima II	
Home Accountant		56.20	Frogger 34.9	
*CPA Modules #1-4 (each)		187.50	Cannonball Blitz 34.9	
FCM	99.95	84.95	The Artist 79.99	
			Laf-Pak	
DATA MOST			★Pest Patrol	
Snack Attack	29.95	25.45	*Lunar Leepers 29.9	
Swashbuckler		29.70	Jawbreaker (all new version)	
*Tubeway		26.20	Assistant Manager 89.9	
*Aztec		29.95	Lunar Learning	
Missing Ring		25.45	Dragon's Keep	5 <b>25.45</b>
Thorolian Tunnels		25.45		
	20.00	20.75	SIR-TECH	
EDU-WARE			Wizardry	42.45
Empire I, II (each)	32 95	28.00	Knight of Diamonds	29.70
Rendezvous		33.95	Legend of Llylgamyn	
Prisoner 2		28.00	Star Maze 34.95	
Algebra series (each)		33.95	process on a processor administrative translational Day	
Fractions/Decimals (each)		41.65		
PSAT/SAT Word Skills (each)		41.65	SOFTWARE PUBLISHING	
roal/oat word Skills (each)	49.00	41.05	★PFS 140.00	105.00
			PFS: Report	106.25
INFOCOM			★PFS: Graph	105.00
★Zork i, II, III (each)	39.95	29.95	and the state of t	_
* Deadline		37.45		
Starcross	39.95	33.95	SOUTHWESTERN	
a a			★Merlin 64.95	48.70
<del></del>			Ascii Express Professional	110.45
MULTIPLAN			Z-Term 99.95	84.95
275 00 206.2	5			
			SPINNAKER	
MICROSOFT			Snooper Troops #1, #2 (each) 44.95	38.20
Typing Tutor II	04.05	04.00	Story Machine 34.99	29.70
★TASC Compiler		21.20	Face Maker 34.99	5 29.70
		131.25	★ Delta Drawing 59.95	44.95
RAM Card	99.95	84.95		
TG PRODUCTS			STONEWARE	
*Joystick	59.95	44.95	★DB Master 229.00	0 171.75
Game Paddles		33.95	≠DB Master Utility Pak #1	
	55.55		DD 11-1-11-11-11-11-11-11-11-11-11-11-11-1	

44.95

55.20

55 95

SIRIUS SOFTWARE	List Price	Our Price
Gordon	39.95	33.95
★The Joyport	49.95	37.45
Kabul Spy	34.95	29.70
Bandits	34.95	29.70
Escape from Rungistan	29.95	25.45
★Free Fall	29.95	22.45
Blade of Blackpoole	39.95	33.95
★Type Attack		29.95
Flip Out	29.95	25.45
Wavy Navy	100000000000000000000000000000000000000	29.70
Repton		33.95
Critical Mass		33.95
STRATEGIC SIMULATIO	NS	
*Southern Command		44.95
Napoleon's Campaigns	59.95	50.95
Road to Gettysburg		50.95
Pursuit of the Graf Spee		50.95
Guadalcanal Campaign		50.95
Cytron Masters	39.95	33.95
Galactic Gladiators		33.95
★The Cosmic Balance		29.95
★Germany: 1985		44.95
Battle for Normandy	39.95	33.95
Galactic Adventure	59.95	50.95
★ Bomb Alley		44.95
Epidemic		29.70
Fighter Command		50.95
VISICALC		
25900 193.7	5	

money and the contract of the

VISICORP	
★Visitrend/Visiplot 300.00	225.00
±Visifile	193.73
Visiterm	85.00

We also carry complete lines from the following companies:

ASHTON-TATE • AVANTE-GARDE **BUDGECO • DATASOFT** EAGLE . HAYDEN HAYES . HOWARD KRAFT • KENSINGTON LEARNING CO. MICROLAB MICROPRO • PEACHTREE SILICON VALLEY . MUSE ODESTA • QUALITY SOFTWARE DIMENSIONS SENSIBLE . SORCIM SUBLOGIC . SYNERGISTIC ULTRASOFT . VIDEX

If you don't see it, Ask Us!


### CALSOFT

346 N. Kanan Rd. #103 Agoura, CA 91301 Call Toll Free: (800) 423-5290 In California: (213) 991-9641

We accept Mastercard & Visa (include # and Expiration Date), check, COD (\$1.50 extra), or Money Order. California residents add 6% sales tax. Include \$2.00 for shipping (UPS Blue Label \$3.00, Canada \$6.00, other foreign countries 10% of order - minimum \$10.00).

★ Sale prices are through June only! Prices subject to change without notice.

### Interaction - A Child's World



hen we first acquired our Apple in the spring of 1980, I wondered what its influence might be on the children. Computers were certainly not a part of my home environment; I never expected that I would own one.

Our five-year-old has shown us that the computer is an integral part of the house. Darrel loves to create houses, cars, people, etc., out of paper, and his latest homemade toy is a computer! It began with a flattened tube of orange paper on a blue paper base. The keys are a series of cuts, with the paper folded so that they stick up; other pieces of paper are pasted on as switches, one for the

#### by Tobi Hoffman

computer, the other for the disk drive, which is a slot on the body of the machine. Small squares of black paper are the disks, complete with holes. The drive latch is a lollipop stick that hooks into a taped-on strip of paper. Disk storage is inside the computer itself, where disks tend to end up when inserted. The monitor is a frame of pink paper, with a rectangle of light green paper taped inside.

Although the computer console in the picture might seem to be back-


Address correspondence to Tobi Hoffman, 58 Hilldale Road, Ashland, MA 01721.

wards, judging by the words "Darrel's Computer" written across it, Darrel assures me that that is how it is supposed to be; the disk drive slot has to be in the back, because that is where the disk drives are!

Darrel has just begun to program games into his computer. The picture shows the Pac-Man characters on the screen. Another screen, for Alien Invaders, is being prepared. He does have a collection of disks, which I assume are general utility programs. One of them, he tells me, is Super-Text.

He has not told me of any plans for marketing his computer, but with time, he could go far! ■

# CHZEIRAREIL-



## THE LEGENDARY FANTASY ROLE-PLAYING SIMULATION

Overlord" you begin a challenging and totally absorbing journey through a 10-level, 3-dimensional maze. Create, then command, a hearty band of up to six adventurers who all must cooperate to explore a deep and mysterious maze in search of loot and glory.

The mages cast spells; thieves plot to steal treasure; and warriers battle the monstrous fiends of the underworld. In Wizardry®, no one remains unchanged; each member of the party grows in age, experience and, you hope, wisdom.


The puzzles, passageways and personalities in "Proving Grounds" have already fascinated and astounded the computer world and created a dedicated following of players. Find out why—place yourself under the spell of Wizardry®.

## KNIGHT OF DIAMONDS... THE SECOND SCENARIO

The characters with whom you fought through to the 10th level in "Proving Grounds" must now call upon every ounce of resourcefulness to save the City of Llylgamyn. In fact, they must have reached the 13th level of power merely to survive!

The same high resolution, 3-dimensional visual effects that thrilled you in the first scenario are here—and more. "Knight of Diamonds," so eagerly anticipated by Wizardry players everywhere, surpasses highest expectations for story, action and complexity.

If successful, you will return the enchanted staff of Gnilda to Llylgamyn and become the Knight of Diamonds, but formidable adversaries block you at every turn. To begin your quest, simply place yourself under the spell of Wizardry®.



ALL SOFTWARE AVAILABLE FOR THE APPLE AND IBM PC AT YOUR FAVORITE RETAILER

SOFTWARE THAT COMPLIMENTS YOUR INTELLIGENCE



6 MAIN STREET OGDENSBURG, N.Y. 13669 (315) 393-6633

### Hints 'n' Techniques

## **Undeleter**

#### by Malcolm S. Cox

he purpose of Undeleter is to do just as it sounds—undelete files. It works on Apple II (with 48K) 16-sector DOS files.

But what sorcery can this be, you may ask? How can something that is lost and gone forever be brought back to life? The answer is that when DOS deletes a program or file on disk, it never really deletes anything at all. DOS merely modifies the entry in the disk directory to signify that its associated disk space is available territory and can be overwritten during the

"How can something that is lost and gone forever be brought back to life?"

next file or program save.

More often than not, if you accidentally delete a file, you realize the mistake fairly promptly, making Undeleter's chances of saving the day quite good. If, however, you have already saved another file or two, the

REM LOAD DIRECTORY BUFFER

chances of a reprieve are pretty slim.

The task at hand is quite simple. You must locate the directory on disk, find the entry you are interested in, then change a couple of bytes back to their former state so that DOS regards the file as an intact or undeleted file.

The DOS READ, WRITE, TRACK, and SECTOR (RWTS) subroutine is very powerful and so thoroughly documented in the *Apple DOS Manual* (pages 94–98 and 124–127) that it is very easy to do all sorts of interesting things with it, even from Basic.

I chose to write Undeleter in Basic instead of assembler because a Basic program is much easier for me to write and debug than an assembly language program. Also, seldom is blinding speed an overriding consideration, so Undeleter's speed is totally adequate for its function.

Undeleter is heavily remarked so you can follow the thread of the logic without difficulty.

- Lines 120–130 set up a subroutine so that the X and Y registers are scrubbed and tidy enough to call on the DOS READ, WRITE, TRACK, AND SECTOR subroutine (RWTS).
- Lines 170–260 POKE around to set up the DEVICE CHARACTERISTICS TABLE (DCT).

Program listing. Undeleter.

360

```
REM UNDELETER
       HOME: VTAB 3: HTAB 5: PRINT
"APPLE DOS 3.3 UNDELETER - 4
8K": POKE 34,5: VTAB 6
FOR I = 768 TO 776: READ A: POKE
        I, A: NEXT : REM MAKE RWTS DR
        IVER
       DATA 169,183,160,232,32,217,
        3,96,00
150
       REM SET UP I/O CNTROL BLOCK
160
       POKE 47080,1: REM MUST BÉ 1
POKE 47081,96: REM SLOT#*16
180
       POKE 47082,1: REM DRIVE #1
POKE 47083,254: REM VOL NO
POKE 47086,251: REM DCT LO
200
220 POKE 47087,183: REM DCT HI
230 ADDRESS = 38400: REM BUFFER A
       DDRESS
       POKE 47088,00: REM INSERT LO
         BYTE OF BUFFER ADDRESS INTO
       POKE 47089,150: REM INSERT H
I BYTE OF BUFFER ADDRESS INT
250
       OIOB
       POKE 47092.1: REM READ MODE
260
280
       REM EXAMINE VTOC
       POKE 47084,17: REM TRACK NUM
BER OF VTOC
300
       POKE 47085,0: REM SECTOR NUM
BER OF VTOC
             768: REM LOAD VTOC INTO
         BUFFER
330 DTRACK = PEEK (ADDRESS + 1):
REM DIRECTORY TRACK IS 2ND
BYTE OF VTOC
340 DSECTR = PEEK (ADDRESS + 2):
        REM DIRECTORY SECTOR IS 3RD
         BYTE OF VIOC
```

REM \*\*\*\*\*\*\*\*\*\*\*\*\*\*

350

```
380
      NUMBER OF DIRECTORY
POKE 47085, DSECTR: REM SECTO
390
      R NUMBER OF DIRECTORY
CALL 768: REM GO LOAD UP BUF
400
410
      REM ****************
      REM DETERMINE NEXT TRACK AND
       SECTOR
      REM ****************
430
       *****
                PEEK (ADDRESS + 1):
FOR ENTRY = 0 TO 6
500 OFFSET = ENTRY * 35 + 11
510 TYPE = PEEK (ADDRESS + OFFSE
        + 2)
520 CLASS$ = " INTACT ": IF PEEK
(ADDRESS + OFFSET) = 255 THEN
CLASS$ = "DELETED "
530 NAME$ = ""
540
     FOR A = ADDRESS + OFFSET + 3
TO ADDRESS + OFFSET + 31

550 NAME$ = NAME$ + CHR$ ( PEEK
(A)): NEXT
560 FTRACK = PEEK (A): REM IF DE
LETED, FILE TRACK IS LAST CH
AR OF FILE NAME

570 LOCKED$ = " ": IF TYPE > 127 THEN
LOCKED$ = "*":TYPE = TYPE -
     IF TYPE = 0 THEN TYPE$ = "T"
```

Listing continued.

Address correspondence to Malcolm S. Cox, 787 Gantry Way, Mountain View, CA 94040.

### Cider Vinegar

#### Bent on Business, May

There is an error in my "Bent on Business" column entitled "Ah, Payday!" in the May issue of *inCider*. I transposed the row and column designations for the example array labeled Figure 3. In a double-dimension array, correct array notation has the subscript for the row first, followed by the subscript for the column. The example used, QT(3,4), specifies row 3, column 4, not column 3, row 4 as I indicated. A special note of thanks to Mrs. M. Kratky, a teacher from Hickory Hills, IL, who found my mistake.

Greg Glau PO Box 1627 Prescott, AZ 86302

#### Applesoft Adviser, May

There is a mistake in Listing 4 on page 36 of "The Applesoft Adviser" column in *inCider*'s May issue. In line 260 FNND should read FIND. Thus, the line will read:

260 Y = YR:M = F:ND = FIND(Z)

Without this correction the program yields a syntax error.

—the editors

#### Con Job, April

I enjoyed "Con Job" by Paul Raymer, but I think I've found a slight problem in the Sector Count program. The problem is that it does not correctly reveal the sectors used or the sectors still free. Since there are 560 sectors on a 3.3 disk with standard DOS, and DOS and the directory use 64 sectors, there are 496 sectors left for the user, as explained on page 135 of the DOS Manual. The program can be corrected by inserting GT = GT + 64 as line 255, and then changing 493 to 560 in line 260. The GT = GT + 64 adds on the 64 sectors already taken and the other change makes the sectors free correct.

> Sandy Smith Clearwater, FL via Paul Raymer 3464 Townhouse Drive Las Vegas, NV 89121

#### Listing continued.

```
IF TYPE = 1 THEN TYPE$ = "I"
       IF TYPE = 2 THEN TYPE$ =
600
        IF TYPE = 4 THEN TYPE$ =
610
620
       IF TYPE = 8 THEN TYPE$ = "S"
       IF TYPE = 16 THEN TYPE$ = "R
630
640 SIZE =
                 PEEK (ADDRESS + OFFSE
           + 33): IF SIZE = 0 THEN GOTO
        850
650 SIZE$ =
660
       IF SIZE < 10 THEN SIZE$ = "0" + SIZE$
       IF SIZE < 100 THEN SIZE$ = "
       O" + SIZE$

IF SIZE > 99 THEN SIZE$ = STR$
        (SIZE)
       IF CLASS$ = "DELETED " THEN
         INVERSE
       PRINT LOCKEDS; TYPES; " "SIZES
       PRINT LOLEDS; TYPES; ""SIZES;" "SIZES; "NORMAL IF CLASSS; NORMAL IF CLASSS = " INTACT " THEN GOTO 830
PRINT "UNDELETE THIS ENTRY ?
";: FLASH : PRINT " Y";: NORMAL
710
730 PRINT "ES OR ";: FLASH : PRINT "N";: NORMAL : PRINT "O";
740 HTAB 31: GET Q$: HTAB 1: CALL (64578): REM CLEAR LAST LINE
        IF Q$ < > "Y" THEN GOTO 82
       POKE ADDRESS + OFFSET, FTRACK
760
       : REM RESET FILETRACK
POKE A,160: REM RESET LAST C
770
        HAR OF DIRECTORY NAME
       POKE 47092,2: REM SET IOB TO
780
         WRITE MODE
       WKITE MUDE
CALL 768: REM REWRITE BUFFER
BACK TO DISC
POKE 47092,1: REM RESET IOB
ACK TO READ MODE
GOTO SCA
790
800
810
        GDTD 500
        IF Q$ <
                    > "N" THEN GOTO 72
       NEXT ENTRY
       GOTO 380
POKE 34,0: END
```

- Lines 270–340 create a VOLUME TABLE OF CONTENTS akin to the card catalog in a library to help in locating files
- Lines 350–400 are meaty stuff; once you have set up, they make an easy task of moving a sector into RAM.
- Lines 410–450 enable you to find out where the next sector of interest is.
- Lines 460–700 build a catalog look-alike. All this is fully described in the *Apple DOS Manual*, pages 127–133. However, the secret is in line 560; DOS takes the track number of the deleted files' track and sector list and hides it as the last character of the directory name. To cover up the theft, the number 255 is left in its place.
- Lines 710-850 do the actual undeleting.

I and numerous relatives and friends have been using Undeleter for over a year now and it has prevented at least 14 nervous breakdowns to my knowledge. I hope it will prevent one for you!

## The 80-Column List

#### by Mark J. Yannone

If you are unfamiliar or only somewhat familiar with the command POKE 33,33, then you may be in for a treat.

According to Apple's Basic Programming Reference Manual, POKE 33,W sets the width of the monitor display to the width W, in the range of 1 to 40, inclusive. So, everything that is printed on the screen appears in a window W characters wide. The advantage of this is that it creates a faster-scrolling, split screen effect: part of the display remains undisturbed as the data in the new

window changes.

Another useful characteristic of this command appears in editing program lines. This is commonly used before listing a program or part of a program in order to eliminate all unnecessary spaces in mulitple-line program statements. Then, when using the → to copy, you'll no longer need to employ the free-cursor moves to skip over the troublesome spaces that

Address correspondence to Mark J. Yannone, 2202 N. Laurel Ave., Phoenix, AZ 85007.



9 Spinning Wheel Rd. Monroe, CT 06468

29.95

39.95

79.95

39.95

39.95

69.95

29.95

34.95

39.95

59.95

59.95

39.95

29.95

34.95

39.95

39.95

44.95

34.95

29.95

34.95

29.95

34.95

29.95

39.95

20.50

28.00

54.95

27.50

27.50

52.00

20.50

24.00

27.50

41.25

41.25

27.50

20.50

24.00

27.50

24.00

30.95

24.00

20.50

24.00

20.50

24.00

20.50

27.50

Speed Reading Decimals—Eduware Fractions—Eduware

E-Z Learner
Counting Bee
Know Your Apple
Momptown Hotel
Momptown Parade

Perception The Linguist

Magic Spell

**UP TO** 50% DISCOUNT

Apple — Atari — IBM

**BUSINESS GAMES** Program List Price Our Price Program List Price Our Price 159.00 **DB** Master 229.00 Starcross 39.95 27.45 DB Master Utility Pak 1 99.00 68.00 Mask of the Sun 39.95 29.95 DB Master Utility Pak 2 68.00 39.95 27.45 99.00 Blade of Blackpool 700.00 460.00 D Base II Tubeway 34.95 24.00 PFS: Report 125.00 78.00 39.95 27.45 Aztec PFS: Graph 90.00 22.65 125.00 The Prisoner II 32.95 Visitrend / Visiplot 300.00 224.00 27.45 Pinball Construction Set 39.95 Visicalc 3.3 250.00 184.00 34.95 24.00 Chop Lifter The General Manager II 229.95 174.00 The Arcade Machine 54.95 42.00 Magic Window II 149.95 105.00 29.95 20.55 Castle Wolfenstein 24.00 Versaform 389.00 268.00 Cannonball Blitz 34.95 Screenwriter II 129.95 93.50 24.00 Swashbuckler 34.95 34.95 24.00 Word Handler 199.00 137.50 Serpentine Super Text 40/80 175.00 129.00 Night Mission Pinball 29.95 23.20 Wordstar 495.00 335.00 39.95 27.45 Zork I, II, or III Mailmerge 250.00 172.50 Flight Simulator 33.50 27.20 The Dictionary 99.95 71.95 Wizard and the Princess 32.95 22.65 Supercalc (Req. Softcard) 295.00 203.50 49.95 34.25 Deadline Letter Perfect 149.95 107.95 99.95 65.00 Time Zone Sensible Speller 125.00 82.00 26.20 34.95 Sherwood Forest 1st Class Mail 60.00 49.95 36.20 74.95 Wizardry Real Estate Analyzer II 195.00 134.50 Knight of Diamonds 34.95 25.30 Pie Writer 149.95 105.00 34.95 24.00 Frogger 250.00 Spell Star 172.50 34.95 25.30 Sargon II Magic Mailer 20.55 99.95 50.00 29.95 Cross Fire Pascal Programmer 150.00 115.00 David's Midnight Magic 34.95 24.00 Data Fax 199.00 139.00 Galactic Adventures 59.95 41.25 31.00 Miner 2049er 39.95 **EDUCATIONAL HARDWARE** Bomb Alley 59.95 41.00 Program **Printers** Price Lunar Leepers 29.95 20.50 In Search of the Most Okidata Night Flight 29.95 20.50 Microline 82A FT 439 Critical Mass 39.95 27.50

Amazing Thing Hey Diddle Diddle 27.45 20.50 Hey Diddle Diddle Faecmaker Snooper Troops 1 or 2 Story Machine Kindercomp Delta Drawing Rhymes and Riddles Sticky Bear Numbers Sticky Bear ABC Sticky Bear Bop Old Ironsides Bopcky's Boots Microline 83A FT 23 00 Microline 93 880 20.75 NFC. 8023A w/Graph. Par. 485 20.75 Smith Corona TP-1 629 Epson 29.95 550 FX 80 ProWriter 29.95 37.43 8510AP Parallel Rocky's Boots Gertrude's Puzzles Gertrude's Secrets 415 33.50 33.50 1510 Parallel 675 Monitors Our Bumble Plot Bumble Games 29.95 29.95 Amdek Color I 339 Juggle's Rainbow Compu-Read 22 50 725 Amdek Color II Amdek Color III 435 Compu-Math Spelling Bee w/Primer Algebra 1 2 3 or 4 SAT Wd. Attack Skills PSAT Wd. Att'k Skills 27.50 27.50 Amdek RGB Interface Amdek 300G Hi-Res G 149 34.00 Sanyo 9" Bl. & Wh. Sanyo 9" Green 149 155 Whole Brain Spelling The New Step by Step Speed Read Plus 24 00 Sanyo 12" Green 210 Sanyo 13" Color L/R 41.25

NEC 12" Color USI 12" Amber USI 12" Green

Disk Drives

Micro SCI A2

Micro SCI A2 w/contr

Rana Elite 1 (add on)

Rana Elite 1 w/contr

325

169

149

Our

Price

299

400

51.45 34.00

34.00

28.95

24 00

29.95

SPECIAL DISCOUNTS	
Nibbles Away II	54.95
Replay II	130.00
Wildcard	110.00
PFS: File	82.50
Franklin Computer	Call
Apple IIe Computer	Call
HOBBY	

пивы		
Program	List	Our Price
Dos Boss The Graphics Magician The Complete Graphics Sys. Special Effects Utility City Lisa 2.5 Lisa Educational System Apple Mechanic TASC Compiler Alpha Plot Bug Byter Zoom Graphix Bag of Tricks Merlin Assembler Merlin Combo Pack Hi-Res Secrets Back It Up II Plus	24.00 59.95 69.95 39.95 29.50 175.00 39.50 47.50 39.95 64.95 119.95 124.95 59.95	16.50 44.95 52.45 29.95 20.25 54.95 82.45 20.25 126.95 27.25 40.00 29.95 29.95 47.00 80.45 82.50
HOME		
Program	List	Our Price
Home Accountant ASC II Express: Data Capture 4.0 Typing Tutor II Transend I SAT English I	74.95 129.95 65.00 24.95 89.00 30.00	48.00 85.00 44.65 18.00 67.50 21.65
Master Type	39.95	27.45

ΛC	CE	.66	nΒ	IES
AL	UE	.00	Un	IES

ACE

Visiterm

Facemaker

28 95

78.25

25.30

39.95

100.00

34.95

ACCESSORIES	
Item	Our Price
System Saver	74.00
Hayes Micromodem II	265.00
Hayes Micromodem II	
w/terminal program	295.00
The Joyport	53.55
TG Paddles	28.55
TG Joysticks	39.95
TG Select-A-Port	42.85
Microsoft Softcard	238.95
Videx Vidioterm Card	248.00
The Grappler	130.00
Microsoft RAM Card	75.00
Kraft Joystick	48.50
Videx Enhancer II	121.00
Mockingboard	Call
Corvus Hard Disks	Call
S.A.M. Automatic Mouth	85.95
Saturn 128K RAM	375.00
MEDIA	Our Price
Elephant 51/4 SSSD/10	22.00
Verbatim 51/4 SSSD/10	30.00



**U-Boat Command** 

The Dark Crystal

The Serpent's Star

Odesta Chess 7.0

Caverns of Freitag

The Vein Game

Germany 1985

Rendezvous 1.1

Microscopic Journey

Solitaire & Cribbage

Beneath Apple Manor Spec. Ed.

Missing Ring

Wavy Navy

Wiz Plus

Microbe

Spectre

Go

Police Artist

Jawbreaker II

The Desecration

Wizardry III

Ultima II

7axxon

Millionaire

Foreign Orders: Canada-\$5.00, Europe-\$15.00, APO-\$5.00, P.O.-\$5.00, Alaska-\$5.00. For fast delivery send certified check, cashiers check or money order. We also accept C.O.D's, Mastercard and Visa. (Include card # and expiration date.) Conn. residents add 7.5% sales tax. Include \$2.50 for shipping. We ship same day for most orders. Prices subject to change without notice. School purchase orders accepted.

**ORDERS ONLY TOLL FREE - 7 DAYS/WK** 

Maxell 51/4 SSDD/10

For Inquiries and Connecticut Orders Call (203) 268-4596

If something you would like is not listed, just call. If we don't have it, we can get it.

30.00

appear at the beginning and end of each row of print. A common com-

mand sequence in the immediate mode would be:

HOME (to avoid confusion, this is important) POKE 33,33 (sets the optimum window width for editing) LIST

(edit your program)
LIST (to check your editing)
POVE 22 40 (returns the powered 40 check)

POKE 33,40 (returns the normal 40-characterwide window)

But there is yet another hidden reward for using this command. A POKE 33,W with W in the range of 1 to 33, inclusive, comes in very handy when you want a hard copy listing of your program. Normally, a printout of a listed program squeezes the statements into very hard to read 30-character lines that leave most of the page blank. Not only does this make a long program twice as long (or longer) and twice as hard (or harder) to read and follow, but it wastes a lot of paper.

In order to use the full 80-column width of your printer and paper, merely issue a POKE 33,33 command before listing. (For an additional 25 percent reduction in length and paper usage, change the printer line spacing from the normal six lines per inch to eight lines per inch.)

This simple command performs these functions in either immediate or deferred execution mode. ■

Listing 2. Printing using POKE 33,33.

## **Move and Restore**

by Dave Schroeder

ove and Restore is a dualpackage relocatable machinelanguage program. It consists of a high-res graphics mover (\$300-34E) and a data pointer restorer (\$34F-368).

#### **High-Res Graphics Mover**

Occasionally you want to display a color picture on some portion of the

graphics screen and then put text around it. Normally for very small shapes a shape table will do just fine—except it is tedious to put together. You could also create the picture on the graphics tablet, BSAVE it, and then BLOAD it. This takes up a lot of space on the disk and is choppy when displayed.

To overcome this, I wrote a short program (see Listing 1) that will transfer a section of a graphics screen from one place to another. Thus, using the mover I can put several pictures on one graphics page, load it into memory at some other location, pull the pictures off when I need them and put them on the display screen like a photo in a scrap book. This sounds hopelessly complicated,

Address correspondence to David Schroeder, 224 Clark St., Brockport, NY 14420.

Location Function \$19(25) X-coordinate of where to put it 1A(26)Y-coordinate of where to put it \$1B(27) X-coordinate of where it is from \$1D(29) Y-coordinate of where it is from Number of bytes across (7 columns per byte) \$1E(30) \$1F(31) Number of rows down \$E6(230) High byte of display page (\$20 or \$40) \$FB(251) High byte of where table is loaded

Table 1. List of locations and functions.

& Gives an error no place to go.
& 1000 Restores to line 1000.
& N Restores to line number in N.
& I% + 1 Restores to value of function.
& "HI" Errors because of no line number.

Table 2. Ways to reset the data pointer.

#### -Hints 'n' Techniques-

but it works well and can be very handy.

Let's step through the program:

1. BLOAD a picture into HGR2. (To do this just type BLOAD YOUR PIC-

TURE, A\$4000.)
2. Type TEXT:HGR.

3. Then type CALL-151 (the Apple

should have the machine language \* showing).

4. Then type the following: \*19:00 00 64 00 64 05 14

\*FB:40

\*300G

\*control-C and return (to get back to Basic).

Listing 1. Move and Restore, a dual machine-language utility.

```
SOURCE FILE: MOVE AND RESTORE
                   1 ;
0000:
                       MOVE AND RESTORE ARE BOTH
0000:
                   2
                     ;
0000:
                       WRITTEN BY
                     ;
0000:
                   4
                     ;
                   5
0000:
                     ;
0000:
                   6
                             DAVID J. SCHROEDER
                     ÷
                             224 CLARK STREET
0000:
                   7
                     ;
                   8
                             BROCKPORT, NY 14420
0000:
                     ÷
                             716-637-4838
                   9
0000:
                     ;
0000:
                  10
                  11 ;
0000:
0000:
                  12
                       MOVER WILL MOVE A BLOCK OF
                     :
                       HIRES GRAPGHICS TO AND FROM
0000:
                  13
                     ;
0000:
                  14
                       ANY WHERE.
                     ;
0000:
                  15
---- NEXT OBJECT FILE NAME IS MOVE AND RESTORE. OBJO
                              ORG
                                    $300
0300:
                  16
                  17 HPOSN
                                    $F411
F411:
                              EQU
0300:A6 19
                  18 START
                              LDX
                                    $19
0302:A0 00
                  19
                              LDY
                                    #$00
0304:A5 1A
                  20
                              IDA
                                    $1A
0306:20 11 F4
                  21
                              JSR
                                    HPOSN
0309:18
                  22
                              CLC
                                    $E5
030A: A5 E5
                  23
                              LDA
030C:65 26
                  24
                              ADC
                                    $26
                  25
030E:90 02
                              BCC
                                    STORE
0310:E6 27
                              INC
                                    $27
                  26
0312:85
        26
                  27 STORE
                              STA
                                    $26
0314:A5 26
                  28
                              LDA
                                    $26
0316:85 F9
                  29
                              STA
                                    $F9
0318:A5 27
                  30
                              LDA
                                    $27
031A:85 FA
                  31
                              STA
                                    $FA
                              LDX
                                    $1 R
031C:A6 1B
                  32
031E:A0 00
                  33
                              LDY
                                    #$00
0320:A5 E6
                  34
                              LDA
                                    $F6
0322:48
                  35
                              PHA
                                    SFR
0323:A5 FB
                  36
                              LDA
0325:85 E6
                  37
                              STA
                                    $E6
0327:A5 1D
                  38
                              LDA
                                    $1D
0329:20 11 F4
                  79
                              JSR
                                    HPOSN
                  40
                              CLC
0320:18
032D:A5 E5
                  41
                              LDA
                                    $E5
                  42
                              ADC
                                    $26
032F:65 26
0331:90 02
                  43
                              BCC
                                    STORE 1
0333:E6 27
                              INC
                                    $27
                  44
0335:85 26
                  45 STORE1
                              STA
                                    $26
0337:68
                  46
                              PLA
0338:85 E6
                  47
                              STA
                                    $E6
                              LDY
033A:A4 1E
                  48
                                    $1E
                  49 LOOP
033C:B1 26
                              LDA
                                    ($26), Y
```

## PASSWORD APPLE DOS!

With PASSWORD +2.3 You can add mainframe protection to your Apple's Disk Language. Restrict Unauthorized Access to the disk. Booted or Not! Ideal for Business, Education, or any multi-user system.

• Uses No Ram memory

• Any Password 1 - 8 characters long.

• Transfer files from non-protected disks.

. Copy programs yield unusable copies.

All file types A,I,B,T.

Functions identical to DOS after Password is supplied.

Introductory Price ... \$39.95
48K Apple li+, one Drive, and DOS 3.3 required.
To Order the PASSWORD+ 2.3
Send \$39.95 plus \$1.00 postage
in check or money order to:

## MICRO-SECURITY SYSTEMS

P.O. Box 457 Blairsville, Pa. 15717

Money Orders Shipped Same Day Phone ... 412-459-7671

We also carry two great new games from Educational Software ... ESCAPE and TRACK-8.Call or Write for more information.

Circle 60 on Reader Service card.

## Sw

### SOUTHWIND COMPUTER SALES

R.D.2, Box 242A, Dundee, N.Y. 14837 EIGHTY COLUMNS PLUS WORD PROCESSING

NOW, you can upgrade your APPLE II to 80 columns and word processing in one easy package! This package consists of a Videx 80-column card with inverse and softswitch. PLUS your choice of either Kensington's Format-II enhanced version or Muse Super-Text 40/80 professional word processor for only \$360.00!

A SAVINGS of up to 20%!

SEND TO:

SOUTHWIND COMPUTER SALES RD2, Box 242A, Dundee, NY 14837 Ship To:

Address .....

Name .....

Listing continued.

City ...... St ...... Zip .......

Videx 80 Column Card Kensington Format-II Muse Super Text 40/80 (Check one)

( ) ( ) \$360,00

Shipping & Handling \$ 5.00

Total \$365.00

Quantities Limited
WATCH FOR OUR FUTURE SALES!

NY residents add appropriate sales tax. Apple II is a trademark of Apple Computer Inc.

Listing continued.					
033E:91	F9	50	STA	(\$F9),Y	
0340:88		51	DEY		
0341:10	F9	52	BPL	LOOP	
03 <b>4</b> 3:C6	1F	53	DEC	\$1F	
0345:D0	01	54	BNE	MORE	
0347:60		55	RTS		
03 <b>48:</b> E6	1A	56 MORE	INC	\$1A	
034A:E6	1 D	57	INC	\$1D	
034C:18		58	CLC		
03 <b>4D:9</b> 0	B1	59	BCC	START	
034F:		60 ;			
034F:		61 ; HERE	BEGIN	S THE & RESTORE	
034F:		62 ; FUNCT	TION.	IT ALLOWS YOU	
034F:		63 ; TO RE	ESTORE	TO A DATA LINE	
034F:		64 ; IN AN	N APPL	ESOFT PROGRAM.	
034F:		<b>65</b> ;			
034F:20	67 DD	66	JSR	\$DD67	
0352:20	<b>5</b> 2 E7	67	JSR	\$E752	
0355:20	95 D9	68	JSR	\$D995	
0358:20	1A D6	69	JSR	\$D61A	
035B: A5	9B	70	LDA	\$9B	
03 <b>5D:85</b>	7D	71	STA	\$7D	
035F:A5	9C	72	LDA	\$9C	
0361:85	7E	73	STA	\$7E	
0363:06	7D	74	DEC	\$7D	
03 <b>65:</b> C9	FF	75	CMP	#\$FF	
0367:D0	02	76	BNE	EXIT	
0369:06	7E	77	DEC	\$7E	
036B: 60		78 EXIT	RTS		
*** SUC	CESSFUL	ASSEMBLY: N	NO ERR	ORS	

```
10 PRINT CHR$(4); "BLOAD MOVE AND RESTORE"
```

9999 END

Listing 2. Demonstration of & restore function.

This takes a chunk of the page 2 screen starting at 100,100 (35 by 20 dots) and moves it to the upper left corner of the screen (0,0). You can POKE in the needed values, and then CALL them. Table 1 shows what each location does.

The picture to be cut up should be loaded in at a starting address ending in 00, such as \$4000 (HGR2). Being off on the placement of the picture with respect to the starting point will cause a change in color every seven columns. Thus, if the color is wrong in the segment, move the starting point seven columns in either direction.

#### **Data Pointer Restorer**

The restorer, employing the & command, is a routine that covers what I consider to be a major flaw in Applesoft. Restorer functions simply as a data pointer reset to the beginning of the program. The routine is quite short and makes use of several existing routines to restore the data pointer to any line number in your program. To use it you simply set the & jump vector to the starting address of this routine. Ways to reset the data pointer are shown in Table 2.

The function restores to its line number or to the next lowest line number. All standard error trapping routines are employed. Listing 2 shows how to use the & RESTORE function.

## **Control Character Maze**

by Paul M. Danzer

have several hobbies, including an Apple II Plus which I use both under DOS 3.3 and CP/M. When I'm wearing my photography "hat" and press the shutter on my camera, I know that I may or may not get the photographic effect I want. When I turn my ham radio set on and press the microphone button, I may or may not make contact with a fellow

in England.

But, using my Apple computer is different. When I press a key today it should do the same thing it did yesterday. And it does—as long as it's in the same mode as yesterday.

The control characters needed for shifting modes are the bane of my existence. My Apple is equipped with a Microsoft Z-80 processor and Videx

Videoterm, as well as an extra 16K to bring it up to the full 64K limit. This rather common configuration provides a great deal of flexibility and capability, but also adds confusion.

Address correspondence to Paul M. Danzer, 2 Dawn Road, Norwalk, CT 06851.

<sup>20</sup> POKE 1013,79 : POKE 1014,48 : REM LOCATION \$3F5-6

<sup>30</sup> INPUT LN: RESTORE: REM SET TO THE START EACH TIME

<sup>40 &</sup>amp;LN: READ N\$

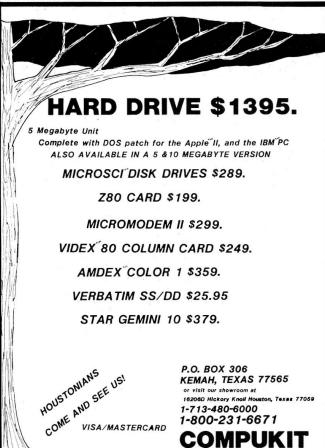
<sup>50</sup> PRINT N\$ : GOTO 30

<sup>60</sup> DATA "THIS IS LINE NUMBER 60—THE FIRST DATA LINE"

<sup>70</sup> DATA "THIS IS THE SECOND DATA LINE"

<sup>80</sup> DATA "THIS ISN'T THE BEGINNING EITHER"

<sup>1000</sup> DATA "THIS IS OUT IN THE COUNTRY"



#### **ANNOUNCING** A NEW WAY TO SAVE TIME, MONEY AND GAS

START YOUR NEXT TRIP WITH A COMPUTER LISTING SHOWING THE BEST ROUTE.



- ROADSEARCH IS A COMPUTERIZED ROAD ATLAS that helps you plan trips. You get driving routes, mileage, travel times, fuel usage and more. ROADSEARCH contains a database of 406 cities/road junctions and 69,000 road miles. A powerful program computes the shortest route between cities in the USA and Canada. Other programs let you develop routes which may be longer, but more suitable to your needs.
- AIR TRAVELERS a unique subroutine computes flying time between cities.
- EASY TO USE. Back-up copies are allowed. Requires an Apple II plus with DOS 3.3. ROADSEARCH also carries a 15 DAY MONEYBACK GUARANTEE.
- STOP USING THE "OLD FASHIONED" METHOD of tracing routes on a map. It is tedious, time consuming, and inaccurate. Use your computer to plan your next route. The printed output is an excellent companion on any trip

Order ROADSEARCH from your dealer or directly from Columbia Software. Disk plus manual is only \$34.95. Add \$1.50 for shipping and handling. MD residents add 5% state tax.

MAIL COUPON OR CALL TODAY --

#### **COLUMBIA SOFTWARE**

(301) 997-3100

P.O. Box 2235 T, Columbia, MD 21045

I want to use my computer to SAVE TIME, MONEY AND GAS. Please send me ROADSEARCH for \$34.95 plus \$1.50 shipping. If I am not satisfied, I may return it for a full refund.

- ) check
- ( ) Master Charge

( ) VISA

( ) send free info

Card Number

**Expiration Date** 

Name

Address

## PICK OF THE BUNCH

#### THE MARKET'S RIPE FOR THE PICKING.

Magazine dealers everywhere are discovering the buying power of over half a million Apple\* computer owners.

And the #1 Apple magazine with these affluent consumers? inCider, the hot new monthly produced by veteran publisher, Wayne Green.

inCider claims the title of "Big Apple" with a whopping 21% surge in paid circulation. And that's just over the

To make dealer profits super-sweet, we offer liberal discounts plus a full refund return policy.

For more information or to order, call our Bulk Sales Manager, toll free 1-800-343-0728; or write inCider, Attn. Ginnie Boudrieau, 80 Pine Street, Peterborough, NH

Increase your store traffic with buyers who won't leave empty-handed. Sell inCider. The pick of the bunch.

\*Apple is a trademark of Apple Computer Inc. PREMIERE ISSUE January 1983 USA \$2.95 (UKZ2 00 Applesoft Hints & Kinks Peeks & Pokes Make Music With Yr from Apple's Brass rapping Your Pascal Errors

## Control Character

Control Character	ASCII CHR \$ ( )	Apple Monitor Code	Applesoft and DOS 3.3	SSC (Serial Interface to Printer)	Printer
A	1				
В	2	Go to Language in ROM Lose Variables			
С	3	Go to Language in ROM Save Variables	Breaks Running Program Aborts Listing		
D	4	Display A, X, Y, P, S Registers	Print "Ctrl-D"; as Prefix for DOS Commands		
E	5				
F	6				
G	7	Bell 100 Hz for 1/10 Sec	Bell		
Н	8	Backspace	Null Character in Get Command, Also Backspace		Backspace
1	9			Used as Prefix to Set SSC and Printer via SSC	Tab
J	10	Line Feed			Line Feed
K	11	Acts as IN# 0 Ctrl-K Input from Keyboard			
L	12				Form Feed
М	13		Return		Carriage Return Line Feed
N	14				
0	15				
P	16	Acts as PR#1 Ctrl-P Outputs via Slot 1 to Printer			
Q	17				Left Margin Set
R	18				Tab Set
S	19	Stop Listing	Stop Listing/ Restart Listing		Right Margin Set
T	20				Tab Clear
U	21	Forward Space	Forward Space		Print 1/4
<b>v</b> .	22				Print ½
W	23				Print ¢
X	24	Delete Line Being Typed	Delete/Ignore Line Being Typed		Margin Release
Y	25	Jump to \$3F8			Automatic Underscore
Z	26				Note: CHR \$ 26-31, 94, 96, 126-128 No Response. All Others Print a Character

## Chart

Videoterm	Softcard	MBasic	Wordstar (Menus Only
Shift Key Enable (with Hardware Mod.)	Shift Key Enable (with Hardware Mod.)	Enter Edit Mode on Current Line	
	Backslash	Backslash	
	Warm Boot	Break and Return to MBasic Command Level	
	End of Line and Start New Line		
Bell	Bell	Bell	
Backspace Cursor	Backspace, Also In Edit	Backspace, Delete Last Char Typed	
	Tab in Edit	Tab (Every 8 Columns)	
Move Cursor Down	Ret/Line Feed	Line Feed	Help
Clear to End of Screen	[	<b>[</b>	Block
Clear Screen	Used in Edit, Also CR/LF		
Carriage Return, Line Feed	Carriage Return		
Select Second Character Set		Halts Output— Program Continues to Run—Restart Output with Ctrl-O	On Screen
	Printer On/Off		Print
		Resume Program Execution after Ctrl-S	Quick
	Retype Line	Retypes Current Line	
Start/Stop Scrolling	Start/Stop Scrolling	Halts Program Execution	
Forward Space	Ctrl-I via Config. #10 ID		
· · · · · · · · · · · · · · · · · · ·			
?	Delete Line Being Typed	Delete Current Line	
Cursor to 0,0	Homes Cursor	Recovery from Reset	
Major Controls See Videx Manual	Used in PIP, EDIT Also See Videx Manual		

Typically I hit a control-C when trying to return to the Basic command level, then after several tries remember that this works only under MBasic with CP/M, not for Applesoft.

In the past when I converted an old program written in Integer Basic, I used control-L to clear the 80-column screen in several places. Then when I attempted to list the program on the CRT to check my changes, the system reacted to the control-L characters and cleared the screen each time one appeared. This made it impossible to read the commands just before each listed control-L.

Chalking the effect up to the Videoterm card, I tried a sneaky end run by listing the program on my printer. The reward was a surplus of ejected blank paper, since the control-L was now interpreted as a form feed and each time (and there were over a dozen times) a control-L appeared in the listing, the printer responded accordingly.

To help keep things straight I compiled a control character chart from the five or so manuals that accompanied my Apple, and the manuals for the Microsoft Z-80 card, Videx Videoterm and my printer. In doing so I made the remarkable discovery that even the best edited manual seems to lack accuracy when it comes to the index in the back. Perhaps both the authors and editors are a little tired by then.

After considerable experimentation I was able to verify the entries in the chart. The combination of equipment shown as additions to the Apple II Plus is sold commonly as the "Microsoft Premium Pac." In my case the printer is an SCM TP-1 fed by an Apple SSC card, but the printer/printer interface control characters appear to be standard for most combinations. The only known omission from the list is a full definition of control-Z, which would require condensing several pages of the Videoterm handbook into the small space allocated in the chart.

I hope this list is as helpful to you as it has been to me, and we can all save a little frustration. ■

## ///'s Company

by Bill O'Brien

## Of Types and Varieties

ast month I discussed an Apple IIII printer device driver, the notorious .PRINTER driver supplied by Apple to power the Qume printer. Among other things, I described how to enter the System Configuration Program and modify it to meet specific needs.

The .PRÎNTER driver uses hardware handshaking. Usually, if your printer has some sort of a buffer or holding area, when it is almost full one of the signals sent to the Apple along the RS-232 lines drops to what the Apple recognizes as zero. (These signals are, more often than not, monitored on pins 20 and 4.) When this drop occurs the III stops sending data until the line goes high again.

There are, however, other kinds of printers out there in the world and other ways in which they work. Take the NEC 7715, or the Diablo 630 for instance. When the buffer in them is almost full, pin 19 goes low. In interfacing one of these printers, it would certainly help to move the signal from that pin over to pins 20

and 4 on the Apple. But there are ways to start and stop the flow of data by having the printer send the III a signal saying, "Slow down there Apple. I've got to digest this first before I'll be ready for any more."

This type of printer uses a signaling protocol (a set way of doing things) called either ETX/ACK or XON/XOFF between the printer and the computer. This protocol establishes agreement over when and when not to send data.

Generally speaking, under the ETX/ACK protocol the sending device puts out data in blocks, with the size of the block just big enough to almost fill the buffer of the receiving device. At the end of the block of data an ETX signal is sent. The printer, or other receiving device, sends back an ACK when the buffer is sufficiently empty to take the next block.

XON/XOFF, on the other hand, lets the sending device stream data out continuously. When the buffer of the receiving device is nearly full, it sends an XOFF character and the transmitter stops. When the buffer empties to a prespecified level, the receiver sends an XON character and the transmitter starts up again.

Unfortunately, the device type for our .PRINTER driver is CHAR, WRITE. It does *not* read from the device that's connected to it; and if it doesn't listen to the printer, it will never hear the desperate cry to, "STOP!"

To get around this, without having to shuffle wiring, we need a way to both send and receive data. For this purpose the wizards at Apple have provided the .RS232 driver. It is a bidirectional driver that uses the RS-232C signal levels, meaning the voltage on any of the lines can vary between a low of -12 volts to a high of +12 volts. The RS-232C is a specification, not a piece of equipment.

Take a look at Table 1. Except for the name, it looks almost the same as the listing for our poor, underprivileged Qume driver. However, there is an obvious difference. Under the heading Device Type we see CHAR, READ, WRITE!

I'll be tied! This driver can hear as well as talk! But in order to do that, and other wonderful things, it must be a longer program and therefore take up more space in SOS.DRIVER and the III's memory than .PRINT-ER does. Keep that in mind.

I'm going to presume that you remember how to edit a driver routine through the System Configuration Program (SCP). Let's go down to Configuration Block Data and edit it.

Device Name Device Type Device Subtype	\$04 \$01	.PRINTER Char,Read,Write (range: 00FF)
		, , , ,
Device Subtype	\$01	/ 00 EE
	YV.	(range: 00FF)
Priver Status		ACTIVE
Comment		
Configuration in Block Data		
lot Number		n/a
nit Number	\$00	
fanufacturer ID	\$0001	Apple
lock Count		n/a
Version ID	1.10	
1	onfiguration in Block Data ot Number nit Number (anufacturer ID lock Count ersion ID	onfiguration in Block Data ot Number nit Number \$00 (anufacturer ID \$0001 lock Count

Table 1. SCP editing choices for .PRINTER driver.

Address correspondence to Bill O'Brien at WABASA Consulting & Management, 111 Brook St., Scarsdale, NY 10583.

Paramete	er Description	Value	
0	Baud Rate	03 04 06 07 08 09 0A 0C OE	110 134.5 300 600 1200 1800 2400 4800 9600
1	Word length	22 26 2A 2E 00 42 46 4A 4E	7 bits, odd parity 7 bits, even parity 7 bits, mark parity 7 bits, space parity 8 bits, no parity 6 bits, odd parity 6 bits, even parity 6 bits, mark parity 6 bits, space parity
2	Waiting time	xx	Number of character times after a carriage return
3	Waiting time	XX	Number of character times after a linefeed
4	Waiting time	XX	Number of character times after a form feed
5	Protocol	00 40	XON/OFF ENQ(ETX)/ACK
6	Char. value	13 05 03	XOFF ENQ ETX
7	Char. value	11 06	XON ACK
8	Max. buffer	XX	Size of receiving buffer
9	Min. buffer	XX	Size to resume receiving
10	Block size	XX	With ETX(ENQ)/ACK, the length of the transmitted block
11	Mode	80 00	Hardware handshake Software protocol

Table 2. Description of possible device configuration block values.

	0	1	2	3	4	5	6	7	8	9	A	В	C	D	$\mathbf{E}$	F
Ox -	08	22	00	00	00	00	13	11	DF	84	50	00				

Figure. Device configuration block data for .PRINTER.

Looking at the Figure, we find 12 information "bins" to be filled. Table 2 will give you an idea of what the possible values are. (Remember, they're all in hexadecimal notation.) The first five should be familiar from the Qume driver. The rest are indicators for the type of protocol we'll need and the data related to making it work correctly. Since I've previously discussed the reasons behind the values for the first five bins, I'll only mention the remaining seven here.

used. With a 00 there, the III will assume we've got hardware handshaking and not worry about anything else. 80 tells the III we're using XON/ XOFF, while 40 is the flag for ETX/ACK (or a variant known as ENO/ACK).

Byte 06 holds the character we'll use as either XOFF, ETX or ENQ. It can be either 13. 03, or 05, respectively.

Byte 07 holds 11 for XON and 06 for ACK. (The character is the same for either the ENO or ETX protocol.)

Byte 08 sets the maximum buffer Byte 05 specifies the protocol to be level when using XON/XOFF. This ap-



(Free Chart With Purchase

FREE! For beginners AND pros! An exclusive collection of useful Apple info and programming hints printed on one big poster— A unique reference and valuable Apple teaching tool that you won't want to be without!

Fast Louie offers this attractive poster FREE to software purchasers. If it's for the Apple, there's an excellent chance that FAST LOUIE has it! Here are just a few examples from our giant Discount Software Warehouse.

1	(WRITE for FREE complete	Catalog.)
	■ New!	Louie (Retail)
1	☐ ALPHA PLOT	33.50 (39.95)
	☐ APPLE MECHANIC	25.00 (29.95)
1	☐ ARCADE MACHINE	. <b>50.95</b> (59.95)
1	☐ BAG OF TRICKS	33.50 (39.50)
	☐ BAG OF TRICKS	33.50 (39.95)
	☐ CHOPLIFTER	. <b>29.95</b> (34.95)
	■ DOUBLE-TAKE	29.95 (34.95)
	■ FLEX TEXT	25.00 (29.95)
	■ FLEX TEXT	28.50 (33.50)
1	□ FROGGER	. <b>29.95</b> (34.95)
	□ G.P.L.E	. <b>55.00</b> (65.00)
	☐ GRAPHICS MAGICIAN	. <b>50.95</b> (59.95)
	☐ HOME ACCOUNTANT	63.50 (74.95)
	□ JOYSTICK (T.G.)	. 50.95 (59.95)
	□ KNOW-YOUR-APPLE	. <b>29.95</b> (34.95)
	☐ MASTER TYPE	33.50 (39.95)
	■ MINER 2049er	33.50 (39.95)
	☐ MONEY-DECISN. 1-or-2	165.00(199.00)
	■ PINBALL CONST. SET	. 33.50 (39.95)
1	■ PRONTO-DOS  □ SPECIAL EFFECTS	. 25.00 (29.95)
	☐ SPECIAL EFFECTS	. 33.50 (39.95)
	☐ TIP DISK#1	
	■ TYPEFACES	17.50 (20.00)
	☐ UTILITY CITY	24.50 (29.95)
	□ WABASH DISKS (10)	25.00 (29.95)
	□ ZOOM GRAFIX	33.50 (39.95)
	Fast Louie tops the discount con	npetition with
	IMMEDIATE SHIPPING plus Big our brand new APPLE TIP CHA	PT Phone us
	now, TOLL FREE, with your Vi	sa or Master-
	card nos., OR mail U.S.check or	money order.

SPECIAL DISCOUNTS!
Order any three items from Fast Louie
and DEDUCT 15% from ANY 4th-ITEM. FREE SHIPPING on orders over \$85.00

Card-Purchases and Personal Checks CLEARED SAME-DAY for IMMEDIATE PROCESSING of your Software Orders!

(School P.O.'s Processed Immediately Tool)







Phone TOLL FREE 1-800-428-7825 ext.99

(California: 1-800-428-7824 ext.99)

Or mail U.S.Check or Money Order to

### DISCOUNT APPLE SOFTWARE Post Office Box 1495

Auburn, California 95603 Orders under 85.00 must add 2.50 shipping. California add 6% / Foreign 4.50 / COD 3.00 Notes

	rinter	Diagra	4111	140	ies
	ANADEX DP-9500 ANADEX DP-9501	5 5			ud, stop bits, etc ud, stop bits, etc
	ANDERSON JACOBSON 832	Α			
	ANDERSON JACOBSON 833	Α			
	ANDERSON JACOBSON 841	A	]	Install jumper at	location F
	AXIOM EX-801	8			
	AXIOM EX-820	8			
	CENTRONICS 737	3			
	COMPRINT 912	8	(	Check printer op	tion jumpers
	DIABLO 630	3		oneen printer op	uon jumpero
	EPSON MX-70	2	,	Use at 9600 baud	Г
	EPSON MX-80	2		Use at 9600 baud	
	HEATHKIT H-14	1		osc at occo bado	
	IDS 125	7			
	IDS 125 IDS 225	7			
	IDS 440	7			
	IDS 445	7			
	IDS 460	7			
	IDS 560	7			
	NEC 5510	6			
	NEC 5515	6			
	NEC 5520	6			
	NEC 5525	6			
	QUME SPRINT 5	Α			
	TELETYPE 43	8			
	TI 810	3			
	1)		0)	4 1 YYY	D : .
	l) Apple III Pr	inter 1	6)	Apple III 1	Printer 1
	2	3		2	3
	6	4		4	5
	7	7		6	19
2	2) Apple III Pri	nter		7	7
	1	1		20	6 & 8
	2	3	7)	Apple III	Printer
	6 7	11		2	3
		7		6 7	20
	,	nter			7
	$\frac{1}{2}$	3	8)	Apple III	
		& 8		1 2	1 3
		11		6	20
	7	7		7	7
4	i) Apple III Pri	nter	A)	Apple	Supplied Cable
	1	1		Apple III	Printer
	2	3		1	1
	6 7	7		7	7
_				2	$\frac{3}{2}$
5		nter		4 & 5	8
	1 2	1		8	4 & 5
		19		6	20
	7	7		20	6
	Table 3. Printer con	nections	for th	e Annle III serial	nort
	Table 3. Francer Con	iections	joi in	е прри 111 ѕении	port.

Diagram

Printer

plies to the Apple III only and is necessary because the III can receive. (Your printer, if it uses this protocol, will already have its buffer set.) Since the III buffer can hold 255 characters maximum, set byte 08 at DF 233 characters, which will theoretically give the sending device time to hear the XOFF and stop before the buffer overflows. If you have a device that's a little hard of hearing, or slow to respond, set this value lower.

Byte 09 is the complement of XON/OFF, the minimum buffer level. As with the maximum, your printer will already be set (unless you've got it connected to another III). For the Apple set byte 09 at 84 (132 characters) before it sends an XON.

Byte 0A designates the block size for the data transmitted via the ETX/ACK protocol. Apple defaults to 50 (80 characters), but I'd try 80 (128 characters). If that proves too large, you can work it down.

The last byte, 0B, tells the III whether you're using a hardware handshake or not. 80 indicates you are using it (which means setting byte 05 to 00). A value of 00 in byte 0B means you are using one of the protocols.

When you first look at the .RS232 driver you'll find these values preset for modem use. With the exception of the baud rate, you might want to leave them like that. They do work.

To find out what values to specify for your printer, you'll have to take a trip through its manual; most manuals are very informative. I've included in Table 3 some of the Apple recommended cable arrangements for the III and for a variety of printers (purloined from an Apple III technical bulletin). In case you aren't the best detective in the world, and you can't figure out all the settings for a good driver routine, check Table 4 for a list of DCB values for various devices; it may also be of help.

#### **PUNKY'S DILEMMA**

Before I go any further, I've got to let you in on a letter I received from a man in Florida. He's had his III for seven months and is just getting around to really using it. Aside from explaining that my request for a

#### MICRO PROGRAM DESIGNS

QUALITY SOFTWARE THAT'S SO EASY AND FUN TO USE WHY NOT MAKE IT YOURS!

MR. KRYPTO' A Fun & Words Game For All Ages \$29.50

STOCK MARKET TYCOON™

A Game of Money For Young & Old \$29.50

WE'RE GOOD! TRY US!!

SEND FOR FREE LITERATURE

STOCK WATCH" Monitor Your Stocks **Economically** \$59.50

DR. GRAFIX™

Hires Shapes & Graphs **Utility Package** \$19.50

MICRO PROGRAM DESIGNS 5440 CRESTLINE ROAD **WILMINGTON, DE 19808** 

#### ATTENTION

#### FOREIGN COMPUTER STORES MAGAZINE DEALERS

You have a large technical audience that speaks English and is in need of the kind of microcomputer information the Wayne Green Publications group provides.

Provide your audience with the magazines they need and make money at the same time. For details on selling Microcomputing, 80 Micro, Desktop Computing, inCider, HOT CoCo, Instant Software and Wayne Green Books contact:

> SANDRA JOSEPH WORLD WIDE MEDIA 386 PARK AVE. SOUTH NEW YORK, N.Y. 10016 PHONE-(212) 686-1520 TELEX-620430

Circle 273 on Reader Service card

#### STOCK MARKET SOFTWARE

Increase your profits with OPTIONX.TM the ultimate option analysis program for the Apple computer.

Extremely easy to use. For experienced option writers and speculators. Includes the Cleeton model and Bookstaber's extension of the Black-Scholes model. Automatic calendar, stock data base manager. recursive calculation of volatility, and much more. 65 page manual completely describes the program and the equations used. Requires DOS 3.3 and 48K.

Send \$145.00 for the program and manual. Return for full refund in 15 days if not satisfied.

Request free brochure describing  ${\sf OPTIONX}^{\sf TM}$  and other sophisticated stock market software.

> Crawford Data Systems P.O. Box 3000 - 561H Camarillo, CA 93011 (805) 484-4159

CA residents please add 6% tax.

Circle 76 on Reader Service card.

Share the secrets of the world's greatest crackers... Axe Man, Bozo NYC, Candy Man, Cloneman, Disk Zapper, Lock Buster, Long John Silver, Jim Phelps, Mr. Krac-Man, Red Rebel, Trystan II, Reset Vector, The Woodpecker, Mr. Xerox . . . and many more!

Study complete tutorials on Boot Tracing, Software Tricks, Non-Maskable Interrupt, Ram Card Modifications, Hardware Tricks and other tried and true techniques. Discover indispensable tips on over 40 specific programs for Apple users.

Customize your software to suit your own needs! Order your copy of CRACKING TECH-NIQUES '83 today. Supplied on disk for Apple Computers.

For faster service, charge your order to MasterCard or VISA.

\$39.95

Call our toll free number and ask for Operator 68

In California, call 1-800-852-777



PIRATES HARBOR, INC. P.O. Box 8928, Boston, MA 02114 VOICE: (617) 227-7760 MODEM: (617) 720-3600

Apple is a registered trademark of Apple Computer, Inc.

YES, I want to learn the secrets of Cracking Techniques '83.

☐ Enclosed is my check/money order for \$39.95 (Massachusetts residents add 5% sales tax).

NAME:

ADDRESS:

STATE: \_\_\_

ZIP: \_

PHONE: (



PIRATES HARBOR, INC., P.O. Box 8928, Boston, MA 02114

Device and Characteristics	00								lock			OB
(baud, bits, parity, protocol)	00	UI	02	03	04	05	06	07	08	09	UA	OB
Default values												
(300,7,odd,no protocol)	06	22	00	00	00	00	13	11	DF	84	50	00
Another Apple III												
(9600,7,odd,hdwr handshake)	0E	22	00	00	00	00	$\mathbf{x}\mathbf{x}$	$\mathbf{x}\mathbf{x}$	XX	XX	$\mathbf{X}\mathbf{X}$	80
Apple II												
(300,7,SPACE,no protocol)	06	2E	00	00	00	00	XX	$\mathbf{x}\mathbf{x}$	$\mathbf{x}\mathbf{x}$	XX	$\mathbf{X}\mathbf{X}$	00
DEC LA120 terminal												
(1200,7,SPACE,XON/XOFF)	08	2E	00	00	00	80	13	11	DF	84	XX	00
DEC VT100 terminal												
(9600,7,SPACE,XON/XOFF)	0E	2E	00	00	00	80	13	11	DF	84	XX	00
SOROC IQ120 terminal												
(9600,7,MARK,no protocol)	0E	2A	00	00	00	00	XX	XX	$\mathbf{x}\mathbf{x}$	XX	XX	00
Qume Sprint 5 printer												
(1200,7,odd,hdwr handshake)	08	22	00	00	00	00	$\mathbf{x}\mathbf{x}$	XX	DF	84	$\mathbf{X}\mathbf{X}$	80
Qume Sprint 5 printer												
(1200,7,odd,ETX/ACK)	08	22	00	00	00	40	03	06	XX	XX	6E	00
HP 7225 plotter												
(2400,7,SPACE,hdwr handshake)	0A	2E	00	00	00	00	XX	XX	DF	84	XX	80

All setups shown are typical local connections, and use a modem eliminator. Device configuration block parameters that have no effect under a given protocol are shown as "xx": these parameters can be left to set to any value.

Table 4. DCB values for commonly used devices.

SASE was difficult to fulfill since he had never found an envelope capable of addressing and stamping itself, he also described a problem with his dealer, and as an example related this little anecdote.

It seems that somewhere along the way my correspondent wanted to print something on his printer. When he asked the dealer how to go about it, he was told to type in PR#1.

That's not even laughable. Unfortunately, I get the feeling this response is typical of the support the III gets from a lot of the "superb" dealers in the network Apple maintains. And these are the same folk Apple is gambling its future on with Lisa. In fact, I'm going to risk placing not only my foot, but my entire leg in my mouth. After initial success because of its novelty, unless Lisa receives adequate dealer support, it, like the III, is not going to do half as well as it might. When you've got to pump iron out the door to meet payroll and the rest of the overhead, there's rarely time to learn driver routines, system configuration programs and the many other things that constitute real support for equipment. *Help* is needed.

I can see the hackles rising, but I stand by what I've said—even though I hope I'm wrong. Being three or four months from this writing, perhaps you know whether I'm beaming like a Cheshire cat or

munching away on my tibia.

Enough of the soapbox at present. For any of you who have recently gotten your III and would like to know how to print with it, don't type PR#1. That's for the Apple II, or the III in *Emulation mode*.

Since all of the drivers can be "opened" (much the same as a file), printing is a simple chore. If you want to print just a line or two, all you have to do is this:

OPEN#1, "<whatever you call the printer driver>"

PRINT#1;"<whatever you want to print>" CLOSE#1

It's most probable that your printer driver is called .PRINTER, but it doesn't have to be. If you don't know what it is, find out by using the SOS Utilities disk to load in the SOS.DRIVER file from the disk you're running. It might be called .PARALLEL or it might be named after the printer you're using, to set it apart.

The other way to use the printer would be to list out something like a program you're working on. If that is the case, type the following:

OPEN#1,"<whatever..., etc.>"
OUTPUT#1

LIST CLOSE#1

The OUTPUT command redirects all output to the device you've opened, which, in this case, is the printer. (A filename and a drive would capture the program on disk instead of paper.)

The good part about doing things this way is the ability to manipulate output with greater simplicity than on other machines. You could slip any driver you wanted into the slot after OPEN#1 and route the output anywhere.

Now that you know how to modify a printer driver and how to use the printer (or any device connected to the Apple III's RS-232 port), I should mention problems that are inherent in using them. There aren't many, but those few that do crop up deserve attention.

First, the III's output on any of the RS-232 lines is 0 when the port isn't addressed. That means that if you use a modem (like the Hayes Smartmodem) that monitors DTR (pin 20), and you should happen to use a program (like Access III) that can open and close the driver depending on the options menu you select, the modem will disconnect you as soon as DTR is low. In the case of the Smartmodem, you can go inside and set a switch to ignore DTR. For any other modem you'll have to play with the cable a little to find a line that stays high. (My Smartmodem has the DTRignore switch activated; other than that I use a straight 25-connector cable.)

Also, some of the lines on the III, when pulled low, halt all output. In effect, they freeze the machine until they go high again. If, for instance, your printer ignored a few of the electrical signals on the RS-232C line (by keeping them low), and the line happened to be one that was being monitored, you'd probably end up with both the computer and the printer doing nothing, and you scratching your head while mumbling unintelligible praise of the system.

If you're going to do cabling yourself, you've got to take into account both the direction the signal travels (either to the III from the peripheral device, or from the III to the device) and the voltage levels that will actually make things happen. (See Table 5.)

Considering the amount of information I've crowded in here, you

Pin	Name	Description
1	GND	Protective frame ground
2	TxD	Transmit data (from the Apple)
3	RcD	Received data (to the Apple)
4	RTS	Request to send (from the Apple)
5	CTS	Clear to send (to the Apple)
6	DSR	Data set ready (to the Apple)
7	GND	Signal ground
8	DCD	Data carrier detect (to the Apple)
9-19		No connection
20	DTR	Data terminal ready (from the Apple)
21-25		No connection

may have a bit of rereading to do before you get everything down exactly right, but don't worry about it. With a moderate run-through you should have enough savvy to get over at least small hurdles.

If you run into large obstacles, there are other routes to take. One way is easy; go to your dealer and ask for help. After all, you did spend your money at their store, and Apple's policy calls for total Apple equipment support by the dealers Apple has selected. If the dealer tells you something right, thank them kindly. If they tell you something wrong, don't get upset and angry and hostile and all worked up. Above all, do not place foreign objects, such as your fist, through the monitor. Instead, write or call Apple Computer.

If time is of the essence and you must call, their hotline number for non-California folk is (800) 538-9696. Those in California can dial (800) 662-9238. As fas as phoneable solutions go, the results of these contacts aren't too bad.

All in all, it's better to document the problem you're having and the name of your dealer and mail it to Apple (of course, keeping a copy of the letter in your files for future reference).

But do be fair. If your dealer has been good to you, document that as well and send it off. Too often no one mentions the good dealers.

The other approach to problems you can't solve is to write to your local Apple magazine. More likely than not, someone else has experienced the same problem and may well have suggestions for you. Even if this fails, you will have at least alerted other owners to difficulties they might face given the same set of circumstances.

#### LOOSE ENDS

The other day I got a letter from a reader concerning files saved from Access III. When they're read with AppleWriter III, each line of text begins with an inverse J. This makes formatting difficult, if not impossible.

Here's how it happens. Access III stores all text with a leading linefeed character, CHR\$(10); AppleWriter III displays control characters (those with an ASCII value of less than 32) as inverse characters. If we count up, starting with control-A as 1, we'll find that control-I is actually ASCII character 10. By the smallest of coincidences, that's the character that represents a linefeed.

Using the [F]IND option of AppleWriter III, enter a slash (/), then press down the control and I keys at the same time. You'll see an inverse J on the screen. Type in two more slashes and the letter A. That tells the AppleWriter to find all occurrences of control-I, remove them and replace them with nothing-and to do it (A)utomatically without asking you each time. After that, you can format to your heart's content.

I'd like to thank Dr. R., ST0823, of the Source Apple III User's Group for extending me a complimentary membership. I would reply in person, but there has been a lot of commotion around the ranch lately, and I can't find the magazine I stuck his letter in. (No-it was a car magazine, my second love.)

That's it then for this month. Live long and program.

Ciao bene, AppleAmerica!

### We Help Bring Your Family Together

6 Types of Charts and Sheets **Indices** User Fields Notes, Footnotes and Sources No Limits Adapts to Your Hardware Comprehensive Easy to Use

And Much, Much More

Send for brochure and sample printouts.

Family Roots includes detailed manual and 2 full diskettes of programs for your Apple II \* or IBM PC \*

Other genealogy software also available.

Price: \$185 plus \$3.50 Postage

Visa, Mastercard Accepted



\*TM Apple Computer, Inc \*\*TM Internationa Business Machines

QUINSEPT, INC. P.O. Box 216, Lexington, MA 02173 (617) 862-0404

Circle 380 on Reader Service card.



#### IT'S A MONEY SAVER! IT'S A TIME SAVER!

It allows you to double your diskette storage space. It accurately locates a write enable notch precisely where it's needed, without a template. No guesswork. Guaranteed.

\$14.95 plus \$1.50 postage

Send check or money order to:

#### *NIBBLE NOTCH*

Division of Cortran International 4211 N.W. 75th Terrace Lauderhill, Florida 33319

## -Friendly Service-

Business & Utilities  Accent Software  Soft-Step
Soft-Step       \$ 34         Accu-Shapes       \$ 34         Loop-Hole       \$ 17         The Graphic Solution       \$ 95         Applied Software         Versaform       \$239         Artsci         Magic Window II       \$ 95
Accu-Shapes \$ 34 .oop-Hole \$ 17 The Graphic Solution \$ 95 Applied Software /ersaform \$239 Artsci Magic Window II \$ 95
oop-Hole \$ 17 The Graphic Solution \$ 95  Applied Software //ersaform \$239  Artsci  Magic Window II \$ 95
Applied Software Versaform \$239 Artsci Magic Window II \$95
/ersaform\$239 Artsci Magic Window II\$ 95
Artsci Magic Window II\$ 95
Magic Window II
ASTITON-TATE IBase II (Reg. Z-80)
Avant-Garde Hi-Res Secrets
Jitra Plot/Data Graph\$ 62
Graphics Application System 49
Beagle Brothers
Apple Mechanic\$ 20
ip Disk #1 \$ 15
Flex Text
Typefaces\$ 15
Broderbund
Payroll\$249
Accounts Receivable\$249
he Bank Street Writer \$ 45
Continental Software
he Home Accountant
CPA Module #1 — G/L
PA Module #1 — G/L
PA Module #3 — A/P
CPA Module #4 — Payroll
he Form Letter \$ 20
Crane Software
Menu Generator\$ 27
arel the Robot\$159
Dakin 5
he Depreciation Planner \$249
he Budget Planner
Datamost
R.E.I.P
Vrite-On
Personal Ledger
The Property Manager\$189
Datasoft
Micropainter\$ 23
Datasm 65 2.0\$ 59 Lisp Interpreter\$ 79
Lisp Interpreter
Data Transforms
Graphtrix 1.3
Delta Software
The Bookkeeper Master Program\$ 59
he Bookkeeper Check Writer \$ 27
Denver Software
Pascal Tutor
Pascal Programmer\$189 Financial Partner\$159
and the second s
DJR Associates FMS-80 (Req. Z-80)
INIO-00 (Neq. 2-00)
-MS-81 (Req. Z-80)
-MS-81 (Req. Z-80)
FMS-82 (Req. Z-80) . \$235  Don't Ask Software  S.A.M \$ 75  Eagle Software  Money Decisions . \$125
FMS-82 (Req. Z-80) \$235  Don't Ask Software  S.A.M. \$75  Eagle Software  Money Decisions \$125  Fox & Geller
FMS-82 (Req. Z-80) \$235  Don't Ask Software  S.A.M \$ 79  Eagle Software  when y Decisions \$129  Fox & Geller  Duick Code (Reg. Z-80) \$189
FMS-82 (Req. Z-80) \$235  Don't Ask Software  8.A.M. \$75  Eagle Software  Money Decisions \$125  Fox & Geller  Quick Code (Req. Z-80) \$185  Dutil (Req. Z-80) \$62  Hayden Software
FMS-82 (Req. Z-80) \$235  Don't Ask Software  S.A.M. \$75  Eagle Software  Money Decisions \$125  Fox & Geller  Quick Code (Req. Z-80) \$185  Dutil (Req. Z-80) \$62  Hayden Software  Pie Writer/Multi 80-col \$95
FMS-81 (Req. Z-80) \$235 FMS-82 (Req. Z-80) \$235 Don't Ask Software S.A.M \$ 79 Eagle Software Money Decisions \$129 Fox & Geller Quick Code (Req. Z-80) \$185 Dutil (Req. Z-80) \$62 Hayden Software Pie Writer/Multi 80-col \$ 95 Pie Writer/Standard \$ 95
FMS-82 (Req. Z-80) \$235  Don't Ask Software  S.A.M. \$75  Eagle Software  Money Decisions \$125  Fox & Geller Quick Code (Req. Z-80) \$185  Dutil (Req. Z-80) \$66  Hayden Software  Pie Writer/Multi 80-col. \$95  Pie Writer/Standard \$95  Hayes
FMS-82 (Req. Z-80) \$235  Don't Ask Software  S.A.M. \$75  Eagle Software  Money Decisions \$125  Fox & Geller Quick Code (Req. Z-80) \$185  Dutil (Req. Z-80) \$66  Hayden Software  Pie Writer/Multi 80-col. \$95  Pie Writer/Standard \$95  Hayes  Microcomputer Products
FMS-82 (Req. Z-80) \$235  Don't Ask Software  S.A.M. \$75  Eagle Software  Money Decisions \$125  Fox & Geller  Quick Code (Req. Z-80) \$62  Hayden Software  Pie Writer/Multi 80-col. \$95  Pie Writer/Standard \$95  Hayes  Microcomputer Products  Hayes Terminal Program \$65
FMS-82 (Req. Z-80) \$235  Don't Ask Software  S.A.M. \$75  Eagle Software  Money Decisions \$125  Fox & Geller  Quick Code (Req. Z-80) \$185  Dutil (Req. Z-80) \$62  Hayden Software  Pie Writer/Multi 80-col \$95  Pie Writer/Standard \$95  Hayes  Microcomputer Products  Hayes Terminal Program \$65  Haighlands Computer
FMS-82 (Req. Z-80) \$235  Don't Ask Software  8.A.M. \$75  Eagle Software  Money Decisions \$125  Fox & Geller  Quick Code (Req. Z-80) \$185  Dutil (Req. Z-80) \$62  Hayden Software  Pie Writer/Multi 80-col \$95  Pie Writer/Standard \$95  Hayes  Microcomputer Products  Hayes Terminal Program \$65  Highlands Computer  E-Z Ledger \$35
FMS-82 (Req. Z-80) \$235  Don't Ask Software  S.A.M. \$75  Eagle Software  Money Decisions \$125  Fox & Geller Quick Code (Req. Z-80) \$185  Duttl (Req. Z-80) \$62  Hayden Software  Pie Writer/Multi 80-col \$95  Pie Writer/Standard \$95  Hayes  Microcomputer Products  Hayes Terminal Program \$65  Highlands Computer  E-Z Ledger \$35
FMS-82 (Req. Z-80) \$235  Don't Ask Software  8.A.M. \$75  Eagle Software  Money Decisions \$125  Fox & Geller  Quick Code (Req. Z-80) \$185  Dutil (Req. Z-80) \$62  Hayden Software  Pie Writer/Multi 80-col \$95  Pie Writer/Standard \$95  Hayes  Microcomputer Products  Hayes Terminal Program \$65  Highlands Computer  E-Z Ledger \$35

#### **Business & Utilities**

soft	LJK Enterprises
ansforth II	Letter Perfect with Mail Merge\$ 95
d System II \$ 49	Data Perfect
raforth II	Edit 6502
SM	Lotus
athemagic \$ 59	Executive Briefing System \$125
raphmagic	Micro Lab
JS	The Invoice Factory
atadex\$ 99	The Asset Manager\$129
ofessional Easywriter\$115	The Tax Manager\$ 95
Ilstar Level I\$ 27	Data Factory 5.0
llstar Level II	Wall Streeter
orth Development System \$ 89	Payroll Manager \$189
ofessional Easymailer\$ 99	Microsoft
riginal Easywriter \$ 65	Tasc Compiler
riginal Easymailer\$ 45	Fortran-80 (Reg. Z-80)
asymover	A.L.D.S. (Reg. Z-80) \$ 79
o. Easywriter/Mailer Combo \$189	Basic Compiler (Reg. Z-80) \$249
rig. Easywriter/Mailer Combo \$ 89	Cobol-80 (Req. Z-80) \$459
ensington Microware	muLisp/muStar-80 (Req. Z-80) \$125
ormat II	M-Sort-80 (Req. Z-80) \$125
ink Systems	muMath/muSimp-80 (Req. Z-80) \$159
atafax	Time Manager\$ 95
atalink\$ 62	Multiplan (Apple Dos or Z-80) \$175
nk Index	Micro-Sparc
nk Video	Ampersoft\$ 34
nk Disk\$ 45	Directory Master \$ 20



	Spanish for Traveler
	Whole Brain Spelling\$23
Globe Master\$27	Solar System
Gertrude Secrets\$49	Speed Read Plus\$39
Gertrude Puzzles\$49	PSAT Word Attack Skills \$34
	S.A.T. Word Attack
Rocky's Boots\$49	Harcourt Brace S.A.T. Series \$59
Snooper Troops #1 & #2 Each \$30	
Juggles Rainbow\$30	Color Me
Bumble Games	Anatomy
Rhymes & Riddles\$20	U.S. Constitution Tour
Story Maker\$26	Algebra I
Face Maker	Algebra II
Delta Drawing	Algebra III
Compu-Read	The Linguist
Spelling Bee w/Reading Primer \$27	Know Your Apple
Fractions\$34	E-Z Learner
Decimals	Crossword Magic \$ 34
Master Type	Counting Bee
Type Attack\$27	Compu-Math/Arith. Skills \$ 34
Wordrace\$17	Planetary Guide \$ 23
Dueling Digits \$20	Star Gazers Guide \$ 22
New Step by Step	Astro Quotes
New Step by Step	Additional Control of the Control of

## **Computer Outlet**

Park Place - Upper Level 1095 E. Twain — (702) 796-0296 Las Vegas, Nevada 89109

Call Toll 800-634-6766 Order Line

Information Order Inquiries (702) 369-5523 We accept Major Credit Cards

> Mon.-Fri. 8 A.M.-6 P.M. Sat. 9 A.M.-5 P.M. Dealer Inquiries Invited

#### **Business & Utilities**

Systems Plus		
Accounting Plus — G/L	\$2	39
Accounting Plus (GL, AP, AR)	\$4	99
Accounting Plus (GL, AP, AR, INV)	\$6	29
Muse		
	\$1	15
Super Text 40/80	\$	79
Novation		
Deaf Disk	\$	23
Software Diskette		
On-Line		
Screenwriter II	\$	82
The Dictionary		
Lisa 2.5		55
Lisa Educational System		75
The Artist		55
Screenwriter Professional		
	ФІ	45
PBL Corporation		05
Personal Investor	\$	95
Peachtree		1720
(All Peachtree products require a Z-80		
Series 40 Acc't Packages ea.		
Series 80 Acc't Packages ea. Peachtext		
Spelling Proofreader	\$1	79
Spelling Proofreader Mailing List Manager	\$2	09
Penguin Software		
Complete Graphics System	\$	49
Special Effects		27
Graphics Magician	\$	39
Graphics Magician	\$	15
Complete Graphics System II	\$	79
(Apple Tablet Version)	•	
Special Effects (Apple Tablet Version).	\$	49
Select		
Selectword Processing Sys	. \$2	99
Sensible Software		
Sensible Speller	\$	79
Image Printer		27
Super Disk Copy III	\$	20 17
Multi Disk Catalog III		20
Disk Recovery		17
The Bug		34
Silicon Valley		
Word Handler II	\$1	29
List Handler		
Dictionary		
Stoneware Products		
D.B. Master	\$1	45
D.B. Master Utility Pak #1	\$	
D.B. Master Utility Pak #2	\$	65
Graphics Processing Sys. (Standard) .		
Graphics Processing Sys. (Prof.)	\$1	19
Synergistic		
The Data Reporter	\$1	59
Integer Basic Compiler	\$	95
Global Program Line Editor		
	Φ	90
Software Publishing		0.5
PFS: Report		85 85
PFS: Graph		85
	. Ψ	00
Sorcim/ISA Supercalc (Req. Z-80)	91	70
Spellguard (Req. Z-80)		
	. •	
Southeastern Software Data Capture 4.0	•	47
Data Capture 4.0/80		
Southwestern Data (New)	•	-
	•	27
Apple Doc		27
List Master		27
Speed Star		65
Correspondent	.\$	39
Z Term (Req. Z-80) Z Term "The Professional" (Req. Z-80) P Term "The Professional" Ascii Express "The Professional"	.\$	65
Lierm "The Professional" (Heq. Z-80)	4.	99 85
Ascii Express "The Professional"	. D	85
Disk Library		34
Double Time Printer	.\$	65
Financial Management System II	.\$	45
Munch-a-Bug	.\$	34
Printerographer	.\$	34
Routine Machine	. \$	45
Visicorp	¢	165
Visicalc 3.3	. \$	139
Visitrend/Plot	.\$	199
Visidey	.\$	105

Visidex ......\$165

## EVERYDAY LOW PRICI

## Apple Hit List

IIII LIST	
Cyborg\$2	22
Crisis Mountain\$	
Cytron Masters	
S.E.U.I.S	27
Knight of Diamonds	23
Way Out\$	27
Zaxxon\$	27
S.A.G.A. Adventure Ea. \$3	27
Serpentine\$	23
Choplifter	
Frogger	
Sea Fox	
Temple of Apshai	
Ultima	
Zork I	
Zork II	27
Zork III	27
Castle Wolfenstein	20
Wiz & Princess	22
Ulysses & The Golden Fleece \$	23
Wizardy\$	34
Tigers In The Snow	21
Sherwood Forest\$	2
Deadline\$	34
Bandits ,	2
Starcross\$	2
Aztec	2
Mask of the Sun	2
Miner 2049er	20
Wavy Navy	2
Ultima	30
Dark Crystal	2
Evolution	
Millionaire	5
Hi Res Secret	
Police Artist	

## Pre-School/ Educational

S.A.G.A.: Secret Mission . . . . . .

Suspended ...

### We Now Have **Apple IIe** Franklin Computers **CALL NOW**

## **Peripherals**


Softcard\$229	Microbuffer II 32K Parallel \$199
Ramcard	Apple Dumpling GX \$ 95
Microsoft Premium Sys \$479	Buffered Dumpling 16K \$155
(Contains Softcard, Ramcard,	Buffered Dumpling 32K \$199
Videx, Videoterm)	8088 Coprocessor Board \$549
System Saver Fan\$ 65	Versawriter Graphics Tablet \$209
Flip & File Diskette Box \$ 21	Videoterm 80 Column Board \$229
Enhancer II	Vista Vision 80 Column Board \$189
Lower Case Adapter	Smarterm II 80 Column Board \$149
Microtek Apple Parallel	EZ Port
Interface	Game Paddles
Apple Adapter	Joystick TG
(Wico Joystick)	Select-A-Port
Wico Joystick\$ 23	Kraft Joystick \$ 45
Wico Redball	Kraft Paddles \$ 34
Wico Trackball\$ 49	The Joyport
12 Ft. Ext. Cord	TG Trak Ball
	/ TO
Hardinard	e/Printers
iiw uwa (	

Mannesman Tally 160	Microline 84
CITOH Prowriter\$ 365	Microline 93
DS 480 Printer	Diablo 620R
DS Prism Printer	Diablo 630R
NEC 8023	Gemini 10.
NEC 3530 Printer \$1,599	Gemini 15.
Qume Sprint II + Printer\$1,359	CITOH Print
Microline 82	CITOH Star
Microline 83	Smith Coro
A A A Specials of	F tha N

Elephant Disks s/s . . .

## $\star\star\star$ Specials of the Month $\star\star\star$

Verbatim Disks s/d	
Maxell Disketts	
Amdek Color I	\$299
Amdek Color II	
Micromodem II	
Micromodem II w/Terminal Pk	
Novation Apple Cat II Modem	
Hayes Smart Modern 300	\$209
Hayes Smartmodem 1200	
The Grappler +	
Rana System 40 Track Drive	



Call Toll Free 800-634-6766 Order Line Only Information & Order Inquiries (702) 369-5523

ORDERING INFORMATION AND TERMS:


For Fast Delivery send cashier checks, money orders or direct bank wire transfers. Personal and company checks allow 3 weeks to clear. C.O.D. orders (\$3.00 minimum) and 1% of all orders over \$300. School purchase orders welcomed. Prices reflect a cash discount only and are subject to change. Please enclose your phone number with any orders. Shipping — Software (\$2.50 minimum). Shipping — Hardware (please call). Foreign orders, APO & FPO orders — \$10 minimum and 15% of all orders over \$100. Nevada residents add 5¾% sales tax. All goods are new and include factory warranty. Due to our low prices, all sales are final. All returns must have a return authorization number. Call 702-369-5523 to obtain one before returning goods for replacement.

(702) 796-0296 1095 E. Twain **Park Place** Las Vegas, Nevada 89109

\$23

Congo

Alien Lander Front Line Space Adventur International Gr		 	• •					\$20
Front Line		٠						\$20
nternational Gr	e and F	orix		•	110	• • •		\$20
Conglomerates	Colli	de						\$27
Battlesight Canyon Climber	,							\$27
J-Boat Commar	nd	• • •	•	• •				\$20
Normandy Germany					•			\$27
Germany			٠.					\$39
Odyssey								\$20
Epidemic	ure							\$39
Galactic Gladia	tor .							\$27
The Cosmic Bal The Battle of Sh	ance							\$27
Guadacanal								\$39
Pursuit of the G	raf Sp	pre	9 .					\$39
The Shattered A Operation Apoc	alvne	ce.	٠.					\$39
Computer Bism	arck							\$39
Napoleon's Can 'The Alien Gam The Blade of Bla	npaig	gn .			٠.	:		\$39
The Blade of Bla	e . ack P	ool	٠.	٠.	• •			\$23
Space Eggs Phantom's Five								\$20
Phantom's Five			٠.					\$20
Pulsar II				• •				\$20
Sneakers Outpost								\$20
Mystery House								\$17
Mission: Astero Acey Deucey								\$20
AE								.\$20
Spider Raid			• •	٠.	٠.	en e		\$20
Space Vikings .								. \$34
Kamikazee								. \$23
Shuttle Intercep Lazer Silks	os	• • •						\$23
Zenith Bomb Alley Phaser Fire								\$23
Bomb Alley				٠.	٠.			. \$39
Prisoner II								\$23
Rendevous Wordrace								. \$27
Wordrace Fathom's Forty					٠.			\$23
Solitaire & Cribb	bage							.\$23
Mars Cars Money Munche				٠.	٠.			.\$20
Crazy Mazey								. \$20
Raster Blaster . Fly Wars								. \$20
Fly Wars Cyclod					٠.			\$20
Kabul Spy								.\$20
Zero Gravity Copts and Robb					٠.			. \$20
Escape from Ru	ingis	tan						. \$20
Lemmings								. \$20
Electric Duet Tuesday Mornir			ert					\$20 \$20
Hi-Res Comput David's Midnigh	er Go	olf .						.\$20
David's Midnigh	nt Ma	gic						.\$23
Track Attack Apple Panic								.\$20
Bug Attack								. \$20
Snack Attack .				٠.	٠.			\$20
County Fair Compu-Read								.\$20
Empire I World	Build	lers						. \$22
Sargon II Pool 1.5								.\$23
Threshold								. \$27
Mousekattack . Hi-Res Football					٠.			\$23
Time Zone								.\$65
Hadron			-		٠.			.\$23
Gorgon Photar					• •			.\$20
Warp Factor								. \$27
Computer Base Ceiling Zero	ball	• • •						\$27
The Queen of P	hobo	S.		-11				. \$23
Star Blazer								.\$22
Cross Country Swashbuckler	nally	e .						.\$23
Tumble Bugs								. \$20
Rear Guard Dneiper River L	ine							.\$20
Labyrinth								.\$20
	July							
	, wy	10	U	,		- 10	ICI	100



June 27–July 29
International Institute on
Microcomputers in Education
Stanford, CA
contact:
International Institute on
Microcomputers in Education
216 School of Education
Stanford University
Stanford, CA 94305

July 10–11
The Role of Microcomputers in Music Education
River Grove, IL contact:
Pearl Anshell
1226 North Rossell Ave.
Oak Park, IL 60302
(312) 386-7733

(415) 497-2102

July 11–15, July 18–22
Microcomputers in Education
Summer Institutes in Math, Science
and Computer Literacy
Trinity College, VT
contact:
Technical Education Research
Centers (TERC)
8 Eliot St.
Cambridge, MA 02138
(617) 547-3890

July 13–15
The American Production and Inventory Control Society, 1983
Summer Seminar
Seattle, WA
contact:
APICS Society Headquarters
500 West Annandale Road
Falls Church, VA 22046
(703) 237-8344

July 14–17
Origins '83—The 9th Annual
International Gaming Show
Detroit, MI
contact:
Metro Detroit Gamers
083 Info
PO Box 656
Wyandotte, MI 48192

#### Calendar

July 25–28
SoftFair—Software Development,
Tools, Techniques and Alternatives
Arlington, VA
contact:
SoftFair
PO Box 639
Silver Spring, MD 20901
(301) 589-3386

July 25-29
Siggraph '83—10th Annual
Conference on Computer Graphics
and Interactive Technique
Detroit, MI
contact:
Siggraph '83 Conference Office
111 East Wacker Drive
Chicago, IL 60601
(312) 644-6610

August 1–5
LOGON '83—Technology,
Mythology and Literacy in
the New Age
Montana State University, Bozeman
contact:
Michael Sexson
English Dept.
Montana State University
Bozeman, MT 59717
(406) 994-3768

August 13
Solar Design II: Computer-Aided
Solar Design
Falmouth, Cape Cod, MA
contact:
Merryl Alber
New Alchemy Institute
237 Hatchville Road
East Falmouth, MA 02536
(617) 563-2655

August 22–26
The National Conference on Artificial Intelligence
Washington, DC contact:
American Association for Artificial Intelligence
445 Burgess Drive
Menlo Park, CA 94025

August 30-September 2 Second International Conference on Databases Cambridge, England contact:
H. D. Rose
The British Computer Society
13 Mansfield St.
London W1M OBP, England
phone: 01-6370471

September 12–14
1983 IEEE International
Conference on Computer-Aided
Design
Santa Clara, CA
contact:
Dr. Wilham J. McCalla
Hewlett-Packard Co.
11000 Wolfe Road
Cupertino, CA 95014

September 14–16
EUROMICRO 1983 Symposium
Madrid, Spain
contact:
EUROMICRO
TH TWENTE
PO Box 217
Dept. INF room A312
7500 AE Enschede, The
Netherlands
phone: (31) (53) 338799

September 19–23 9th World Computer Congress—IFIP '83 Paris, France contact: IFIP '83 4 et 6, Place de Valois F-75001 Paris, France

September 22–25
1983 Computer Showcase Expo
New York, NY
contact:
Lynn Burdett
Interface Group Inc.
300 First Ave.
Needham, MA 02194
(617) 449-6600, ext. 288

If you are organizing, or otherwise know of, an event important to Apple users, and would like it listed in the inCider Calendar, please drop us a line at Pine Street, Peterborough, NH 03458. Include the name of the event, the date, the location, and the name of a contact for further information.

—the editors

## **SAVE UP TO 40%**

**TOLL FREE ORDER LINE** 

No Hidden Charges. No Charge for Credit Cards. No Shipping Delay for Personal Checks.

Eliminator \$21.00 Labyrinth of Crete 21.00
Rear Guard
S.A.G.A. #1-12 ea. 28.00 Sea Dragon
Stone of Sisyphus 21 00
Tunnel Terror\$21.00
AUTOMATED SIMULATIONS/ EPYX
Crush, Crumble,
& Chomp \$21.00
Datestones of Ryn 15.00
Dragon's Eye
Invasion Orion 18.00
Invasion Orion
Monster Maze
New World
Morloc's Tower
Sorcerer of Siva 21.00
Star Warrior 28.00 Temple of Apshai 28.00
Upper Reaches of
Apshai
BRODERBUND
A.E \$25.00
Alien Rain
Arcade Machine 45.00
Chonlifter 25.00
Galactic Empire 18.00 Galactic Revolution 18.00 Galactic Trader 18.00
Galactic Trader 18.00
Genetic Drift 21.00
Labyrinth 21.00
Lode Runner
Midnight Magic 25.00 Sea Fox
Serpentine 25.00
Star Blazer 23.00
Track Attack 21.00
BUDGECO Pinball Construction
Pinball Construction
Pinball Construction         \$28.00           Set
Pinball Construction         \$28.00           Set         21.00           Raster Blaster         21.00           CALIFORNIA PACIFIC           Akalabeth         \$25.00
Pinball Construction
Pinball Construction         \$28.00           Set         \$21.00           CALIFORNIA PACIFIC         Akalabeth         \$25.00           Desecration         28.00           Ultima         28.00
Pinball Construction

ADVENTUDE INTERNATIONAL

H.A.L. LABS Sheila
HAYDEN SOFTWARE           Bellhop         \$21.00           Championship Golf         18.00           Crime Stopper         25.00           Crystal Caverns         25.00           Final Conflict         25.00           Go         25.00           Kamikaze         25.00           Laser Bounce         21.00           Reversal         25.00           Sargon II         25.00
INFOCOM   Deadline
MICROSOFT Adventure \$21.00 Olympic Decathalon 21.00
MUSE
ODESTA         \$35.00           Checkers         \$35.00           Chess 7.0         49.00           Odin         35.00           All three games above 110.00
PENGUIN SOFTWARE           Crime Wave         \$15.00           Pie Man         \$15.00           Spy's Demise         15.00           Thunderbombs         15.00           Transylvania         15.00           OUALITY SOFTWARE
Ali Baba & Forty Thieves \$25.00 Battleship Commander 15.00 Beneath Apple Manor 21.00 Fastgammon 18.00 Meteroids in Space 15.00 Pro-Poker 28.00 Reversai 21.00
SENTIENT           Congo         \$25.00           Cyborg         25.00           Gold Rush         25.00           Oo-Topos         25.00

SIERRA ON-LINE
HARDWARE DEALS
MONITORS Amdek Color I\$299.00 Color II RGB599.00 Color III RGB399.00 RGB Card149.00
USI Pi1 9" Green .\$119.00 Pi2 12" Green .149.00 Pi3 12" Amber. 159.00 Pi4 9" Amber 129.00 Color 1400 299.00
PRINTERS C. Itoh GX-100 \$229.00 Prowriter 399.00 Okidata Microline 80 349.00 Microline 82A 449.00 Microline 92 549.00
MODEMS Apple Cat II \$299.00 Micromodem II 265.00 Micromodem w/terminal prog 295.00 212 Apple Cat . 580.00

SIRIUS           Bandits         \$25.00           Beer Run         21.00           Blade of Blackpool         28.00           Critical Mass         28.00           Cyber Strike         28.00           Epoch         25.00           Escape From         Rungistan           Rungistan         21.00           Gorgon         28.00           Hadron         25.00           Kabul Spy         25.00           Minotaur         25.00           Sneakers         21.00           Twpe Attack         28.00           Wayy Navy         25.00           Wayout         28.00           SIR-TECH         Galactic Attack         \$21.00
Knight of Diamonds 25.00
Legacy of Llylgamyn 28.00
Star Maze 25.00
Wizardry
SOFT IMAGES Blackjack Strategy \$49.00
Pandemonium 28.00
Single's Night at
Molly's 21.00
STRATEGIC SIMULATIONS
SYNERGISTIC
Atlantis\$28.00
Crisis Mountain 25.00 Escape from Arcturus . 21.00
Microbe 32.00
Nightmare Gallery 21.00
Odyssey 21.00
ULTRASOFT
Mask of the Sun \$28.00 The Serpent's Star 28.00

PROGRAMS
BRODERBUND           General Ledger           w/Payables         \$396.00           Payroll         316.00           Receivables         316.00
CONTINENTAL SOFTWARE CPA Modules #1-4
DAKIN 5 Business Bookkeeping System\$316.00
DATA BASE dBase II \$525.00 DB Master \$175.00 General Manager 2.0 175.00 PFS: File 100.00 PFS: Report 100.00 VisiDex 185.00 VisiFile 185.00
FINANCIAL MODELING   SPREADSHEET   Desktop Plan II   \$185.00   PFS: Graph   100.00   SuperCalc   220.00   VisiCalc   185.00   VisiTrend/Plot   225.00
WORD PROCESSING Bank Street Writer \$48.0 Format II 110.0 Original Easywriter 75.0 Professional Easywriter
Screenwriter II 95.00 Screenwriter II Professional
Screenwriter II 95.0
130.00   Screenwriter II   95.01   Screenwriter II   Professional   149.00   Super Text 40/80   79.01   Word Handler   149.00   WordStar   349.00   GRAPHICS   Arcade Machine   \$45.01   The Artist   60.00   Complete Graphics System
130.00   Screenwriter II   95.00   Screenwriter II   Professional   149.00   Super Text 40/80   79.00   Word Handler   149.00   WordStar   349.00   GRAPHICS   Arcade Machine   \$45.00   The Artist   60.00
130.00   Screenwriter II   95.01   Screenwriter II   Professional   149.00   Super Text 40/80   79.01   Word Handler   149.00   WordStar   349.00   GRAPHICS   Arcade Machine   \$45.01   The Artist   60.00   Complete Graphics System   49.01   Graforth II   57.01   Graphics Magician   45.01

#### **RISING SUN SOFTWARE** P.O. BOX 11020 **OAKLAND, CALIFORNIA 94611** (415) 482-3391

Ordering Information: We'll accept any form of payment—cash, personal check, money order, VISA/MasterCard, or C.O.D. Send cash at your own risk. Add \$2.00 for UPS shipping; \$3.00 for Blue Label Air. California residents add applicable sales tax. ALL orders shipped same day received. If we are out of stock on a particular item we will include a special bonus with your order when shipped. Visit us at 4660 Dolores Avenue, Oakland, CA 94602.



**CALL TOLL FREE 24 HOURS (ORDERS ONLY)** (800) 227-1617, ext. 114 (Outside California) (800) 772-3545, ext. 114 (Inside California)




JOYSTICKS AND PADDLES Joyport \$36.00 Kraft Joystick 45.00 Kraft Paddles 35.00

TG Trackball . . . . . . . 48.00 MISCELLANEOUS HARDWARE

Grappler +..... 125.00

## Apple II<sup>™</sup> 16K RAM



Compatible with Apple Language Card, Z-80 Softcard, Fortran, Pascal and CP/M. Assembled, tested and burned-in. With complete instructions and schematics. 90 day warranty.

90mpU[•9[•

3375 Woodward Avenue • Santa Clara, California 95050 • 408/988-4408

23

54" APPLE COMPATIBLE DISK DRIVE Shugart SA-390 Mechanism

Compatible with Apple Language Card, Z-80 Softcard, Fortran, Pascal and CP/M. Matching Apple color case and cable. 90 day warranty. Half-height drives for Apple computers are also available.



5¼" FLOPPY BOX \$21.95 or 2/\$37.50

As shown on our drive above.



\$37.50

FRANKLIN SYSTEM SHELF ALSO AVAILABLE

All accessories are color-coordinated to Apple computers.



PRINTER PEDESTAL I 80 column - \$24.95 PRINTER PEDESTAL II 132 column - \$47.50

THE EQUALIZER

Lets you stop your games and come back to finish them later. Will also slow down the speed at which the game takes place.


105 each

**CONTROLLER CARDS** 

With full diagnostics, for the Apple, Franklin Ace, and Basis 108.

Apple and Apple II are registered trademarks of Apple Computers, Inc. Basis 108 is a registered trademark of Basis America Franklin Ace is a registered trademark of Franklin Computer Corporation.

## MINI TAUR II DISK DRIVE



#### HARDWARE AND SOFTWARE COMPATIBLE WITH

Apple II\*, Apple II+\*, and Apple 2e\*
Franklin ACE\* 1000 and 1200
Basis 108\*

#### **FEATURES**

100% Compatible With ALL Apple Software
Half Track and Full Track Accessing Capability
35 Track and 40 Track Operation

Band Stepper Provides Faster and More Precise Head Positioning Twice the Storage in the SAME Space as a Standard Apple Drive

User Selectible Write Protection Switch Featuring Three Modes

- Normal Write Protect Operation
   Read Only Always Write Protected
  - Write Protect Disable Allows Use of Opposite Side of Diskette

Color Coordinated to Apple Computers

90 Day Warranty

1 Year Warranty Optional

For Dealer and Distributor Information Call:

#### **RGB** designs

3375 Woodward Avenue Santa Clara, CA 95050 408/748-0400

<sup>\*</sup>Apple, Apple II, Apple II+, and Apple 2e are registered trademarks of Apple Computer, Inc. Franklin Ace is a trademark of Franklin Computer Corporation. Basis is a trademark of Basis Incorporated.

#### Hardware Reviews

#### Repeaterrrr

major problem with word processing, program editing, and spreadsheet applications on the Apple II/II Plus is that the keys do not repeat when held down (auto-repeat). The use of the repeat key is only a partial solution, since this requires the use of two hands most of the time—one for the key to be repeated and one for the repeat key. Rapid moves of the cursor or repetition of any character is awkward.

Enter the Repeaterrrr—a small circuit board that mounts on the keyboard encoder board connector, with a single wire connection to a resistor on the encoder. With the Repeaterrrr in place, holding any key down makes it repeat until released. In addition, the repeat key may be used to nearly double the repeat rate.

Installation is quite simple and does not require removing the base plate of the Apple. A tool is supplied to release the retainer clips on the encoder board, and you then carefully remove the board from the connector. The Repeaterrrr is slipped onto the 25-pin connector, and the jumper wire connector is placed on the appropriate resistor wire (no soldering is needed). If you want to make the shift key modification, a connection point is supplied on the Repeaterrrr board. The encoder board is then put back in place and you're ready to go. Total installation time is about 15 minutes.

There is a potentiometer on the Repeaterrrr board to adjust the time delay before repeating when a key is held down. It can be set from .3 seconds to over one second. This allows the user to tailor the responsiveness of the feature to his/her own tastes. The Repeaterrrr can also be turned off, for use with those games that require keys to be held down, or when the auto-repeat function is not desired. Access to the adjustment only requires the top of the Apple to be removed. The Repeaterrrr is quite accessible when installed. A Basic program is supplied in the documentation that will tell you the exact delay setting.

I have been using the Repeaterrrr for two months without problems. The auto-repeat is fast, but not so fast that you can't stop where you want to with reliability. I have rarely needed to use the repeat key (renamed by the manufacturer the ZippKey), but when you *really* want to move through a text file or spreadsheet, you can.

The Repeaterrrr is only \$24.95 and it comes with a 30-day free trial period and a one-year warranty. The manufacturer is High Order Micro Electronics Corporation, 17 River Street, Chagrin Falls, Ohio 44022. ■

Raney Ellis Plattsburgh, NY


#### Microbuffer II

hen I received the Microbuffer II for review, I had planned to spend a good part of the night installing the machine and setting up the cables to my Centronics printer. To my surprise the hardest part of installing the Microbuffer was opening the box in which it was

shipped. The unit comes set up for a specific printer and includes a customized cable.

To install the interface you need only remove your Apple's cover (making sure the power is off) and select the interface slot of your choice. To be both Pascal- and CP/M-compatible the buffer should be installed into slot 1, but you can use any slot except 0 and the Microbuffer will work. On the Apple II and Apple II Plus you can just route the printer cable through a slot in the rear of the case. On the IIe, however, you must pop out one of the connector holes and route your cable through it. The connector holes on the Apple He are lower than the connector on the buffer so a few extra bends in the cable are required to properly align the cable. (It works best if you select a hole about two inches to the right of the card.)

After installing a new peripheral I usually just turn on the power and watch for smoke. In this case, however, I did not own the test unit so I decided to check the manual. As it turned out, the manual offered the perfect command for checking out my installation: The Microbuffer II has a verify command that examines



The Microbuffer II from Practical Peripherals.

### EASTCOAST SOFTWARE

SALE

**ecs...** inflation-fighting prices.

### **HARDWARE** \$645.00 98.00 27.50 148.75 336.25 282.15 8080 Co-Processor Board ABT Keypad Adam & Eve Paddles Amdek 12" Green Mntr Amdek Color I Apple Cat II Modem Applicard (6MHZ) BAM 16 K Card Bufferboard-16K Bufferboard-64K Bufferboard-64K Bufferboard-16K Upgrade Corona 5MB Winchester Corona 10MB Winchester . 389.00 . 595.00 . 129.00 . 175.00 . 259.00 . 28.00 . 2195.00 . 2695.00 460.00 75.00 135.00 175.50 12.45 1975.00 2425.00 175.85 95.25 128.00 35.50 44.90 34.50 295.25 81.70 199.00 Echo 2 Speech Synthesizer Graffiti Card Grappler + Graffiti Card Grappler + Joyport Kraft Joystick Kraft Paddles Micro-Sci A2 Disk Drive Micro-Sci A2 Disk Drive Micro-Sci Controller Card Microbuffer II-16K Microbuffer II-16K Microbuffer II-16K Microbuffer II-1-2EK Microbuffer II-1-2EK Microbuffer II-1-2EK Microbuffer II-1-2EK Micromodem II W/Term Microtek Apple Dumpling-GX Microtek Dumpling-16K Microtek Dumpling-32K Microtek Parallel Interface NEC 1201 12" Green Mntt NEC 8023 Printer NEC JC1212 Color Mntt Pkaso Epson 80/100 Pkaso NEC 8023 Prowriter 8510 AP Printer Prowriter 21550-P Printer Ramcard (Microsoft) Rampy 128 Board 230.00 292.50 279.65 **295.00** 105.50 169.75 207.35 159.00 249.00 62.85 159.00 125.00 475.00 145.00 145.00 145.00 75.00 75.00 75.00 50.00 50.00 75.00 155.00 281.45 232.45 500.00 281.45 232.45 500.00 772.25 124.40 136.25 125.40 136.25 126.25 127.50 Ramcard (Microsoft) Ramex 128 Board Rana Controller Card Rana Elite 1 Disk Drive S.A.M. .99.95 Name Ellie T Disk Drive S.A. M. Sanyo 12" Green Mntr Sanyo 13" Color Mntr Sanyo 9" Green Mntr Saturn 128K RAM Board Saturn 148K RAM Board Saturn 64K RAM Board Smarterm Standard Softcard (Microsoft) Softcard Premium System SSM Apple Modem Card SSM Transpak-2. Starwriter F10 Printer Sup'r Mod Universal 448.00 Statwriter F10 Printer Sup'r Mod Universal Superterm 80-Column Card System Saver Fan Taxan 12" Green Mntt Taxan 12" Amber Mntt Tech Designs Joystick TG Game Paddles TG Game Paddles 39 95 TG Joystick 59,95 TG Joystick 59,95 TG Joystick-Apple 3 64,95 TG Select-A-Port 59 95 TG Select-A-Port 59 95 TG Takball 64,95 Trak 510 Disk Drive 329 00 Tymac Parallel Interface 139 00 USI PI-2 12" Green Mntr 210.00 USI PI-3 12" Amber Mntr 249 00 USI PI-3 12" Amber Mntr 249 00 USI PI-4 9" Amber Mntr 215.00 Versacard 199 00 Videx Ennction Strip 79.00 Videx Function Strip 79.00 Videx Videoterm 345.00 Videx Videoterm 345.00 Videx Videoterm 345.00 Videx Videoterm 345.00 Videx Videoterm 129,95 41.40 47.00 41.40 46.50 275.75 75.40 154.55 162.00 154.55 157.00 110.00 60.00 27.25 239.00 260.00 Wildcard . Wizard 16K RAM Card . Wizard 80-Column Card .

Ì			
	HOME/EDUCATION  Algebra I. Algebra I. Algebra II. Bumble Games Bumble Plot Compu-Spell System Delta Drawing Facemaker Gertrude's Puzzles Home Accountant Juggles Rainbow Kindercomp Know Your Apple Master Type Preschool IQ Builder Rocky's Boots SAT Word Attack Snooper Troops "1 Spelling Bee Story Machine The Menu II Typing Tutor II  WORD PROCESSING	LIST	SALE
	Algebra I	. \$39.95	\$27.60 27.60 27.60
	Algebra II	39.95	27.60
	Bumble Games	60.00	41.50
	Bumble Plot	60.00	41.50
	Compu-Math Arithmetic Skills	49.95	34.50 20.70
	Delta Drawing	59.95	43.00
	Facemaker	34.95	24.00
	Gertrude's Secrets	75.00	51.85 51.85
	Gertrude's Puzzles	74.05	51.85 <b>48.05</b>
	Juggles Rainbow	45.00	31.10
	Kindercomp	29.95	31.10 20.70 24.15
	Know Your Apple	34.95	24.15
	Preschool IO Builder	23.95	27.60
	Rocky's Boots	75.00	17.00 52.50
	SAT Word Attack	49.00	33.90
	Spooper Troops #1	44.95	32.50
	Spelling Bee	29.95	32.50 20.70
	Story Machine	34.95	24.00
	The Menu II	39.95	28.90 17.55
	Typing Tutor II	24.95	17.55
	WORD PROCESSING 1st Class Mail	LIST	\$64.10
	1st Class Mail	. 19.00	13.50
	Bank Street Writer	69.95	48.35
	Dictionary (On-Line)	99.95	69.00
	Easy Writer (Pro)	250.00	121.00
	Letter Perfect	. 149.95	170.00 103.75
	Magic Window II	. 150.00	103.60
	Magic Window (Original)	99.95	69.00 109.25
	Screenwriter II	129.95	89.00
	Screenwriter Pro	. 199.95	138.25
	Sensible Speller (New)	. 125.00	86.50
	Supertext 40/80	100.00	120.95
	Supertext Address Book	. 49.95	34.50
	Supertext 40/56/70	. 125.00	69.00 34.50 86.50
	Word Handler	. 199.00	137.55 <b>342.0</b> 0
	1st Class Mail Apple Writer II Pre-Boot Bank Street Writer Dictionary (On-Line) Easy Writer (Pro) Format II Letter Perfect Magic Window (In Magic Window (Original) Pie Writer Screenwriter II Screenwriter Pro Sensible Speller (New) Supertext 40/80 Supertext Form Letter Supertext 40/56/70 Word Handler Wordstar  CED ADHICS	. 493.00	342.00
			SALE
	Alpha Plot Apple Mechanic Complete Graphics Sys E.Z. Draw 3.3. Frame Up	29.50	\$27.25 <b>20.35</b>
	Complete Graphics Sys	69.95	48.35 34.50 20.35
	E.Z. Draw 3.3	49.95	34.50
	Graphics Magistan	29.50	41.40
	Hi-Res Secrets	. 125.00	86.35
	Higher Text Extended	22.50	16.50
	Frame Op Graphics Magician Hi-Res Secrets <b>Higher Text Extended</b> Special Effects The "Slide" Show	39.95	27.60
	The "Slide" Show	79.95	35.50 55.25
	Type Faces	20.00	55.25 13.85
	The Artist Type Faces Zoom Grafix	49.95	34.50
	UTILITIES	LIST	SALE
	ASCII Express-Pro	\$129.95	\$94.00
	Bag of Tricks	39.95	27.60
	Dos Ross	24.00	44.85
	Flex Text	29.50	16.60 20.35
	Global Program Line Editor	65.00	47.00
	Locksmith 4.1	99.95	72.00
	Nibbles Away II	69 95	17.25 53.25
	Pronto DOS	29.50	<b>53.25</b> 20.35
	Super Disk Copy III	34.95	24.65 121.50
	Tip Dick #1	. 175.00	121.50
	Utility City	29.50	13.85 20.35
	Videx Videoterm Utility Disk	37.00	25.45
	Videx Visicale Pre-Boot	49.00	<b>34.0</b> 0 73.00
	UTILITIES ASCII Express-Pro Bag of Tricks Data Capture 4.0 DOS Boss Flex Text Global Program Line Editor Locksmith 4.1 Multidisk Catalog 3 Nibbles Away II Pronto DOS Super Disk Copy III Tasc Compiler Tip Disk "1 Utility City Videx Videoterm Utility Disk Videx Visicalc Pre-Boot. Videx Visicalc Memory Exp	89.00	/3.00

## **APPLE** SOFTWARE

AE Ali Babba & The 40 Thieves Arcade Machine	\$29.95 .32.95	\$ALE \$20.70 22.80
Arcade Machine Aztec Beagle Bag	.59.95 .39.95 .29.50	41.40 27.60 20.35
Arcade Machine Aztec Beagle Bag Cannonball Blitz Canyon Climber Castle Wolfenstein Choplifter (Special)	.34.95	24.00 20.95 20.70
Cosmic Balance Crisis Mountain Crish Cryphle & Chomp	.34.95 .39.95 .34.95 .29.95	23.55 28.90 24.00 20.70
Deadline . Empire I, II or III . Flight Simulator .	. 49.95 . 39.95 . 33.50	20.70 34.50 22.75 26.00
Castle Wolfenstein Chopliffer (Special) Cosmic Balance Crisis Mountain Crush, Crumble & Chomp Deadline Empire I, II or III Flight Simulator Frogger (Special) Jawbreaker Knight of Diamonds Legacy of Llylgamyn Mask of the Sun Miner 2049er Olympic Decathalon Pinball Construction Set Seafox Spy's Demise Starcross Temple of Apshai Thunderbombs Time Zone Ultima II Ulysess & Golden Fleece Upper Reaches of Apshai Wizard's The Princess Wizardry, Zaxxon	34.95 29.95 34.95	23.55 20.70 24.00 28.90
Mask of the Sun Miner 2049er Olympic Decathalon	.39.95 .39.95 .29.95	27.60 28.90 20.70
Pinball Construction Set Seafox Spy's Demise	39.95 29.95 29.95	27.60 20.70 20.70
Starcross Temple of Apshai Thunderbombs	39.95	27.60 27.60 20.70 69.00
Ultima II Ulysess & Golden Fleece Upper Reaches of Apshai	59.95 34.95 19.95	41.40 24.00 13.75 22.75
Wizard & The Princess Wizardry Zaxxon Zork I, II or III	32.95 49.95 <b>39.95</b>	27.60
CLIDDLIEC	LICT	27.60 SALE \$41.50
Elephant Disks (SS/DD) Elephant Disks (SS/SD) Epson MX-100 Ribbon	37.00 34.00 25.00	25.00 21.90 16.65
Dysan Disks Elephant Disks (SS/DD) Elephant Disks (SS/SD) Epson MX-100 Ribbon Epson MX-80 Ribbons (2) Flip-N-File Head Cleaning Kit-Perfect Data Maxell MD1 Disks NEC 8023 Ribbons C(2) Printer Paper-20# Perf	28.00 29.95 29.95 51.90	12.55 <b>18.15</b> 19.20 30.00
NEC 8023 Ribbons ¢(2) Printer Paper-20# Perf	19.95	17.10 32.20 + Shipping)
Smith Corona TP1 Film Ribbon Starwriter Film Ribbon Starwriter Nylon Ribbon Trunk Floppy Disk Storage Verbatim MD525 Disks	5.50	6.35 4.50 4.65 21.50
		28.90
Accounting + Gen. Ledger	\$395.00 250.00	\$270.50 160.25
Accts. Receivable-Continental. Business Forecast Model DB Master DB Master Stat Pac	100.00 229.95	160.25 79.65 <b>158.70</b> 69.50 69.50
Business Forecast Model  DB Master  DB Master Stat Pac  DB Master Utilities  Desktop Plan  General Ledger-Continental  General Manager II	. 99.00 250.00 <b>250.00</b>	179.00 <b>160.25</b>
General Ledger-Continental General Manager II Multiplan Payroll-Continental PFS File II or 2E PFS Graph II or 2E PFS Report PFS Report 2E Prop. Management-Continental Versaform Visicalc II or 2E (Special)	229.95 275.00 250.00	158.90 190.50 160.25 85.95
PFS Graph II or 2E PFS Report PFS Report 2E	125.00 125.00 125.00	85.95 85.95
Prop. Management-Continental Versaform Visicalc II or 2E (Special)	495.00 389.00 <b>250.00</b>	85.95 317.35 263.00 <b>172.00</b> 179.00
Visidex Visifile Visischedule Visitrend/Plot	250.00 250.00 300.00 300.00	179.00 179.00 215.00 215.00

#### **EASTCOAST SOFTWARE**



110 West Caracas Avenue Hershey, PA 17033

MAIL YOUR ORDER OR CALL (717) 533-8125



Shipping 1% (\$2.50 min.) C.O.D. Add An Additional \$2.50 Foreign FPO-APO Orders We Ship Air Mail...Add 7% (U.S. Currency Only) No Minimum Order Visa-Mastercard-C.O.D.-Check

Prices Subject To Change

```
ILIST 60,90
    PRINT
       : PRINT "APPLE II PLUS OR ROMCARD
        SYSTEM MASTER"
70
    REM
80
    REM
          -- POKE LANGUAGE CARD FIN
     DER
90
    POKE 768, 0
        POKE 769, 173
        POKE 770,0
         POKE 771, 224
         POKE 772, 72
         POKE 773, 173
         POKE 774, 129
         POKE 775, 192
         POKE 776, 104
                    Figure 1.
```

the internal ROM software and prints a page of test data on the printer.

When I had demonstrated to myself that the unit worked in my configuration I decided to return to the command section of the manual and experiment with some of the other commands.

The first thing I noticed was that the Microbuffer II supported the Apple II Parallel Printer Card commands, making it compatible with all my software. It uses control-I—just like the Apple card—as a signal to the interface software that the data which follows is for interface configuration and not to be passed to the printer. It supports the K command for automatic linefeed control and the N for setting line length and turning off the Apple video. It also allows you to change the control-I character to another control character.

The Microbuffer also supports approximately 20 commands not found on the Apple interface. These new commands include: the ability to control the printer's bell, margin and page length control, Basic formatting, high order bit enable/disable, screen dump of both text and graphics, a transparent mode, a maintain mode, a buffer zap command and the verify mode mentioned above.

The formatting controls allow you to produce nicely paged printouts of Basic or text data. The L command allows you to set the left margin to any value from 0 to 255. The N com-

mand sets the line length to any value from 0 to 255. By using the left margin and line length command you are also effectively setting up a right margin. A third command (P) sets page length value. The Microbuffer will automatically print six blank lines more than the page length value. This can be used to set top and bottom margins or just to skip over the paper perforation.

The unit has one very useful (but paper-wasting) mode called the Basic Listing Formatter. When this mode is enabled it will break multiple command Basic lines into separate lines. (See Figure 1 to see an example of a formatted listing.) This mode is great for checking Basic listings for errors even though it uses a lot of paper.

The Microbuffer supports a command that sounded like an answer to my Pascal printer problems. This command, when set up and sent to the Microbuffer, maintains the current state of the Microbuffer until either a reset occurs or the command is deactivated. With this command I could set up my desired margins and turn off the auto-linefeed while in Basic, then boot up Pascal using a PR#6 and still have my margins set and the auto-linefeed turned off. This is what I thought anyway. I was not able to make this command operate in this manner, though. Every time I booted up Pascal, it had forgotten everything I had set. I do not believe there was a problem with the Microbuffer; I believe it was an error in how I was setting up the interface. It also could be that the SYSTEM. STARTUP program I use to set my keyboard and display configuration may interfere with the Microbuffer setup. I did not try this command before booting CP/M, but it should be capable of performing a similar task if entering CP/M from Basic after setting up the Microbuffer and issuing a maintain command.

Another useful function is the transparent mode. When in this mode the Microbuffer allows all these funny control characters (which some printers require to command them into different print modes) to be passed through the interface instead of being interpreted as commands to the Microbuffer. This is useful in graphics modes where any bit pattern may be passed through the interface to generate a graphics printout. It is also useful for word processor outputs where special control characters are required to command the printer to generate nonstandard operations such as subscripts, superscripts and underlining.

#### Graphics

The Microbuffer also supports a graphics capability, which is invoked by the G command. When this command is invoked a subset of seven new graphics commands is allowed. These commands allow you to print either hi-res page, mixed hi-res and text, double size images, 90-degree rotated images, or inverse images. The printer I own does not have a graphics mode, but a friend tested the graphics modes with an Epson printer. Figure 2 shows an example of a hi-res graphics page printed in the inverse mode. Figure 3 shows the same picture but printed in the emphasized mode and rotated 90 degrees.

I tried the Microbuffer with both Apple Pascal 1.1 and CP/M. In both cases the operating systems recognized the printer as being connected to the system and I was able to print to the printer with no special fixes. The Microbuffer designers utilized the same trick the 80-column video board designers use to fool operating



## MAKE IT **EASY SAVE**



your copies of

Your magazine library is your prime reference source-keep it handy and keep it neat with these strong library shelf boxes. They are made of white corrugated cardboard and are dust resistant. Use them to keep all your magazines orderly yet available for constant reference.

Self-sticking labels are available for the following:

80 Micro Microcomputing

73 Magazine Radio Electronics

inCider

**OST** 

Personal Computing

CO

Desktop Computing Ham Radio

Interface Age

One box (BX1000) is \$2.00, 2-7 boxes (BX1001) are \$1.50 each, and 8 or more boxes (BX1002) are \$1.25 each. Be sure to specify which labels we should send.

Call **TOLL-FREE** for credit card orders: 1-800-258-5473

Or use the order form in this magazine and mail to:

Attn: Book Sales, Peterborough, NH 03458

□SHIPPING AND HANDLING CHARGES \$2.00 per order up to and including a quantity of eight 25¢ for each additional box ordered.




#### The call for authors is out!

Wayne Green Books announces a September 1, 1983 deadline for submitting manuscript proposals for the upcoming publication list. Ideas for book-length manuscripts about any microcomputer system or area of electronics will be considered. In addition to payment and royalties, we offer our distribution channels and the marketing support your book deserves.

Send proposals or requests for a copy of our Writer's Guide to:

Editor, Wayne Green Books Peterborough, NH 03458. Or call toll-free 1-800-343-0728.

## Trapped by the language? They found out in Babel what happens when your language won't do what you want it to.



With AMPER-MAGIC™ there's no need to know machine language to benefit from its power.

To your Applesoft™ programs you can attach, finished machine language routines (referenced by name, not by address) in seconds. No separate BLOADing. And with AMPER-MAGIC commands, you can pass variables back and forth directly, just as with built-in Applesoft commands.

So, name your routine, perform the append procedure, and AMPER-MAGIC takes over — machine language speed where it counts: in your programs. Even your commercial programs. AMPER-MAGIC COMMAND LIBRARIES™ gives you access to hundreds of relocatable machine language routines, including those from magazines and other libraries, and - most notably - those from AMPER-MAGIC itself, which has over fifty routines of its own in two volumes, with more to come.

Only \$75.00 for the original AMPER-MAGIC by Bob Nacon Only \$35.00 for AMPER-MAGIC COMMAND LIBRARY™, Volume 2 Plus shipping. MC and Visa accepted.

## Imper-

See your dealer or contact us.

Anthro-Digital. 103 Bartlett Avenue, Pittsfield, MA 01201 Telephone (413) 448-8278, Telex 467622

"The Company That Interfaces People and Computers" For those of you who would like AMPER-MAGIC routines in your own programs, just ask for Anthro-Digital's free-use policy.

AMPER-MAGIC and AMPER-MAGIC COMMAND LIBRARY™, are trademarks of Anthro-Digital, Inc. Applesoft is a trademark of Apple Computers, Inc.

Also available from Anthro-Digital: Versacalc (several versions), Visicalc Formatting Aids, The Executive Secretary, The Personal Secretary, and Executive Speller, Hebrew II and Hebrew II Plus, S-C Macro Assembler, QuickTrace, Amper-Magic, The Rental Manager, F.A.R.M. accounting packages, The Performance Manager, Omniscan VideoDisc interface, and Flipper. DEALERS INVITED




Figure 2.



Figure 3

systems: They make the software driver in the interface appear to be an Apple serial card.

Well, it has taken me long enough but I am finally getting to the most important feature of the Microbuffer—the buffer. The buffer acts as a storage point for data as it is being sent from the program to your printer. It is not the Apple or the interface that causes your printouts to take forever, but the printer. With the Microbuffer the Apple can dump a full 32K characters (16K on the lower priced version) into the Microbuffer as fast as the Apple can move the data, and the Microbuffer will stack up the data in the buffer while the printer plods along. This frees up the Apple for other tasks and, according to the Microbuffer manual, for a typical hobbyist printer, this could result

in a time saving of nine minutes. (Of course if your listing is longer than 32K characters then the Microbuffer's operation will resemble a typical printer interface when the buffer becomes full.)

#### Conclusion

The Microbuffer II tested out well in the Apple IIe system. The cost of a 16K Microbuffer is \$259 and the 32K Microbuffer is \$299. I believe these prices to be in line with the product you are receiving. Yes, you can probably purchase a parallel interface card for \$160 that will enable you to print text and graphics, but it will not provide data buffering.

If you do a lot of printing the Microbuffer will allow you to unchain your computer from your printer and get on to other projects.

Oliver Holt Amherst, NH

#### Appli-Card

magine for a moment the power of a 4 or 6 megaHertz Z-80 computer board with 64K of high speed RAM, 2K to 8K of ROM, a parallel port, port decoding, an expansion interface on board and CP/M capability. Sounds like a nice system to work with, doesn't it? Think how powerful this computer board would be if it could use another processor for I/O processing, including console printer and disk interfacing. What if the processor was part of a low cost computer with low cost peripherals and lots of hardware and software? Sound like a fantasy or dream?

Dream no more! The Appli-Card, a Z-80 computer board for the Apple II computer, is already here. This single board computer drops into just about any slot of the Apple II and turns it into a CP/M system with almost 64K of RAM. The board is a marvel of power and speed. It makes many S100 systems seem slow in comparison.

The Appli-Card is a complete Z-80 computer on a card. If you were to

#### Epson, OKI, IDS, NEC, Diablo, Qume



#### **ACOUSTIC ENCLOSURES**

- Reduces Noise Up to 90%
  - Heavy Duty Acrylic Cover
- Bottom Feed Capability
- Woodgrain Finish

Micro Printercenter™

Dealer & Ordering Info 800-343-4311


Master Charge and Visa Accepted Shipping & Handling Charges Additional

CAB-TEK, Inc.

Riverside St. Nashua, NH 03062 CIVILIZING COMPUTERS

MPC I \$99 (MX 80) MPC II \$129 (OKI82) MPC III \$179 (83A, MX100) MCP IV \$199 (Daisy Printer)
Power Control & Ventilation \$80 Paper Rack \$30 Bottom Feed Brackets \$30

MPC L SHOWN



PhotoCaster...a new feature packed system to take, process, store, print, send and receive color and blackand-white photos with your Apple II computer.

PC-100 (disk software, I/O board, manual,

PC-101 (above plus Panasonic TV camera, RGB filter accessory) . . . . . . . . . . . . . . . . . \$749.95

Write or call for details

Visa and Mastercard orders accepted. Shipping charges and applicable California sales tax will be added.

Apple II TM Apple Computer, Inc. PhotoCaster TM COMMSOFT, Inc.

(415) 493-2184

COMMESOFT

2452 Embarcadero Way Palo Alto, CA 94303

Circle 305 on Reader Service card

#### THE MOST INNOVATIVE KEY WIZ PERIPHERAL OF 1983

For Apple\* II + , Ace\* (others coming) come with plastic Applesoft Basic Template, Pascal Template and 2 blanks. For TRS-80\* Model III comes with 2 Blank Plastic Templates
Add \$8.00 for Shipping/Handling \$439.00

THE FIRST **USER PROGRAMABLE** KEYBOARD NO SOFTWARE INTERACTION

• Stores up to four (62 Keys) Keyboards that you create yourself with up to 8 characters per key - ie.." then x = "...etc. - Imagine the time saved having your Basic, Pascal or "Calc" commands or even "text" preprogrammed!

• IT MAKES ALL SOFTWARE PROGRAMS USER FRIENDLY. Program your VIP using our preprinted templates as a guide or create your own using blank reverse side of the template and a pencil or marker.



TURN THE POWER "OFF and when you turn it on again . it's still there!

\*\*\*\*\*\* Full 1 Year Warranty \*\*\*\*\*\* 10 DAY TRIAL WITH MONEY BACK GUARANTEE

PROGRAM IT YOURSELF

A. TOUCH PROGRAM KEY
ON VIP to start programming
B. TOUCH DESIRED KEY ON VIP to

be programmed.
C. INPUT UP TO 8 CHARACTERS from

C. INPUT UP TO 8 CHARACTERS from computer keyboard.

D. TOUCH PROGRAM KEY AGAIN to stop programming. THAT'S IT!

E. REPEAT A-D for all 31 keys

F. TOUCH PROGRAM KEY ON VIP and reports the PROGRAM KEY ON VIP and VIP

repeat steps B-E.

repeat steps B-E.

LED exhibits "P" and decimal point indicating that you are programming a key in shifted mode.

H. TOUCH PROGRAM SELECT KEY

LED changes to reflect which 1 of 4 keyboards you're programming.

\* Switch between keyboards at the touch

of a button making all 248 user defined BONUS keys available Reprogram any key anytime to suit your needs, even in the middle of to suit your needs, even in the illinois of the Word Processing or your "CALC" Program

ORDERS ONLY 800-225-0091 INFORMATION 609-693-0002

DEALER INQUIRIES INVITED Apple III is a registered trademark of Apple Computer, Inc. TRS-80 is a registered trademark of Tanc Ace is a registered trademark of Franklin Computer, Inc. Visicalc is a registered trademark of Vis

Aztec Environmental Center 1044 Lacey Road, Forked River, N.J. 08731 THE BIG NAME IN SMALL COMPUTER PERIPHERALS

Creative Computer Peripherals Inc.

change the on-board ROM, add a 5-volt power supply, an RS-232 interface and a disk drive, you would have a full Z-80 computer system. However, you would have to interface the whole thing with expensive peripherals. Personal Computer Products, the maker of Appli-Card, has done this for you by using the Apple II as the I/O processor for their Z-80 computer card. The advantages are simple—the Appli-Card's Z-80 runs CP/M and the user's application program at their full speed, while the Apple II's 6502 handles all of the keyboard, console, disk and peripheral I/O. This scheme allows both processors to run at their full rated speeds because they don't have the same data and address bus or memory space. The two systems communicate via a single parallel port, through which requests and data are passed from one to the other.

The Appli-Card itself is a high

"The advantages are simple—the Appli-Card's Z-80 runs CP/M and the user's application program at their full speed."

quality PC board that can plug into any slot of the Apple II (except slot 0). The board needs only +5 volts from the Apple; but it has the circuitry for decoding the port address from the Apple bus so that the card and the Apple can communicate.

The board also has an expansion interface. Two different extender boards, 64K and 128K RAM versions, have been designed to plug into the Appli-Card's expansion interface. They use special software and the Appli-Card's existing 64K RAM to give the user a RAM disk of either 128K or 192K for Apple DOS, or a RAM disk of 64K or 128K for CP/M.

The use of either RAM extender board allows the Appli-Card to run CP/M Plus and its bank select memory.

The Appli-Card is a great improvement over other Z-80 cards because it runs at two or three times the clock speed of some cards and because the Apple's 6502 handles I/O work. I have the 6 MHz version of the Appli-Card and it is over three times faster than other Z-80 cards that use the Apple's Q3 clock signal to run at about 2 MHz.

Using WordStar has become a pleasure instead of a chore. The WordStar program itself is great, but since it is a disk based system, everything comes to a halt when it has to go to the disk. Disk access is fairly slow because the Z-80 and the 6502 are sharing the workload of reading the disk; the 6502 actually reads the disk and the Z-80 fills the WordStar text buffer. Other Z-80 cards have to share the same data and address buses (very slow), but the Appli-Card allows the two processors to run independently.

While the hardware may be the guts of any system, the software is the brain. And this system has quite a brain! The software support for the Appli-Card is impressive, and the utilities included make using it easy. The Appli-Card uses the Apple II as its I/O processor by loading the computer with a series of software drivers that handle the keyboard, video output and disk I/O. These drivers make the Appli-Card easy to configure because a driver can be altered or installed to meet a particular need.

The most notable capability of the drivers is the Softvideo feature. The Softvideo driver makes the Appli-Card a snap to use with any CP/M software. It allows the software to think it is "talking" to a popular terminal, such as the Televideo 920, and then remaps the Apple's video screen or an 80-column card. The translation allows for 80-column cards with or without inverse video or Soroc 120/140, Televideo 920/950, Hazeltine 1500, VT-52 or Adds Viewpoint terminals. Softvideo also allows for 255-column horizontal scrolling when using the Apple's 40-column



screen, the upper/lowercase entry and display. There is even a mode that allows 70 columns using the Apple's hi-res screen. A program called CONFIGSV allows the user to control the features of the Softvideo driver including configuration for the Apple's 40-column screen, the 70-column hi-res mode, 80-column cards and even external terminals.

The utilities that come with the Appli-Card include the standard CP/M utilities (i.e., PIP, STAT, etc.); COPYFRMT, a disk format and copy program; ADOSXFER, a file transfer program that allows transfer of files between DOS and CP/M; CONFIGSV, the Softvideo configuring program; INSTALL, a program for installing drivers such as Softvideo to the system; and DLDRIVER, a program for downloading new drivers to the Apple. All of these utilities are menu driven and easy to use.

The Appli-Card uses the standard Apple CP/M disk format, and almost all of the software that is sold for Apple CP/M can be used with it. However, since the Appli-Card is a true CP/M system, almost any software downloaded from other CP/M systems can be run on it. There is only one group of software that will not work with the Appli-Card—software modified to take advantage of the hybrid nature of some other Z-80 cards. The Apple version of WordStar, version 3.0, does direct disk access to the Apple disk drives in the hope of speeding up the system. While it does increase the speed somewhat, it

makes this version of WordStar a dedicated program for Apple CP/M only. Version 2.26 of WordStar is the standard CP/M version and works perfectly well with the Appli-Card. Any program that will directly access the Apple II's hardware will not work. However, most programs access the system through CP/M.

The documentation supplied with the Appli-Card has recently been revised and it supplies the user with the basic information required to use the system and its utilities. If more information is required for a particular software project or OEM application, it is available from Personal Computer Products Inc. for a small charge.

Overall, the Appli-Card comes up with exceptional ratings in all categories. Both the hardware and the software are excellent, the documentation is good, and the support is also very good.

The Appli-Card is available from Personal Computer Products Inc., 16776 Bernardo Center Drive, Suite 202, San Diego, CA 92128. Price is \$295 for the 4 megaHertz board. ■

Jay D. Weiss West Hartford, CT

#### Wildcard

In contrast to copy programs on disk, such as Locksmith and Nibbles Away, Wildcard is a firmware peripheral board, with an attached cable, that plugs into any vacant Apple slot except 0 or 6. In general, Wildcard will copy any program that resides completely in the Apple's memory and does not require multiple disk access. Its use requires a 16K memory expansion card, though many of the final backup copies can be run on a 48K machine. I have found no hardware compatability conflicts with other boards co-residing with the Wildcard: parallel printer, modem, 80-column and CP/M.

Wildcard's installation is simple. The only evidence of its presence is the cable, with a push button for the operator's use that must be kept at hand when the board is activated.

#### Copying Process

The first few times, the copy process may seem somewhat involved. First boot a game disk in drive 1. Since some games have an initial graphics display, before the disk accesses the game, it is important to wait for the second and final disk access. When the second display (sample run or instruction screen) appears, press the red button at the cable's end. All screen activity stops. Press return. At that point, the first Wildcard menu appears. It contains the choices: BOOT, CLEAR AND BOOT, RESTART, and MONITOR. Remove the game disk and insert the Wildcard system disk in drive 1. Press B for BOOT.

Menu 2 appears. Its options are: SAVE, LOAD, RESTART, CLEAR AND BOOT, TURNKEY SYSTEMS, UTILITIES, AND OPTIONS. Press 0 for OPTIONS. Since our example involves an arcade

Circle 245 on Reader Service card.



## COMPUTERS & EQUIPMENT

It's Simple. . .

1-800-841-0860

CALL & SAVE MONEY

Ga. & Info 912-377-7120

PRICES
BUY
DIRECT

## TRS-80 EPSON Commodore SAVE MONEY

MODEL III. '588
MODEL IV. 'CALL
COLOR. 'CALL
PORTABLE. 'CALL
Complete line
FRON

OKIDATA
PRINTERS
FROM \*339

AMDEK • COMREX • QUADRAM • CARDCO • MORE.

TP-I DAISY WHEEL PRINTER

TP-I DAISY WHEEL P

PRICES AND PRODUCTS ARE SUBJECT TO CHANGE WITHOUT NOTICE.

#### FREE UPON REQUEST

- DISCOUNT PRICED LIST AND INFORMATION KIT
   COPY OF MFR'S WARRANTY
   WRITE
- MICRO MANAGEMENT SYSTEMS
  TELEMARKET DEPT. NO. 36
  2803 THOMASVILLE RD. E. CAIRO, GA. 31728

game, we select GRAPHICS, ALL (graphics), PRIMARY (HGR), and HIRES. Other options are for all text (usually business programs), text screen, mixed text and graphics, and setting peripheral slots. Return to Menu 2 and select TURNKEY SYSTEMS.

Menu 3 appears. Its three options are AUTOBOOT (48K), RAM AUTOBOOT (64K), and WILDCARD MAIN MENU. We choose the first option. After the system disk loads that program, we're instructed to place a blank disk in drive 1; then, press return. The message CREATING DISK appears on the screen. In about two minutes, the final message BOOT or TURNKEY appears. Press B. The time involved to make a copy is no more than that required by nibble copiers.

#### Wildcard Advantages

What is the advantage of the Wildcard copy over a nibble-copied verson? For one thing, you can make a backup of the Wildcard backup by using any simple copy program (e.g., COPYA on the Apple 3.3 system disk).

Next, it is possible to compress some 48K Wildcard copies so that they can be transferred, using the FID program, to another disk. More than one program can be put on a disk if you can compress the Wildcard version (though that is not always possible).

Finally, you can interrupt a game at a certain level and save it at that level. I found this feature very helpful when I was reviewing a somewhat frustrating game program.

"It allows the user to view and modify the two text screens and hi-res screens and save those modifications."

Rather than going through the early stages of the game repeatedly to reach new levels of difficulty, I saved it at progressively higher levels and resumed play at that higher level.

#### **New Features**

The distributor has recently sent me a new utilities disk that allows the user to attempt compressing the three major binary files, created on the original Wildcard copy, into a single binary file. It also permits a disassembled listing from a given point in a program to be dumped to the screen or the printer. Finally, it allows the user to view and modify the two text screens and hi-res screens and save those modifications.

This review does not cover all the features of the Wildcard. I think it is a worthwhile addition for several reasons. It has features not available on nibble copiers. Where it will compress 48K programs, you can save money on backup disks. Several programs can be put on a single disk rather than requiring a separate disk for each program. It also teaches a great deal about programming and the disk operating system.

What are the drawbacks? First, the casual user will not be able to copy multiple access disks conveniently. Second, because most utilities use only drive 1, there is substantial disk swapping. Finally, there is the documentation. While it is adequate, it is not at the same quality level with the board and the software.

The manual is incomplete. The sometimes skimpy level of detail and the varying levels of writing require too much effort from the reader. This device and its accompanying software have very sophisticated features. However, if a user does not have complete instructions for taking advantage of all those features, they are nearly useless.

By the time this review is published the distributor says there will be three important developments: 1. There will be a more complete, professionally-written manual. 2. There will be another utility disk with very desirable features—two disk drives to produce copies and the selection/options routine will be greatly simplified. 3. There will be a version compatible with both the II Plus and the He. The new version will cost \$10 more. Current owners can send a copy of their original system disk to the distributor, along with \$10, and they will receive the new options.

My final evaluative question is always, "Is the product worth\$139.95?" In this case, I am buying the Wildcard sent to me for review purposes.

Wildcard is available from East Side Software Co., 344 East 63 Street, Suite 14-A, New York, NY 10021. ■

William E. Evans Somerset, NJ

Circle 54 on Reader Service card.

## BTA MODEL 953B EPROM PROGRAMMER - \$359



- Programs 2508, 2758, 2516, 2716, 27C16, 2532, 2732, 2732A, 27C32, 2564, 2764, 27C64, MCM68766, 27128.
- RS-232, 3 line serial interface, Xon/Xoff format, DB-25 I/O connector.
- No personality modules software control EPROM selection.
- Extended diagnostics.
- LED warning indicates power applied to EPROM socket.
- Supports Intel, Motorola, and Intel 8086 data formats as well as HEX data
- Automatic baud rate selection.
- Textool zero insertion force socket.
- Available CP/M software.
- Model 953A, programs most 24 pin EPROMS.

Price - \$269.00


#### **NEW FOR APPLE II AND IIe**

# ANALUS LED CALISTD ANALUS LED CALISTED ANALUS LED

## MAKES BACK-UP COPIES OF PROTECTED SOFTWARE QUICKLY, EASILY, WITH JUST A PUSH OF A BUTTON.

New software locking schemes have rendered even the latest generation of copy programs virtually unusable. Locksmith™, Nibbles Away™ and other "Nibble copiers" require complicated parameter settings, much patience and great effort to use. More often than not, the results are disappointing. WILD-CARD is different. Rather than copying disks track by track, WILDCARD ignores the disk and any copy protection encrypted on it. Instead, WILDCARD

Now you can make back-up copies of protected software with the push of a button.



Software is not copy protected. System requirements: Apple II Plus with 64K and DOS 3.3 or Apple I/le. Franklin Ace also supported.
\*Wildcard does not operate with

\*Wildcard does not operate with CP/M® or other microprocessor based software.

#### **FEATURES**

- □ Hardware copying device... push button operation.
- □ Copies 48K memory resident software, most 64K software.
- No programming experience or parameters necessary.
- □ Backs up DOS 3.2 and DOS 3.3 disks.
- □ Creates DOS 3.3 unprotected and autobooting disks.
- □ WILDCARD lives in any slot. Undetectable by software.
- □ Produces autobooting disk in 2 minutes.
- □ Copies are DOS 3.3 compatible.
- □ Copies become accessible for alterations.
- □ Simple, easy-to-use software included.

### WILDCARD *Utility Disk 1* also included, featuring:

- ☐ Automatic program compression and BRUN file maker.
- Multiple programs can be placed on the same disk.
- □ Recreates basic files to load and save.
- ☐ Files can be placed on a hard disk...and more.

#### WILDCARD

\$139.95

Order direct from East Side Software Co., 344 E. 63 St., Suite 14-A, New York City 10021, 212-355-2860. Please include \$3.00 for shipping and handling. Orders outside continental U.S. please add \$10.00 for shipping and handling. Mail and phone orders may be charged to MasterCard and VISA. N.Y. State residents add sales tax. Dealer inquiries welcome.

IMPORTANT NOTICE: The WILDCARD is offered for the purpose of enabling you to make archival copies only. Under the Copyright Law you, as the owner of a copy of a computer program, are entitled to make a new copy for archival purposes only and the WILDCARD will enable you to do so. The WILDCARD is offered for no other purpose and you are not permitted to utilize it for any other use, other than that specified.

Apple and the Apple logo are registered trademarks of Apple Computer, Inc.—CP/M—trademark of Digital Research, Inc. Locksmith-trademark of Omega Microwave, Inc. Nibbles Away—trademark of Computer: applications.



## Index to Advertisers

Reade	er Service Page No.	Reader	Service	Page No.	Reade	er Service Page No.
93	Abacus Associates 209	53 E	lectronic Specialists .	128	226	Omega Microware 126
	Access Unlimited	459 E	Iliam Associates	196		Orange Computer Inc 205
83	Actuarial Micro Software122	314 E	rnest Lawrence Group	137		Orange Micro Inc
441	Actuarial Micro Software196	479 E	xecutive Peripheral Sys	stems204		Orange Micro Inc
168	Add Master	320 F	ast Louie's Discount			Orange Micro Inc
43	Aero-Comp	Α	pple Software	157		Orange Plus
1	Alcor Systems CII	318 F	astrack Computer Prod	lucts 121		Pacific Exchanges 109, 66
325	Aldershot's		iberbilt			Penguin Software
478	Algol Technology Inc 202		liptrack Learning Syste			Personal Computer Products 179
	Amdek Corporation 3		ranklin Computer Corp			Prometheus Products Inc5
	American Data Cable Inc 97		I & E Computronics			Quadram Corporation
	Amkey Inc		I & W Computer System			Quadram Corporation 202, 204
	Amkey Inc		ligh Order Micro Electro			Quinsept Inc
	Anthro-Digital Software		ligh Technology Softwa			RCI Marketing198
	Apple Computer		loward Sams Inc			RH Electronics
	Appleware Inc		luman Systems Dynam			RH Electronics
	Applitek Inc		luntington Computing			R.G.B. Designs
	Atlantic Software		Cider Shelf Boxes			Rainbow Computing Inc 196
	Avant-Garde Creations		Cider Subscriptions			Reader's Digest Service Inc 197
. 9993	Avant-Garde Creations		Moving			Rising Sun Software
	Avant-Garde Creations		nmac			S-C Software Corporation 193
0.000.00	Bay Technical Associates Inc 176		nstant Software			SSM Microcomputer Products 65
1/9	Beagle Brothers Microsoft101		nteractive Structures In			SSM Microcomputer Inc
	Bottom Line		nnovative Data			
	Broderick & Associates 129		ntra-Computer			Selectone Corporation206 Sensible Software22, 73, 183
1 11	Business Computer		vers Specialties DR Microdevices Inc			Single Source Solution196
	of Peterborough		ade Computer			Single Source Solution
	Bytes & Pieces		(ane Computing			Sir Tech146
77677	C & C Software		Censington Microware			Smith Micro Software51
	CE Software		JK Enterprises			Software Support
	CMA Micro Computer		ast Electronics			Software Unlimited
	Calendar		eading Edge Products			Solutions Inc
	Calsoft144		eading Edge Products			Sophisticated Software 197
1	Checkmate		earning Well			Southern Center for Research
	Columbia Software		egend Industries			Innovations
	Compco Industries Inc 209		ewis Video Production		60	Southwind Computer Sales 151
	Compukit		ocus Systems			Space-Time Associates
	Compulink Corporation 204		Madwest Software			Spinnaker Software 196
	Computer Entrepreneur Publ. Co 63		Mannesmann Talley		67	Stellation Two210
	Computer Outlet 162, 163		Mechanix Illustrated		82	Strictly Software
	Compuware	356	Иеда-Byte	76	8	Sun Research
	Comsoft		Mehrtens Financial Dat			Sweet Micro Systems 46, 47
	Corona Data Systems 16, 17		Micro Design			Synergistic Solutions202
	Crawford Data Systems159		Micro Grip Ltd		10	Synetix Micro Products 108
	Creative Computers 173	245 1	Micro Management Sys	tems 175	467	TSK Electronic Corp 209
	Data-Mail	55 1	Micro Mountain	7	466	Tab Book Inc 206, 208
36	Datamost IncCIII	102	Micro Mystique	66		Tebbs Techniques 89
68	Davka Corporation		Micro Program Design .			Telemax, Inc
386	Day & Night Computers 123		Micro Program Design .		480	Third Millennium Engineering
35	Decision Support Software 85		Micro Security Systems		300 00 massar	Corp
449	Desktop Computer Software 197		Micro-Sci			Timecor
367	Digital Images78		Microtek	the second of the second second second		Transtar
0.000	Diversified Soft Research 86		Midwest Software Asso			Transtar
0.000000	Don't Ask Software57		N-Squared Computing.			VR Data33
B (2000)	Doss Industries		NEC Information System			Voice Machine Communication 199
40000000000	Double Gold Software 61		Nanos Cards Systems .			Voice Machine Communication 209
	Dynatech Microsoftware Inc 198		Navic			Vulcan Software
	ESP Computer Resource	96	Nibble	18/		Wayne Green Books 181, 208, 188, 56
	East Coast Software 169		Nibble Notch			Winchendon Group
	East Side Software Company 177		Nikrom Technical Prod			XPS Inc
183	Eco-Tech Inc	85	OHM Electronics	109	400	ZIYAD Inc



## Don't Pick Just Any Card

# Pick the APPLI-CARD™ and APPLI-DISC™ combination and be a Sure Winner!

If you have an Apple® computer, we can deal you a once-in-a-lifetime hand that just can't be beat.

Now you can plug our APPLI-CARD into your Apple and have total CP/M capability. Adding the APPLI-DISC you'll have the potential to speed overall program execution by greater than 10 times while

increasing your data storage by more than 30%.

We give you a choice of either a 64K or 128K ram extender. Add this to the APPLI-CARD's existing 64K and you have a 128K or 192K APPLI-DISC. Eliminate the need for an expensive add-on disk drive and end up with a faster system with more storage and more memory for a lot less money!

We've dealt you an unbeatable combination. Now it's up to you to call and cash in on a great deal. Ask about our 8088 Card, another innovative product from PCPI.

4 MHz 64K APPLI-CARD w/APPLI-DISC Software \$295
4 MHz 64K APPLI-CARD w/ 64K Ram Extender / APPLI-DISC Software \$395
6 MHz 64K APPLI-CARD w/APPLI-DISC Software \$375
6 MHz 64K APPLI-CARD w/ 64K Ram Extender / APPLI-DISC Software \$495



#### THE COPROCESSING CO.

16776 Bernardo Center Drive San Diego, CA 92128 [619] 485-8411

APPLI-CARD and APPLI-DISC are trademarks of PCP 2-80 is a registered trademark of Zliog, Inc. CPIM is a registered trademark of Digita-Research, Ir WordStar is a registered trademark of Micropro, Ibi dBase 11 is a registered trademark of Aunton Tate.

#### **Book Reviews**

#### Screen Writer II Made Easy

by Judy Mandell

PO Box 7063 Charlottesville, VA 22906 Softcover, \$5.95

ave you ever been impressed by a program's power but at the same time terribly frustrated by your inability to harness that power? On-Line Systems' Screen Writer II word processor is a perfect example of this. Loaded with features and selling for a reasonable price, Screen Writer is one of the most difficult Apple word processors to master. Part of the blame can be foisted on the manual provided by On-Line Systems. Beginning users need something more elementary. At first glance Screen Writer II Made Easy looks like the way to fill this void.

The author, who plays the part of "I," tells the reader, "you," about the Screen Writer II features needed by "most users most of the time." She does this in 18 lessons. The first 14 lessons cover basic skills like saving files and editing while the final four lessons illustrate the production of form letters. When you consider that the entire book encompasses just five 8½-by-11 sheets of paper it becomes obvious that there is little room for detail.

The brevity of *Screen Writer II Made Easy* creates several problems. Readers will gain instant gratification but little in the way of comprehensive understanding. If you want to fully utilize Screen Writer II you'll still have to pay your dues. This book only delays the inevitable.

A second flaw stems from the book's grade school style writing. The poor grammar would be easy to overlook if the contents were more substantive. An example of this patronizing style is the author's statement, "To print a letter on individual sheets of stationery, you must first remove the computer paper from your printer."

Screen Writer II Made Easy is a

well-intentioned book attempting to meet the widely acknowledged need for better documentation. Unfortunately the amateurish presentation and low informational value make it a dubious purchase.

Timothy Daniel Oxford, OH

The Apple Connection: An Introduction to the Techniques and Principles of Apple Computer Interfacing.

by James W. Coffron SYBEX Inc. 2344 Sixth St. Berkeley, CA 94710 Softcover, \$12.95

So what can you do with your Apple? You've had it for some months now, have learned a little Basic, and you're no longer afraid to tinker a bit with the insides. You've found that keeping up an electronic checkbook is too much paperwork, while that educational game for six-year-olds costs \$60.

A computer systems engineer wrote this book to challenge you to hook up your Apple to the outside world and perform some useful functions, such as detect burglars who would try to steal your glorified typewriter. The book's aim is to give the novice "all the essential information for interfacing and controlling external devices," such as around your home. The come-on is just what the computer store salesperson said—maybe you can save some money by monitoring your furnace or something!

We learn that an Apple is a good machine to attempt this on because the necessary electrical signals are readily accessible. What holds people back is, as usual, the software—writing a program or designing a logic circuit to do the job of massaging these signals.

Here is where the book is especially useful for novices, as it employs only Basic commands such as PEEK and "If you're just curious as to how your computer might control your house, this book is a good beginning."

POKE instead of the more common, rapid and difficult machine language routines. The schematics give only the outline of the logic and do not detail how to solder or wire-wrap. If you buy the I/O boards recommended in the text you can get through most of the book without any kit building.

The author's wordy repetition, especially in the passive tense, will annoy readers beyond the beginner's stage. He takes 74 pages to explain how to write a simple Basic program to turn on some light-emitting diodes. The novice, on the other hand, doesn't get enough details to finish anything practical. Coffron gives most of the theory, but wanders off just when we reach the meaty parts.

In the end it's not clear how practical this gadgetry really is. The home security application developed in chapter 5 is just silly. Once you buy all those switches and string all that wire, you find that leaving your computer on all the time exposes it to power surges coming through the giant antenna you have constructed! It would be simpler to use the gameport paddle connector if you need a cheap burglar alarm or digital thermometer, but Coffron doesn't even mention this standard Apple conversion.

In order to really control your house, you'll need a clock in your Apple, and then the potential to interrupt your Apple when you're using it. None of these are discussed in the book.

The denominator in the equations on page 185 should be 255, not 256. A glossary does explain some of the electronics and computer jargon used. The reading is high school level.

If you're just curious as to how your computer might control your house, this book is a good beginning. You already know how it controls your life.

Eric Eldred Derry, NH

## inder BOOK SHELF







THE APPLE CONNECTION—by James W. Coffron. Connect your Apple to household appliances for greater control. With this book you will learn about elementary intertroi. With this book you will learn about elementary interfacing and about BASIC programming, including input output techniques and devices, building real systems, and even analog to digital and digital to analog conversion. All programs are written in BASIC and no prior electronic knowledge is required. BK1262 \$12.95

MICROBOOK: DATA BASE MANAGEMENT FOR THE APPLE II—by Ted Lewis. This book provides you with an affordable data base management system for your Apaffordable data base management system for your Apple II. These programs turn your Apple II into a combination filing cabinet, information gathering/retrieval system and data processing engine. Written in Pascal, the programs simulate a library. Information is maintained and broken down into books, chapters and pages and index to pages. Photographs of the Apple II screen are abundant, and they show you step-by-step the effect of each of your entries. Microbook can be used for almost any application involving the storage and retrieval of information. BK1261 \$19.95

THE CP/M HANDBOOK (with MP/M)—by Rodnay Zaks. A complete guide and reference handbook for CP/M—the industry standard in operating systems. Step-by-step instruction for everything from turning on the system and inserting the diskette to correct user discipline and remedial action for problem situations. This also includes a complete discussion of all versions of CP/M up to and including 2.2, MP/M and CDOS. BK1187 \$14.95.\*

MASTERING CP/M-by Alan R. Miller For advanced MASTERING CP/M—by Alan R. Miller For advanced CP/M users or systems programmers who want maximum use of the CP/M operating system, this book takes up where the CP/M handbook leaves off. It will give you an in-depth understanding of the CP/M modules such as CCP (Console Command Processor), BIOS (Basic Input/Output System), and BDOS (Basic Disk Operating System). It explains the incorporation of additional peripherals to the system, console I/O, the use of the file control block and much more. It also includes a library of useful macros and a comprehensive set of appendices. BK1263 \$15.95

SOME COMMON BASIC PROGRAMS, APPLE II EDITION—By Lon Poole et al. A powerful collection of financial, statistical, home management and mathematics programs—76 in all. Each program is presented with BASIC source code, operating instructions and descriptions. If you're a beginning programmer you can learn from this book what well designed and documented programs look like. BK1232 \$14.99

THE CUSTOM APPLE AND OTHER MYSTERIES-by Winifred Hofacker and Ekkehard Floegel. This is *the* guide to customizing Apple software and hardware, published by the folks at IJG. It contains such hands-on inlished by the folks at IJG. It contains such hands-on in-formation such as: data acquisition and control applica-tions, Programming the 6522 Internal timer, Construct-ing the 6522 I/O board, An Eprom Burner for the Apple Computer, An Eprom/RAM board, The Apple Slot Re-peater, and much, much more. BK1246 \$24.95.

APPLE GRAPHICS AND ARCADE GAME DESIGN-by APPLE GRAPHICS AND ARCADE GAME DESIGN—by Jeffrey Stanton The only book available that explains how to design arcade games from start to finish through the use of text, flow charts and working examples. Learn how to speed up your graphics, and the theory of how to design a playable game. This book requires a solid foundation in BASIC programming on the Apple II. BK1259 \$19.95

THE VISICALC BOOK—APPLE EDITION—by Donald H. Beil. If you are presently using Visi-Calc on your Apple II or want to learn more about its expanded uses, this book is for you. It will show you how to build a model, enter your data, and begin to explore all of your "what if" questions about any aspect of your business. There are also a large number of practice problems included in this book to help you become a skilled user. BK1268 \$14.95

THE APPLE II USER'S GUIDE—By Lon Poole, Martin McNiff, and Steven Cook This guide is the key to unlocking the full power of your Apple II or Apple II Plus. Topics include: "Applesoft and Integer BASIC Plus. Topics include: "Applesoft and Integer BASIC Programming"—especially how to make the best use of Apple's sound. color and graphics capabilities. "Machine Level Programming." "Hardware Features"—which covers the disk drive and printer, and "Advanced Programming"—describing high resolution graphics techniques and other advanced applications. Well organized and easy to use. BK1220 \$16.95


APPLE BASIC FOR BUSINESS: for the Apple II—by Alan J. Parker and John Stewart. Unlike most introductory BASIC books, this book uses files extensively. It is written specifically for the Apple II microcomputer with DOS Version 3.2. All programs presented are compatible with DOS Version 3.3. With the emphasis on problem-solving, the focus of this book is the point at which problem elements meet language capabilities. BK1247 \$15.95

ASSEMBLY LANGUAGE PROGRAMMING FOR THE APPLE II—by Robert Mottolz. This comprehensive, easy to understand introduction provides solid easy to understand introduction provides solid groundwork for getting started in assembly language programming on the Apple II. Many subroutines writ-ten in assembly language are provided, and most ex-planations are shown with equivalent examples in BASIC. There's an excellent section on hexadecimal arithmetic included, as well as appendices for further study, BK1249 \$12.95

APPLE MACHINE LANGUAGE—by Don Inman and Kurt Inman. APPLE MACHINE LANGUAGE builds upon your previous knowledge of BASIC, and teaches you the machine language in small, easy, completely illustrated steps. Following this guide, you will be able to write machine language programs directly, using the Apple System Monitor. Each new program is thoroughly presented in functional blocks, with sketches of how each step will actually appear on the video screen. Soon you will be entering and executing your own machine language programs, with predictable results! BK1248 \$14.95

THE BOOK OF APPLE SOFTWARE—edited by Jeffrey Stanton, Robert P. Wells, Ph.D., and Sandra Rochowansky. Are you bewildered by the thousands of Apple II programs on the market? Here is the advice you ple II programs on the market? Here is the advice you need, with descriptions, ratings, and evaluations of over 500 of the most popular programs for the Apple II. You'll find reviews of business, education, game, and utility programs, and advice on hardware options and software vendors. BK1265 \$19.95.

THE SELECTRIC INTERFACE—by George Young. You need the quality print that a daisy wheel printer provides but the thought of buying one makes your wallet wilt. SELECTRICTM INTERFACE, a step-by-step guide to interfacing an IBM Selectric I/O Writer to your microcomputer, will give you that quality at a fraction of the price. George Young, co-author of Kilobaud Microcomputing magazine's popular "Kilobaud Klassroom" series, offers a low-cost alternative to buying a daisy wheel printer. SELECTRIC INTERFACE includes: step-step instructions, tips on purchasing a used Selectric, information on various Selectric models, including the 2740, 2980, and Dura 1041, driver software for Z80, 8080, and 6502 chips, tips on interfacing techniques. With SELECTRIC INTERFACE and some background in electronics, you can have a high-quality, lowground in electronics, you can have a high-quality, low-cost, letter-quality printer. Petals not included. BK7388 (125 pages) \$12.97



MOSTLY BASIC: APPLICATIONS FOR YOUR APPLE II, MOSTLY BASIC: APPLICATIONS FOR YOUR APPLE II, BOOK 1—by Howard Berenbon. This book provides you with 28 ready-to-use. BASIC language programs which have been completely tested and debugged for use on your Apple II. Includes a telephone dialer, digital stop watch, spelling test, a house buying guide, a gas mileage calculator, and many others useful to businessmen, hobbyists, scientists, and computer enthusiasts. BK1251 \$12.95

MOSTLY BASIC: APPLICATIONS FOR YOUR APPLE II, BOOK 2—by Howard Berenbon. A second gold mine of fascinating BASIC programs, including two dungeons that test your math and history abilities and another one that's strictly for fun, eleven household programs, a monthly savings plan and six more on money or investment, two that test your level of ESP, and more—32 in all! Excellent for beginning or advanced computerists. BK1252 St.1295 puterists. BK1252 \$12.95

KIDS AND THE APPLE-by Edward H. Carlson. Whether you are a kid, a parent, or a teacher, this book is something unique. It starts with the bare bones introduction to programming, leads quickly to more interesting programs, and gives anyone who uses it a complete knowledge of Applesoft BASIC. Lively illustrations, notes to parents and teachers and questions for the reader or a prinched throughout the hose instructions, notes to parents and teachers and questions for the reader are sprinkled throughout the book. While this guide is aimed at 8–16 year olds, adults will find it equally attractive as a beginning book for use the Apple personal computer! BK1253 \$19.95

#### For Toll Free Ordering Call 1-800-258-5473

\*Use the order card in this magazine or itemize your order on a separate piece of paper and mail to inCider Book Department • Peterborough NH 03458. Be sure to include check or detailed credit card information. No C.O.D. orders accepted. All orders add \$1.50 for the first book, \$1.00 each additional book for U.S. and foreign surface. \$10.00 per book foreign airmail. Please allow 4-6 weeks for delivery. Questions regarding your order? Please write to Customer Service at the above address.

#### Software Reviews

#### **Computer Gin Rummy**

Any gin rummy fanatics out there? For those evenings when you can't find anyone to play, Computer Gin Rummy makes an ideal opponent. All games are played in solitaire fashion with the Apple as your opponent.

For those with only a passing familiarity with gin rummy, a brief rundown of the rules seems in order. Each player holds ten cards in his/her hand. The idea is to form runs of three or more cards, either all the same number (e.g., three kings) or three consecutive cards of the same suit (e.g., four, five, six of hearts). If all the cards in your hand are complete runs (also referred to as melds), you have a gin and win the hand. A gin scores 25 points plus those points in the opponent's hand that are not part of a meld.

You can also win by "knocking." If the points for all cards in your hand that are not part of a meld add up to ten or less, you may knock. The opponent then has the opportunity to play off any of the cards in your hand that have not been melded. For example, suppose your hand includes a run from the eight of hearts to the jack of hearts. If your opponent has either the queen or seven of hearts, they may be played on your hand, thus reducing his/her point count. After this is completed, if your points are fewer than your opponent's, you score the difference between the two hands. If the opponent has fewer points, he/she scores the difference plus a bonus of 25 points.

Computer Gin Rummy also offers two variations of gin—knock and one-meld. In knock, you may knock at any time during the game, whether you have fewer than ten points or not. There are no layoffs at the end (as in gin above). The score is the difference between the unmelded points in the two hands. If you have a rummy—all cards melded—an additional 25 points is scored. If you knock and your opponent has fewer points, he/she scores the difference plus ten bonus points.

One-meld is played to a rummy only; all cards must be part of a meld.

The winner receives the total of all cards held in his/her hand plus 25 bonus points.

#### **Special Features**

Cards are displayed on the hi-res screen; the Apple's cards are covered at all times and yours are face up. The number of cards remaining in the deck and those in the discard pile are always shown. When it is your turn, you first take the card from the top of the deck (D command) or the card your opponent discarded (U for upcard). You may then either discard by pressing a letter for the card's position in your hand (A-K), knock or gin by pressing W for win, or rearrange the cards in your hand (R). You may rearrange your cards as often as you like during your turn.

All play is directed from the keyboard. If you make a mistake and discard the wrong card, the program gives you three seconds to change your mind—a nice feature. Until you become used to the keyboard play, this will come in very handy. You may also toggle the sound off or on. Personally, I find the sound of the cards being rearranged rather cute.

#### **Evaluation**

Computer Gin Rummy is undoubtedly the quickest opponent I have ever played—computer or human. No long, tedious waits here! It plays an above average game and gives you a real run for your money. You may find, as I did, that rearranging cards with key presses and discarding cards in the same fashion is distracting. In many cases, fear of throwing the wrong card by mistake made me forget which discards the Apple drew. In this way, the Apple picks up an additional edge.

I discovered a small bug in the program's hand evaluation routine. In a hand of one-meld I held two five-card runs (four to eight of clubs and four to eight of diamonds). No matter how many times I tried, the program insisted that I was not a winner. Since the rules specifically state that five-card runs are acceptable, perhaps the error was caused by the fact that the runs were identical but in different suits.

Otherwise, I find the program superb. Everything considered, if you enjoy gin (the card game, that is), you're sure to enjoy Computer Gin Rummy.

Computer Gin Rummy is sold for \$29.95 by DataMost, 9748 Cozycroft Avenue, Chatsworth, CA 91311. ■

Steven Schwartz Pittsburgh, PA

#### Ice Demons

An idle hour spent skating on a frozen pond seems like a pleasant way to spend an afternoon—still more pleasant if, as you skate, you encounter packets of money lying unattended on the ice.

But remember the old saying: "There's no free lunch." Suppose, as you reach down to retrieve the cold cash, that sneaking up behind you is a powerful demon poised to tear you limb from limb. Don't look now, but...

That's the premise of Ice Demons, an arcade game from Morningstar. As the program begins you are given the option of playing solo, in a two player team or against a human player, competing to see who can defeat the greatest number of monsters and win the most treasure. You are in control of one of two adventurers, Tom or Ray. Using a game paddle, you can make your adventurer skate around the high-resolution graphics screen, snatching treasures and firing arrows at attacking demons.

And what of the title players, the Ice Demons? They are a race of monsters that live under the ice, breaking through to devour the occasional adventurer foolish enough to skate past their lairs. Mere contact with these creatures is instantly fatal; but the clever hero, pressing rapidly on his paddle button, can defeat the detestable horde by barraging them with arrows. Of course, they will be coming from all sides, shooting arrows of their own, paralyzing you, leaving you helpless as they close in. The moral: Keep moving!


Some demons are decidedly more

# Let us know 8 weeks in advance so that you won't miss a single issue of inCider. Attach old label where indicated and print new address in space provided. Also include your mailing label whenever you write concerning your subscription. It helps us serve you promptly. Write to:

Subscription Department PO Box 911 Farmingdale, NY 11737

		ription one additions	, , ,
	☐ Payment enclose	ed 🗆 Bill Me	
	anada and Mexico \$27.9 aly US funds, drawn on		Foreign Surface \$44.97 one year
	If you has	ve no label handy, print Ol	LD address here.
	Name		
,	Address		
3EI	City	State	Zip
AFFIX LABEI		print new address	s here:
ΕX	Name		
AF	Address		
	City	State	Zip

# This Publication is available in Microform.



# **University Microfilms International**

tor		(name of publication)
Name		
Institution	3	
Street		
City		
State	Zip	

# When it has to be there NOW, the TELE-PORTER™ data transfer program expresses it Apple™ to Apple™

ELE-PORTER

How to work harder, smarter and faster with less effort: turn the telecommunications data transfer work over to TELE-PORTER™ and your

Apple ™ computer! If you need to send individual DOS 3.3 disk files or even entire 5-inch diskettes (including Apple Pascal, CP/M, DOS 3.3, and SOS diskettes) from one Apple computer to

another, you need TELE-PORTER! No matter what operating system you use, the TELE-PORTER program provides a speedy, ver-

satile, moneysaving way to send and receive data using your Apple computer, modem, and phone. You can even send and receive data simultaneously in both directions an exclusive feature of the TELE-PORTER program that can save up to 40% of your telephone time!

Start with one menu, select what you want sent and received, from where to where, and let the TELE-PORTER program do the rest of the work automatically — even while you're asleep and the phone rates are low. Now you can get full use out of your modem and your data with this new program from Sensible Software.

- Send individual DOS 3.3 disk files or send the entire disk at once. Only the sectors actually used on DOS 3.3 disks are sent to save on transmission time.
- Get automatic data compression to save transmission time and money. Data is automatically restored after transmission.
- Both parties can "chat" during file transmission.

- Get sophisticated CRC error checking (even on messages) to automatically detect and correct errors caused by noisy phone lines.
- Enjoy the flexibility of unattended, late-night transmissions. No clock card is needed.

 Only one copy of the TELE-PORTER diskette is needed to send data. Other features include a graphic progress display, support up to 2400 baud, wildcard selection of file names, and diagnostics for checking connections. You also get support for a wide variety of communication cards, the ability to read the directory at the other computer with a "Remote Cataloa"

And there's still more! Compare the TELE-PORTER to any other data transfer program and see how much more you or your business can accomplish for less.

The TELE-PORTER program is available for only \$79.95 at your local computer store. Or by mail (please add \$1.25 for shipping). Visa, Mastercard, COD

and checks welcome. For more information or to order:




6619 Perham Dr. West Bloomfield, MI 48033 (313) 399-8877

command, and on-line help when you need iteven while sending

data

Requirements: Apple II,™ //e or /// (in emulation mode) computer with 48K and one or more

Apple, Apple II, Apple //e, Apple ///, Apple Pascal, DOS 3.3, and Apple SOS are registered trademarks of Apple Computer, Inc.; CP/M is a registered trademark of Digital Research Corporation



dangerous than others. One group, the Widowmakers, will make a sudden leap at your adventurer, giving you barely enough time to react. Another group, the Willowisps, are seemingly impervious to the arrows that fly right through them. The Fireball comes after you, hurtling out of nowhere. And the High Master... well, that's better experienced than described. The more dangerous and difficult it is to kill a demon, of course, the more points you win.

Ice Demons is moderately difficult to master. The most important task is learning how to press the paddle button fast enough to shoot a barrage of arrows; holding it in is the command that makes your hero skate. It is more than a little frustrating to find yourself skating into the arms of a demon when what you really want to do is fire arrows at him. Once you have this basic technique mastered, you can develop some of the other skills suggested in the documentation: catching arrows, playing possum in hopes that a demon will pass right over you, and "nosing," which is using an arrowhead feature of the hero shape to block monsters emerging from their holes and to shield vourself.

You begin the contest with five lives. The game is finished when you've been killed for the fifth time. After each game the program gives you the opportunity to record your score, letting you see if progress is being made. The high scores of teams and of two player competitions are also displayed.

Youngsters as well as adults should enjoy making the heroes skate around the screen as they shoot arrows and dodge monsters at the simplest levels of skill. Arcade game enthusiasts will find challenge in breaking through to higher levels of play.

Visually, the game begins with a fine hi-res graphics display and a display of the various shapes representing the adventurers in the simulation. The theme of Bach's Toccata in D minor sets an appropriately threatening mood.

This is a game that offers far more than you encounter on the first play. The world of the Ice Demons is worth repeated visits.

Ice Demons is manufactured by Morningstar, 39 Florence St., San Francisco, CA 94133. The game is designed for any 48K Apple II or II Plus with 3.3 DOS. The suggested price is \$29.95. ■

Brian J. Murphy Fairfield, CT

# Zargs

nce again, the Earth is threatened by hordes of aliens from outer space. This time they're from the region around the Crab Nebula. The mighty Zarg warship, in Earth's orbit, must be completed if you are to repel the alien menace. Before the Zarg mastership construction can be completed, four interstellar battleships must be launched and docked with the Zarg superstructure. It is

your job, as battleship commander, to fly the needed ships and dock them with the Zarg mastership. The world is depending on you!

Zargs has four stages of play; each stage increases in difficulty as the player moves up the levels. The object in the first three levels is to successfully fly four of your ships through a variety of obstacles and dock them with the orbiting mastership. Only after successfully docking four of your ships does the game progress to the fourth stage—the stage in which the alien attack begins.

The game begins with an arsenal of five ships. Since four ships must be docked before you can move to the top level of play, there is not much room for error. In level one you must launch your ship and fly through an obstacle course of other aircraft, deadly clouds and hot air balloons. At level two the hazards move in horizontal rows across the screen, with just enough room to slip your ship between as they pass. Contact with any of the objects will cause the immediate destruction of your craft.

Points are awarded for each row of obstacles passed and an orbit bonus of 250 points begins counting down as soon as you launch. The quicker you attain orbit the more bonus points you receive. Fortunately, the hazards in level one move slowly; getting into orbit is accomplished without much difficulty. The trick is to get there as quickly as possible.

Flying your ship to the orbit window automatically moves you into level two. This time the hazards are moving faster—in vertical rows up and down the screen. Again, you must launch your ship and fly to another orbit window, avoiding the space debris and alien craft.

In level two extra points can be earned by shooting down alien space craft. If you earn enough points you will be awarded an extra ship. Go for it! It takes four ships to complete the mastership and you begin the game with only five.

You may stay at level two, earning extra points, until an alarm sounds to warn you that your weapon will soon become inoperative. When you hear

# APPLE...MEET THE OPERATOR

# THE PRICE ON THE BOX

If you're sold on telecomputing but hung up on the price, check out THE OPERATOR. For just \$159.95 complete, you'll find no other modem that gives you crisper Apple communications.

And you don't have to be a technical wizard to get started. THE OPERATOR includes all the sophisticated technology on a single circuit board. No external box. No need for expensive add-ons. THE OPERATOR is ready to plug into any communications system, worldwide, the day she arrives.

This modem comes with complete documentation even a beginner can understand, plus start-up software programs (on disk), so you don't have to worry about added expenses or frustrating delays.

# SPECIAL INTRODUCTORY OFFER

Order THE OPERATOR today and be our guest for 60 minutes on T-I-M-E-C-O-R's™ international communications network via GTE Telenet.

Name\_ Company\_ FOR FASTER Address SERVICE State \_\_\_\_ ZIP\_ City\_

Phone ( □ Dealer ☐ Business Computer\_

☐ Check enclosed (\$159.95\*) ☐ Send more information \*Mass. residents add 5 %sales tax. Shipping & handling included for continental U.S.

YES. I need THE OPERATOR™ Rush her to me today!

T•I•M•E•C•O•R™

Four Longfellow Place, P.O. Box 8928, Boston, MA 02114 IC-2

**HARDWARE • DOCUMENTATION** START-UP PROGRAMS (ON DISK)

# — FEATURES -

110/300 baud • Full & Half Duplex Auto Answer w/Disconnect Rotary, Touch-Tone,™ Key Set Compatible Totally Self-Contained (No RS-232 Required) Single Modem Chip Reliability Interfaces with Most Communications Packages

**CALL TOLL FREE** 

MasterCard and VISA only


 $T \cdot I \cdot M \cdot E \cdot C \cdot O \cdot R$ 

REACHING PEOPLE THROUGH TECHNOLOGY

The International Modem Exchange Corporation

Four Longfellow Place, P.O. Box 8928, Boston, MA 02114 VOICE: (617) 720-4090 MODEM: (617) 720-3600

Iuly 1983 Cider 185



the alarm it's time to fly to the second launch window and prepare for docking with the Zarg ship. If you succeed in piloting your ship to the launch window without being clobbered by fast moving debris and alien craft, you get the chance to try your hand at deep space docking.

Level four requires a steady eye and good digital (as in finger, not electronic) coordination. In the vacuum of space with no weight or friction the laws of inertia make themselves known. A body in motion tends to stay in motion until acted upon by

an outside force. If you're good (or lucky), that outside force won't contact the mastership at any point other than the docking port. Contact anywhere other than a docking port will destroy your ship, and you will find yourself back at level one with one ship less than when you started.

At the third level any motion applied to your ship will continue in the same direction until cancelled by an equal and opposite force. This, in my opinion, is the best part of the game. The action is very smooth and the docking procedure is a fair challenge.

It's too bad levels one and two don't offer the same degree of challenge and creativity.

This game is written in the Gra-Forth language. With the exception of the docking level of play and the transformation of the mastership, the graphics of this game are rather hohum. This game does not do the capabilities of GraForth justice.

After finally docking four ships with the Zarg mastership, the super-structure transforms itself into earth's only hope to defeat the aliens. As soon as the Zarg has completed its transformation, the aliens begin their attack. The battle continues until the Zarg is destroyed (most probable) or until the aliens surrender (not likely).

At the beginning of the battle you are given a protection rating based on your total points from levels one, two and three. Each time you are hit by an attacking alien your protection is lowered, and each time you hit an alien your protection rating increases. Your fire power is limited to four weapons, each pointing to the cardinal directions of the screen. Because the huge mastership is not maneuverable, quick action and reflexes are required to hit the alien craft as they fly past.

With the exception of the docking sequences in level three, this game lacks creativity. All of the action is

Circle 82 on Reader Service card. Apple Does It. Shouldn't You? Find out why the experts shop Strictly Soft Ware: prices, service, support, selection, and delivery. Write for our Yes! Please rush me your catalog of free software catalog (Apple ] Apple [ ] IBM-PC software. or IBM). Address Strictly Soft Ware State\_ Post Office Box 338 Granville, Ohio 43023 Strictly Phone Orders: 800-848-5253. ] I am interested in large-volume purchases Catalog requests, technical for my company. assistance, Ohio orders: Please enclose \$2.50 for mailing to foreign 614-587-2938. countries. IC Apple is a trademark of Apple Computer, Inc.



Get Machine Language speeds for your Apple Games, Sorts, Utilities, Home programs, Number Crunching, and virtually everything else you program . . . Without having to program in Machine Language.

Typical speed improvements for your programs will range between 2 and 25 times faster than Applesoft! MacroSoft is even faster than Compiler-generated programs! Up to 10 times faster.

ASSEMBLER, which just happens to be the best Apple Assembler on the market. When you buy MacroSoft + THE ASSEMBLER you get a 100+ page User Guide for THE ASSEMBLER and a 50+ page User Guide for MacroSoft.

MacroSoft and THE ASSEMBLER are an unbeatable team! For a limited time, you can get both for \$99.95. That's a saving of \$20.00 over the individual purchase prices.



PROGRAM PERFORMANCE (relative to Applesoft)

MacroSoft is *not* a compiler. It is an Applesoft-like language that works with THE ASSEMBLER by Micro-SPARC to let you write programs that are converted directly into stand-alone Machine Language programs.

And MacroSoft adds a lot of programming goodies that were left out of Applesoft. Features like: HSCRN, HFIND, IF-THEN-ELSE, REPEAT-UNTIL, WHILE-WHILEN, BUTTON, SOUND, PAUSE and more will make your life and your programming a whole lot simpler ... and much much faster.

We're betting that once you've tried MACROSOFT and THE ASSEMBLER you won't be satisfied with anything less ... ever again.

Incidentally MacroSoft uses THE

MACROSOFT and THE ASSEMBLER are available from your local Apple dealer. If he does not yet stock them, add \$1.50 shipping/handling and send your order to Micro-SPARC Inc., Systems Division,

P.O. Box 639, Lincoln, MA 01773. (617) 259-9710. (MA resident add 5% sales tax). We accept Visa and Mastercard.

MacroSoft requires an Apple II with Applesoft in ROM or an Apple II Plus with 48K memory, a disk, DOS 3.3, and THE ASSEMBLER.

Apple is a registered trademark of Apple Computer Co.





micro-sparc, inc.

making the complex . . . simple

P.O. Box 639 Lincoln, Mass. 01773 systems division

played from the keyboard and the speed of the action is so slow that only the beginning game player will be challenged.

Zargs is available from Insoft Inc., 10175 SW Barber Blvd., Suite 202B, Portland, OR 97219. Price is \$34.95.■


Richard Brown Oakland, CA

# **Evolution**

In Evolution, you begin as an amoeba and try to rise up the evolutionary ladder to become—ta-dah—that supreme being, a human. To accomplish this feat, you are given five lives. You must successfully perform a different task in each of six scenarios. If you complete these without losing your lives, you're awarded a bonus life and treated to a special

animated intermission show. You then return to the amoeba state, but at a higher level of difficulty.

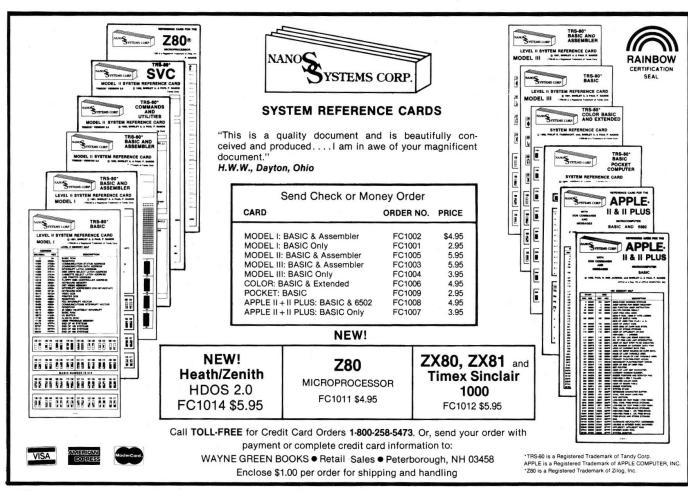
Play is controlled with a joystick or



from the keyboard. The keys or button have different effects depending upon the scenario. As an amoeba, you must consume all of the DNA strands scattered about the screen while avoiding contact with spores, microbes and antibodies. Movement is allowed in any direction. Pressing the space bar (or paddle button) creates a temporary shield around the amoeba.

In scene two, you are a tadpole (looks more like a frog to me) trying to catch flies. You are positioned at the bottom of a pond and can only move from side to side. To catch the flies and avoid the fish that are attempting to eat you, the space bar (paddle button) is used to make you jump.

If you catch your quota of flies, you're ready for scene three. Here you are a rat that must burrow through dirt in search of cheese. Snakes, however, follow through the



tunnels created and try to eat you. As a defensive measure, you may use the space bar (button) to drop a pile of dung, which, for reasons unknown to this reviewer, is lethal to the snakes. Your goal for this scenario is to collect five pieces of cheese.

In the fourth scene, you are a beaver intent on building a dam. To do so, you must fetch five sticks from the right side of the screen and add them to the dam on the left. But menacing alligators want to make a snack of you!

In scene five, you are a gorilla attempting to protect a hoard of oranges from a band of thieving monkeys. Knock five monkeys off the platform overhead (by hitting them with coconuts) and you advance to the final scenario.

As a human in the sixth state, you must dispatch ten mutants with a hand laser. Be careful. If you miss, the laser fire bounces off the sides of the screen like a billiard shot. Also, the mutants resent being shot at and occasionally fire back.

Standard arcade features have been included in Evolution: freeze play, toggle sound off/on, change from keyboard to joystick (and vice versa) and retention of the ten top scores. As an added attraction, a demo mode displays the action in the various scenarios and shows what's in store for you.

Play may be initiated at either a beginner, intermediate or expert level. Beginners start at level 1, intermediates at level 7, and experts at level 13. The same scenarios described above are used for the three modes, but at greater levels of difficulty.

The graphics and music are exceptional in Evolution, although the music is a little loud. A press of the S key, however, stops the music without affecting the regular game sounds. All in all, if this game gets the advertising and press it deserves, it should be a real winner. Even if it doesn't, buy it anyway. Evolution may be frustrating at times, but it's a lot of fun and shows off the Apple at its best.

Evolution is sold by Sydney Development Corporation, 129-444

Camino Del Rio South, San Diego, CA 92108. It costs \$39.95. ■

Steven Schwartz Pittsburgh, PA

# Kaleido-Sound

Aleido-Sound is truly a product for the video age. A fun addition to Passport Designs' more practical music systems and programs, Kaleido-Sound provides programs that react to the frequencies of music and produce kaleidoscopic designs on a color monitor.

# System Requirements

Kaleido-Sound requires a 48K Apple II Plus, a disk drive with controller, a color monitor or television with rf modulator and a sound source. It is compatible with the Apple IIe, according to Passport Designs. The sound source can be either your stereo system or a tape player/recorder. Passport Designs provides the cable you need to connect the sound source to the Apple II cassette port.

The single disk comes with a twopage card of excellent instructions. After reading them, I was able to set up and begin running the first program within five minutes. This is an advantage if you are planning to use Kaleido-Sound for party entertainment. While the operating instructions note that the display might sometimes "freeze" and give instructions (press the space bar and check the connections) for correcting the problem, this did not occur while I was using Kaleido-Sound. Later, however, I used the freeze capacity of the space bar to hold the picture on the screen for photographs.

# Themes

There are five different themes or types of pattern. You can easily change the colors and response time of each. To change the response time, you use the directional arrows. The number keys change the colors according to the tables shown on the instruction cards.

The first two themes are low-resol-

ution graphics—a mirrored pattern and a hexagonal pattern of rectangles. Each of these uses ten colors and provides a beautiful show.

The other three themes are highresolution graphics and are limited to five colors. They are differing patterns of moving dots (fireworks, mirrored kaleidescope and bubble kaleidoscope) which respond to different frequencies by placing the colors in different positions on the screen. I found these less appealing than the low-resolution graphics which resembled more closely the pattern of a kaleidoscope.

# Music

Because the program reacts to the frequencies of the music, I experimented with several different types of recordings. A violin and piano duet produced a sparse reaction—not impressive at all—due to the narrow range of sound input. An orchestral piece by Beethoven produced a more complete series of images, and a recording of one of Bach's Brandenburg Concerti produced a magnificent display when using the shortest response time, due to its many interwoven sound patterns.

Rock music, with a steady background beat and multiple instruments also produced a full multicolored pattern. The most important factor in producing a full pattern is to have input consisting of a variety of sound frequencies. This is true for both low- and high-resolution graphics patterns. However, if you are used to very loud rock music, you will need to be extremely careful. Excessive volume levels may damage the cassette input circuit as it accepts only a 1-volt (peak to peak) signal. There is an advantage to this. If you are using Kaleido-Sound as a conversation piece, your guests will actually be able to hear the conversation!

Kaleido-Sound is a system that is designed to be used purely for fun, and as such, it's a great success. For those of us who are used to the constant visual images of the video age, listening to Gershwin while watching kaleidoscope patterns in shades of blue can provide a relaxing alternative to the evening news. And the use

of multiple bright color patterns could be used to animate a party.

Kaleido-Sound has a retail price of \$39.95 and is published by Passport Designs Inc., 116 North Cabrillo Highway, Half Moon Bay, CA 94019.■

> Janet Meizel Davis, CA

# The Graphics Magician

ere is a graphics development program for the Apple that provides five editors to allow complete shape animation. You can manipulate up to 32 objects. Included in this package is a hi-res picture/object builder suitable for any video artist or game designer. This design tool lets you develop software for the commercial market. The single disk

is accompanied by a 32-page manual and revisional supplement.

I bought The Graphics Magician with the hope that it would help me develop computer assisted instructional programs for my seventh grade geography classes. I would judge my computer expertise to be a five on a scale of one to ten, so judge my comments accordingly.

First among the five editor routines is the Shape Editor. This routine lets you develop seven shapes, all similar in form, at one time. By toggling bits, the shapes may be shifted slightly to create sequential forms such as walking feet, wiggling antennae, fluttering wings, and more.

This process is by no means easy because you must consider many variables prior to the final compiling of the shape table. Colors change as dots are shifted horizontally. Toggling the bit to either high or low changes the color combination.

A two pixel wide border must be designed around the shape to prevent erasure of the background. Each shape must be adjusted in its 1 through 7 position and still maintain a 255 byte maximum storage size.

The Graphics Magician provides for full menu control in all editor modes. In this case, the Shape Editor's A command allows you to test your shape definition in its animated form while you control the speed with your paddle.

The Path Editor is *nifty!* Upon my first attempt to run a completed shape across its path, I saw my fluttering butterfly follow its predetermined trail. There are eight different directions for plotting a path. You may also control the shape to hesitate along its screen journey. The path sequence has three possible destinations: repeating the path, ending with the shape erased or ending with the shape held on the screen. You

Circle 43 on Reader Service card

# APPLE-COMPATIBLE DISK DRIVES

For Your Apple II

**Drive......\$279 Controller....\$89** 

Drive Cable Free With Purchase of Drive

\*These are Apple-compatible disk drives and interface cards and are plug-compatible and identical in function to Apple II equipment. Switch selectable 13 or 16 sector boot.

# 15 DAY FREE TRIAL SIX MONTHS WARRANTY

Add \$4.00 per drive for shipping in Cont. US. UPS COD charge \$1.50. Apple II is a trademark of Apple Computer Inc.

### **ORDER NOW!**

Write or call. Toll free lines are for ORDERS ONLY! If you need technical information or service call 214/337-4346. We accept VISA/MASTERCARD and COD orders by phone. COD orders will be cash, certified check or money order only. If you order by mail allow 2 weeks for personal checks to clear. Texas residents add 5% tax. All stock items are shipped within 24 hours. We do not charge your credit card until the day we ship.

# CALL TOLL FREE

(800) 824-7888, Operator 24

California dial (800) 852-7777, Operator 24, Alaska & Hawaii dial (800) 824-7919, Operator 24.

TOLL FREE LINES FOR ORDERS ONLY Technical information & service call (214) 337-4346

# **AEROCOMP**

Redbird Airport, Bldg. 8 P.O. Box 24829 Dallas, TX 75224

# Sales Opportunity

# A few select territories available

Join the direct-sales force of a fast growing company involved in the microcomputer industry. Sales include our wide selection of books, six periodicals, and software. We are looking for a nonsmoker with a good sales background and a basic understanding of microcomputers. An excellent career awaits the person who wants to be "on his own."

It will be your responsibility to become familiar with all makes of computers and their sales outlets, amateur radio and electronics stores, book stores, and other outlets for our products in your territory. We will also add other lines as they become available.

Arrangements are being made to coordinate efforts with some other firms in the area. We offer an excellent growth potential with a highly motivated young corporation. If you (or someone you know) are interested in the opportunities available at Wayne Green Inc., please submit your background in detail, including sales experience, recent work history, knowledge of the microcomputing industry, educational background and references, to:

Sales Manager Wayne Green Inc. Peterborough, NH 03458

All replies will be acknowledged immediately and held in the strictest confidence.



WAYNE GREEN, INC. (C-07) Pine St. Peterborough, N.H. 03458 may also create several small paths, combine them, or switch from one to another.

When you first place the Magician into your disk drive, you'll want to preview the excellent demonstration of a marching alphabet, a multitude of moving shapes and high quality graphically composed pictures. This was my first experience at seeing my Apple display such vivid colors and sharp lines in a picture.

Later, using the Picture/Object Editor, you'll discover that your artistic talents are limited only by your haste to try out a new idea. Your joystick or paddles will become paint brushes of varying sizes. With a flick of the wrist you swirl your brush on a palette of 100 brilliant hues and start creating. This particular editor is easy to use, and is itself worth the price of the package.

But wait—there's more! A Super Shape Editor is included. This routine allows you internal control of color and scale with your shapes. Like the Picture Editor's feature, the Super Shape Editor has a data compacting feature that puts more on a disk. A binary file transfer utility permits you to transfer files from one disk to another while giving you the starting address and length of each file. That little utility is worth its weight in gold by itself.

Penguin Software (830 4th Ave., Geneva, IL 60134) is to be commended for allowing the owner to freely copy this disk for backup purposes. Each disk is labeled with a registration number which may be filed with the manufacturer. Purchase price is \$59.95. Penguin also permits an author to publish software that utilizes The Graphics Magician for only the cost of proper credit. An update service for revised editions is also available to the purchaser.

You can tell Î like The Graphics Magician. However, a fair evaluation should show both the strengths and weaknesses. In my estimation, the final Animation Editor of this program is a test of frustration. This is due to the lack of specific directions and examples.

My self-rating of computer expertise fell to a rank two after glancing

at the manual that clearly states "...easy to use for the beginning programmer...." There are no sample run examples to guide the user through the shoals.

Perhaps software manufacturers will someday gather together to set a standard based upon agreed definition for terms such as beginner or most advanced. This excellent program would be improved by documentation based upon computer expertise.


As it is, The Graphics Magician has given me more than my money's worth in new things to learn about developing hi-res graphics with my computer.

Bob Blaske Hobe Sound, FL

Editors note: Penguin Software has recently released a new version of the Graphics Magician that includes a new manual. According to Penguin, the new version has simplified editing procedures.

# Money Munchers

A re you ready for another maze game? Well, take your standard Pac-Man-type game, remove the power pellets, create a random maze at each level, replace the dots with dollar signs and the ghosts with three new types of monsters, and you're left with Money Munchers.



The object of the game is to amass as many dollars as possible while avoiding contact with the monsters. The monsters are indestructible; and if one touches you, you're dead.

You begin each game with a little man that you guide through the maze with a joystick or with one of two possible key groupings on your Apple keyboard. As each maze is successfully cleared, you are awarded an additional man. If, however, you fail to clear the initial maze, the game ends. In all cases, the game is over when you run out of men.

Each of the monsters has its own special characteristics. In the first maze, you encounter the money munchers who resemble robotic pliers. The goal of the money munchers is to eat the dollar signs before you reach them. They are not particularly interested in catching you; they move blindly through the maze in search of dollars.

In the second maze, spiders are added. The spiders guard the dollars; after you have cleared most of the maze, they home in on small groups of dollars and make them very difficult to capture.

In the fourth and succeeding mazes, snakes join the money munchers and spiders. The snakes do not care about dollars. They want to eliminate you! Since you have no defenses or weapons, your only recourse is to move faster than the monsters. The game responds well to the keyboard controls. Most of the men will be captured in the maze's blind alleys or when surrounded by two or more of the monsters. Beyond the fourth maze, difficulty is not increased by adding more or faster monsters. The program simply generates more difficult mazes with more dead ends.

Like most current games, Money Munchers lets you freeze the action at any time. At the start of each new maze, you are treated to a brief rendition of "We're in the Money." Each time you are captured by a monster, you'll hear a musical version of a childhood taunt (nyah, nyah, nyah, nyah, nyah). It's cute at first, but it wears thin very quickly. Also, I don't

know how they did it, but Money Munchers is the loudest game I've ever played. Thankfully, the sound toggle works well.

The graphics are well done. The various monsters are realistic and show much fine detail. The display switches to a low-resolution kaleidoscope while each new maze is being created. The program occasionally prints a message of encouragement if you are doing well.

Technically, it's a good game. But is it fun? Yes...in the early mazes. Much of the fun involves striving for and obtaining higher scores. Once the snakes appear though, it's generally all downhill. It takes several lives to complete most mazes at this point unless you are very lucky. In addition, practice doesn't seem to help much. After an afternoon of play, any score above a certain level seemed to be more a matter of luck than skill.

game to be more frustrating than fun.
Money Munchers is distributed by
Datamost, 9748 Cozycroft Ave.,
Chatsworth, CA 91311. Price is
\$29.95.■

In the final analysis, I found the

Steven Schwartz Pittsburgh, PA

# **DataFax**

Some programs are so easy to use that hardly any documentation is needed; but you face limits in what you can do. Others have a fat manual that you must dip into even to get started; but once you've learned the system, it becomes second nature. DataFax, a database program from Link Systems, is definitely in the latter category.

After booting up DataFax it is wise to immediately back up the master disk. It took me three tries before I successfully created a back-up disk that would work. When I finally was able to back up one disk, I tried for a second with no success. This might indicate a need to check out my drive speed and/or alignment, as the DataFax back-up routine verifies the back-up disk after copying.

At any rate, I had no trouble creating data disks. It is hard to get an idea of how much can fit on one disk. The manual, however, indicates that if you tend to fill them up, you are using too small a storage system. Why not go to a hard disk! This little hint precedes a section on how to split a full database onto two or more disks. The method seems somewhat clumsy, but it could be worse. After all, if you do go out and buy a hard disk, the same data files can be put back together on it.

DataFax stores data in "folders" that are filed under one or more keywords, which you may choose as you go along. These keywords are automatically alphabetized, or in the case of dates in the MM/DD/YY format, put in chronological order. This is important later on, when doing searches through the folders.

Screen editing is well thought out, with control keys that move the cursor word by word, up, down and sideways, tab over to the next tab stop (every five spaces), delete or add a line (with buffer to remember the last line deleted, in case you want to retrieve it), add or delete a character, delete to end of screen, or mark a keyword. If you don't like the set of control keys given, you may decide to change them to match other software, such as your favorite word processor. The reference card contains the default set of editor keys, with space for you to write in your changes.

Searches come in two flavors: scan and examine. Scan mode comes up with a list of first lines of records containing the keywords, which can then be examined and edited. Examine mode brings up the first page of the first folder, then successive folders, one at a time.

DataFax offers a variety of ways to search. As mentioned before, the keywords are put in order as they are chosen; you may search for a range of keywords, such as all those beginning with C, all folders entered between 4/10/83 and 4/20/83, or all those with keywords having the word CAT in them—even in the middle of the keyword. You may also use the Boolean

AND and OR operators, with parentheses, to find any of a combination of keywords. When one search is completed and you want to find only a subset of that group, a special keyword, LAST, can be used with other keywords, so that a search may be successively refined with a minimum of extra typing.

The same search facility can be used to select folders to be printed, with an option to review each folder on the screen before deciding to print it. This option also allows for printing single sheets of paper as opposed to form feed printing. And everything I've just said is applicable for deleting folders.

Printing does not have to include the whole folder; options exist to choose which lines will be printed, how many pages of each folder to print, whether page and folder separators and blank lines are to be printed, and how many blank lines are to be printed between pages and folders. The keywords may be printed, if desired, to the right of the folder printouts.

I had a brief chance to try out DataFax on an 80-column system. That's really the way to go! The pages are still 40-column, but on the right side there is the list of keywords for that folder. With 40 columns, going between the current folder and its list of keywords requires extra keystrokes; you can't see them both at once.

The use of templates is discussed and discouraged. It wastes time and space, because the template needs to be stored with each folder that uses it. If a search is to be done only for authors, prefixing their names with an identifier, such as A., is suggested, using those names then as keywords.

Sorting of any subset is possible as well. Two keyword ranges are needed, one for the group to be selected and the other for a range whose order is important. The example given is SORT TOYOTA OR CHEVETTE BY 1978... 1982, where the result would be a set of folders of those cars in order by year.

There are many hints and suggestions about using DataFax more efficiently. Even now, as I scan through the manual I discover new applications. It reminds me of the year or two I took to find all the idiosyncrasies of my word processor!

The different levels of menus (and DataFax is completely menu-driven) are confusing. The Command Tree is a diagram included as part of the reference card and is best ignored until you know enough not to be scared by its complexity. It took me a while to anticipate just what the screen will look like after any command.

Inputting the data is the most time consuming part of the process. Between saving one folder and starting a new one, there is an interval of disk spinning (both master and data disks) that may take five seconds or more—long enough to be irritating to the impatient, but still generally quite fast. Both the folder and the keywords associated with it must be saved to disk

each time. This does allow for fast access, later, however.

Multiple pages require a bit more disk spinning. You need to call for another menu, and then DataFax stores page 1 and goes on to the next page. This is time consuming and, in general, is not recommended. When examining folders, only the first page will come up. The second page must be loaded again through the page menu.

DataFax uses Pascal. The user need not know anything about the language, but the program is very fussy about peripherals. Slot 0 must have a language card or a 16K RAM card. The disk controller card must be in slot 6 (although drives in slots 4 and 5 may be used). Slot 3 must contain either an 80-column card or nothing. A printer interface card is optional for slot 1 and a telecommunications card or modem is optional for slot 2. The tutorial advises

removing any 80-column card for the purposes of learning the system, although it can make use of the larger display. Once you are within those specifications, you may begin.

DataFax is versatile, it searches quickly, and it is well documented. Its biggest plus is the versatility of searches. In the office it could fill a multitude of needs: cataloging for inventory or suppliers, researching, or mailing a list with individual information files. Also, it could be used for project organization or for anything where a diverse set of information must be linked together.

DataFax is produced by Link Systems, 1640 19th St., Santa Monica, CA 90504. The suggested retail price for the Apple II, II Plus and IIe format is \$199; for the Apple III format, \$249. ■

Tobi Hoffman Ashland, MA

Circle 213 on Reader Service card.

# **ES-CAPE** will set your creativity free!

ES-CAPE will help you develop, enter, and modify Applesoft programs. Even if you are only copying a program from a magazine, ES-CAPE will help you do it three times faster!

Visualize this: by pressing just a key or two, you can...

- See the disk catalog, select a program, and load it into memory.
- Browse through the program a screen or a line at a time
- Edit lines using powerful commands like the word processors have: insert, delete, truncate, overtype, scan to beginning or end or to a particular character, and more.
- See the values of the variables used by your Applesoft program as it ran.
- Save the modified program. ES-CAPE remembers the file name for you!

ES-CAPE is easy to learn and use!

- Well-written User Manual guides you through the learning process.
- Handy Quick Reference Card reminds you of all features and commands.
- Built-in help screens and menus refresh your memory. You don't have to memorize anything!
- The disk is NOT protected! You can put ES-CAPE on every disk you own, and make as many backup copies as you need.

ES-CAPE will speed up and simplify your Applesoft programming!

- Choose a starting value and step size for automatic line numbering.
- Swiftly find all references to a given variable, line number, or any other sequence of characters.
- Quickly and automatically scan your program for any sequence of characters and replace them with a new spelling.
- Enter commonly used words or phrases with a single keystroke. A full set of pre-defined macros is provided, which you may modify as you wish.
- Display a DOS Command Menu with a single keystroke. A second keystroke selects CATALOG, LOAD, SAVE, and other common DOS commands. You can easily manage a disk-full of programs!

**ES-CAPE** is available now at many fine computer stores, or directly from S-C Software Corporation. The price is only \$60.

S-C SOFTWARE CORPORATION 2331 Gus Thomasson, Suite 125 Dallas, TX 75228 (214) 324-2050

Professional Apple Software Since 1978

Visa, MasterCard, American Express, COD accepted

Apple is a trademark of Apple Computer Inc.



Apple DOS Software	
Accent Graphic Solutions	\$121.88
Applied Software Technology Versa Form	
Versa Form/HD	\$379.88
Artsci Magic Window Magic Mailer Magic Words Magic Pkg. Combo Magic Window II	\$61.88 \$61.88 \$176.88
<b>Broderbund</b> Payroll. Receivables	\$301.88 \$301.88
Context The Connector	. \$142.88
Continental Software	
Home Accountant	\$64.88
CPA #1-GL	\$194.88 \$194.88
CPA #2-AR CPA #3-AP CPA #4-Payroll	\$194.88
CPA #4-Payroll	\$376.88
Cybertronics Karel the Robot	\$188.88
Dakin 5	
Programming Aid	\$74.88
Budget Planner Business Bookkeeping.	. \$119.88
Datamost R.E.LP	\$105.88
Write-On	\$105.88
Personal Ledger	\$105.88 \$105.88
Market Technician Property Manager.	. \$227.88
Datasoft	
BASIC Compiler	
Denver Software	
Pascal Tutor	
Pascal Programmer	
Don't Ask S.A.M. Mouth.	
Eagle Money Decisions	
Hayden Software	44
Pie Writer	\$120.88 \$120.88
DC Hayes Terminal Program	\$82.88
Insoft	
TransForth II	\$64.88
GraForth II	\$64.88
GraphMagic	\$75.88
Prism Mathe/Graph Magic	\$24.88
IUS	. •
Pro EasyWriter	\$138.88
Pro EasyMailer	\$120.88
EasyWriter/Mailer	

Datadex	\$120.00
Datadex/HD	
TellStar II	. \$68.88
Kensingtom	
Format II	\$120.88
Link Systems Dataflex	\$158.00
Datalink	. \$83.88
Datalink	\$153.88
Link Video.	\$49.88
Link Disk.	
1.11/	
LJK Letter Perfect	\$120 BB
Data Perfect	
Edit 6502	. \$89.88
Lotus	
Executive Briefing	\$156.88
Microcom	
Microcom Microterminal	\$72.88
	4
Micro Lab	04ET 00
Invoice Factory	\$157.88
Merger	\$120.88
VisiBlend	\$46.88
VisiFactory	\$64.88
Asset Manager. Data Factory 5.0	\$157.88
Wall Streeter	\$231.88
Payroll Manager	\$231.88
Microsoft	
Applesoft Compiler	\$138.88
Time Manager	\$120.88
Multi-Plan (Apple DOS)	\$213.88
Minne Conne	
Micro-Sparc TeleText	\$68.88
Muse	
Data Plot	\$46.88
Address Book	\$83.88
Super Text Pro	. \$82.88
Super Text Home	\$101.88
PBL	
Personal Investment	\$116.88
Penguin	
Complete Graphics	. \$61.88
Special Effects	\$38.88
Graphics Magic	
Fonts/Characters	524.88
Sierra/On-Line	
ScreenWriter II	
Dictionary	
Pro Combo Pak	\$68.98 \$68.88
LISA Educational	. \$98.88
E.P.F. IV	. \$68.88
General Manager	\$179.88
Silicon Valley	
Word Handler	\$163.88
Dictionary	\$102.88
List Handler	\$75.88
SOF/SYS	
Exec. Secretary	\$194.88
Exec. Speller	\$64.88
Softech	
	\$472.88
UCSD P-system	
BASIC & RunTime	\$176.88
BASIC & RunTime	\$176.88
UCSD P-system BASIC & RunTime Xenofile Softeach	\$176.88

Software Publishing	
PFS: Report	
PFS:File	
PFS: Graph	\$101.88
STC	
Pro Time & Billing	6204.00
Reading Development	\$138.88
Apartment Manager	\$301.88
Inventory	\$213.88
IFO	\$157.88
The Creator	\$157.88
Southoostorn	
Southeastern Data Capture	687 00
Data Capture 80.	
Bala Gapiare Go	410.00
Southwestern	
Speed Star	
Correspondent	\$53.88
ASCII Express	\$105.88
P Term Pro	
Financial Mng	
Stoneware	
D.B. Master	\$178.88
D.B. Master Pak #1	. \$82.88
D.B. Master (HD)	\$378.88
D.B. Master Pak #2	\$82.88
Electronic Price Sheet	
Graphics Process	\$150.88
Sublogic	
Graphics Combo	\$98.88
Systems Plus	
General Ledger	\$287.88
GL/AP/AR	\$626.88
GL/AP/AR GL/AP/AR/Invent	\$780.88
A Section 1997	
T & F Software	
PMP 2000	\$171.88
Secure-a-rext	\$46.00
Terrapin	
Terrapin LOGO	\$287.88
T.M.Q. Software	
File Fax	\$119.88
The Cax	. • 1 1 1 1 1 1 1 1
VisiCorp	
Desktop Plan	\$211.88
VisiPlot	
VisiTrend/Plot	
VisiDex VisiTerm	. \$90.88
VisiCalc 3.3	\$211.88
VisiFile	\$211.88
Business Forcasting Model	
Wine and Oint	
Winner's Circle	. \$53.88
Disk Encryption	. 553.88
Apple CP/M®	
I	
Software	
(Requires Z80 Softcard)	
Ashton-Tate	
dBase II (Z80)	\$529.88
FPL(Z80)	
CommSoft	
Roots/M (Z80)	. \$154.88
CommShare	
Target Calc(Z80)	\$47.88
Master Planner(Z80)	. \$251.88
Application Pkg(Z80)	\$47.88
Planner Calc Pkg(Z80)	
Thatmor Dayor Ag(EDO)/Thirming	
Digital Marketing	. \$691.88

Digital Research	
CBASIC	\$121.88
CB-80	\$380.88
Speed Programming	\$158.88
DJR Associates	
FMS-80 (Z80)	. \$689.88
FMS-81 (Z80)	\$288.88
Fox & Geller	
Quick Code (Z83)	
Datii (280)	404.00
MicroPro	
WordStar (Z80)	
SpellStar (Z80)	\$180.88
MailMerge (Z80)	\$109.88
DataStar (Z80)	. \$210.88
SuperSort (Z80)	. \$180.88
WS Customization	\$346.88
WordStar/MailMerge	
Word/Spell Star	\$448.88
	8. 0
MicroSoft FORTRAN-80 (Z80)	\$155.00
A.L.D.S (Z80)	\$103.88
BASIC-80 Compiler (Z80,	\$303.88
COBOL-80 (Z80)	\$565.88
COBOL-80 (Z80)	\$195.88
M-Sort 80 (Z80)	\$155.88
Multi-Plan (Z80)	
Peachtree Ser es 9	# 1 E
Peachtext (Z80)	\$350.88
Proo reader (Z80)	\$214.88
PeachCalc (Z80)	\$265.88
Telecommunications (780)	\$265.88
PeackPak 9 (Z80)	\$349.88
Series 40	
GL (Z80)	
AP (Z80)	\$282.88
Inventory (Z80)	\$282.88
Payables (Z80)	. \$282.88
PeachPak 40 (Z80)	. \$350.88
Series 80	*202.00
GL (Z80) AP (Z80) AR (Z80)	\$282.88
AR (Z80)	\$282.88
Inventory (Z80)	\$282.88
Payables (Z80)	
PeachPak 80 (Z80)	\$213.88
Blacks Dic. (Z80)	\$112.88
Spelling Proof (Z80)	\$112.88
Prompt Doc Manual Maker (Z80)	\$194 RR
	. 0154.00
Quality Software	
GBS (Z80)	\$492.88
Quic-N-Easi Products	
Quic-N-Easi AG (Z80)	\$210.88
Quic-N-Easi PRO (Z80)	\$278.88
Select	
Select WP (Z80)	\$377.88
Teach/M (Z80)	
SuperCalc (780)	\$220.00
SuperCalc (Z80)	
	7.55.65
Southwestern	
Z-Term (Z80)	\$124.88
Z-Term PRO (280)	\$121.88
Taurus	
CP+ (Z80)	. \$121.88
	2 10 10

# HIGH TECHNOLOGY AT AFFORDABLE PRICES

MILFORD, NH 03055-0423 □ TELEPHONE (603) 881-9855

# **Star Micronics GEMINI-10**



# \$339.88 UPS DELIVERED

- 100 characters per second, bi-directional, logic-seeking, w/2.2K buffer 5 fonts, w/italics, double width, emphasis & proportional spacing Subscripts, superscripts, underlining, backspace, emphasis & double strike

- 120 x 144 dots/inch hi-res graphics, 6 x 6 block graphics

# Silver Reed **EXP-550**



# \$719.88 UPS DELIVERED

- True letter-quality with Diablo code compatability
- 16 characters per second, 132 columns, bi-directional
- Subscripts, superscripts, underlining, backspace,
- Parallel interface standard

### **PRINTERS**

C. Itoh



C. Itoh Prowriter	\$399.88
w/RS-232C	\$609.88
C. Itoh Prowriter 2	\$734.88
w/RS-232C	
C.Itoh F-10 Starwriter, 40 cps	
Parallel or RS-232C	
C Itoh F-10 Printmaster, 55 cp	
Parallel or RS-232C	
E-10 Series Tractor	

D	ia	b	lo				
Di	ab	10	620	,	,		

Diablo 620	\$1029.88
Diablo 630	\$1969.88
Diablo 630 Tractor	\$289.88

MX-80		SCALL
MX-80 F/T		
MX-100		 SCALL
Com-Riter (Letter Qua	lity)	
Parallel or RS-232C		 SCALL
ins		

\$1079.88

above w/graphics \$1139	3.88
above w/sheetfeed \$1249	9.88
above w/4-color\$1539	9.88
IDS Prism 132 \$1229	9.88
above w/graphics \$1309	9.88
above w/sheetfeed\$1419	9.88
above w/4-color\$1699	9.88
IDC Missonriam	4 00

#### **Mannesmann-Tally**



1411 1	00 L.	• • •	 	and the same of	
NE					
NEC	3530		 	\$17	759.88
NEC	7730			\$23	399.88

# **PRINTERS**

Microline 82A	\$419.88
82A Okigraph ROM	\$49.88
82A Tractor	. \$59.88
82A Roll Paper Holder	. \$49.88
Microline 83A	\$679.88
83A Okigraph ROM	
Apple Okigraph II	
Microline 84 w/graphics & tra	
Parallel, 200 cps	\$1024.88
Microline 92	



Microline	93		. \$884.88

Qume						
Qume Sprint	1	14		\$1	539	.88

#### **Smith-Corona** \$519.88

# Star Micronics



\$339.88 \$499.88 Gemini 10 Gemini 15

# **PRINTERS**

# Printer Interfaces

PKASO "Smart" Interfaces Print/graphic interface for Apple & Franklin centronics parallel output. Specify C.Itoh, Centronics, Epson, IDS\*, NEC or Okidata printers.

PKASO card & cable \$139.88 *IDS Color card & cable \$159.88	
Parallel Card w/cable \$89.88	

# **Orange Micro**

Grappler + .							49	.88
Bufferboard	(16K	()	٠.			\$1	49	.8

2-way Printer Switch			
Parallel or RS-232C .			
Trace Soundtrap			
8K Microfazer			
64K Microfazer			
128K Microfazer		4	S319.88

**CALL FOR PRICES** on Cannon, Centronics, Panasonic, Ricoh, Silver Reed, & others

### MONITORS

# USI

USI PI-4 (9 amber).				\$159.88	
Amdek					
300G (12" green)			Ī	\$149.88	
300A (12" amber)				\$159.88	
Color I (Comp.)					
Co or II (Hi-res R .B)				\$649.88	
Color III (RGB)					
Apple RGB Interface.				\$159.88	

# Electrohome 1302-1 (Medium RGB) 1302-2 (Hi-res RGB)

Super Corc	Option.	3209.0
Zenith		
ZVM 121 (	12" green)	\$139.8

# **Information & Orders** (603) 881-9855

Orders Only: (800) 343-0726 No Hidden Charges

FREE UPS shipping on all orders—No extra charge to use credit cards—COD orders accepted (\$10 fee added)—All products shipped factory fresh with full warranty (we are authorized for warranty work on many products—just ask)—No purchase orders, foreign or APO orders accepted—Minimum \$50 per order— Personal checks take 3 weeks to clear-This ad prepared in April.

# MODEMS

#### DC Haves

Hayes Micromode	n	١	11	١	N	/	Ге	r	n	ninal
Software		Ü						ı		\$319.88
Hayes 300 Baud.										\$224.88
Hayes 1200 Baud										

Novation	
Apple Cat 300	\$319.88
Appl > Cat 1200	\$609.88
Apple 1200bd Upgrade	
103 SmartCat	
103/212 3martCat	\$499.88
RS-232C Card	
Multi-Line Junction Box	. \$39.88

# **PERIPHERALS**

# Kensington System Saver Fan.

Premium Package—A 16K RAMCard, Z80 SoftCard, Videx VideoTerm w/soft video switch, & the

# **Mountain Computer**

CPS MultiFunction	on	ï		÷			Н	64	.8	8
RAMplus + 16K				v.		E	1	59	.8	8
RAMplus + 32K		i				E	11	79	.8	8
ROMplus +										
ROMwriter Card						8	1	54	.8	8
5mB Hard Disk										
10mB Hard Disk										

# Rana Systems

Saturn Syste		s	ı							
Elite 3 Disk Drive	ò					\$6	1	4.	88	3
Elite 2 Disk Drive										
Disk Controller	٠.				ì	\$1	0	4.	88	3
Elite 1 Disk Drive										

reort in the board	,,,,,,,,,,,,,,,,,,,,,,,,,,,,,,,,,,,,,,,
SSM AIO Multi-Function Card	<b>\$199.8</b> 8
Videx	

video remi				
VideTerm Com				
Enhancer II		 	\$10	9.88
Vista				
VISLA				

4 01						
101.8	Disk disks n 80 Ca					PARRE
Micio	2000	ard				6260



HIGH TECHNOLOGY AT AFFORDABLE PRICES



# **New Software**

# edited by Tom Woods

# Public Domain Software User Group Programs

CP/M Users Group and SIG/M Users Group programs are now available on Apple 5½-inch disks from Elliam Associates, Suite 47, 24000 Bessemer St., Woodland Hills, CA 91367.

Many programs are accompanied by document files of instructions. Games include Adventure and Startrek. There are utilities such as directory and file catalogers, disassemblers and format converters. Communications routines include file transfer protocols for use with modems as well as bulletin board supervisory programs for establishing your own RBBS.

Elliam sells the material in three ways: by the user group disk number, by category or by "custom-building" disks for you with a selection of specific user group files. Reader Service number 459.

# Mr. Krypto

Mr. Krypto is a program of word games designed for use by people of all ages. Unscramble topsy-turvy words, decode words and unravel zany sayings and famous quotations. Easy or more challenging options can be selected. Contact Micro Program Designs, 5440 Crestline Rd., Wilmington, DE 19808. Price is \$29.50. Reader Service number 440.

# Take a Risk!

Actuarial Microcomputer Software, 3915 A

Valley Court, Winston-Salem, NC 27106, offers the Risk Simulator, a program that uses the Monte Carlo method to estimate probability distributions associated with various risk situations. Applications range from the estimation of automobile maintenance expenses to employer self-funding of health care benefits. It runs on the Apple II Plus and IIe. Price is \$187.50. Reader Service number 441.

### Comsail I

Comsail I simulates a fast, 30-foot sailboat sailing in near identical conditions around a plotted course. The player's performance is rated with a numerical score. Text displays show boat speed, compass heading and elapsed time. All standard sailing dynamics are present in the program, including tacking into the wind, luffing and critical angle. Tips on sailing are given and help is available if the sailor runs into trouble. Contact Single Source Solution, 2699 Clayton Rd., Concord, CA 94519. Price is \$59.95. Reader Service number 442.

### **Bat-Stat**

Rainbow Computing Inc., 19517 Business Center Dr., Northridge, CA 91324, offers Bat-Stat, a program that keeps track of cumulative batting statistics for each player on a baseball or softball team.

Player and team statistics are given for the current game and for the season. Ten statistical categories are provided: At Bats, Runs, Hits, Batting Average, Doubles, Triples, Home Runs, Sacrifices, Walks, and Runs Batted In. Bat-Stat automatically computes batting averages. It runs on the Apple II Plus and IIe. Price is \$49.95. Reader Service number 443.

# Magic Crayon

Magic Crayon allows children to draw pictures and designs on the Apple II Plus and IIe computer's low-resolution graphics screen.

Drawing, color selection and other options are controlled with keystroke commands. Once a picture has been created, the young artist can store and redraw it at another time. The user makes decisions and gives the computer instructions. He/she can "teach" the computer to draw pictures and then watch as it reproduces on screen the pictures they have created.

Magic Crayon is recommended for preschool to fourth grade children. Contact C&C Software, 5713 Kentford Circle, Wichita, KS 67220. Price is \$35. Reader Service number 446.

### Crime Wave

In Crime Wave, a new game from Penguin Software, 830 4th Ave., Geneva, IL 60134, lawlessness is rampant in the Big City. The minions of crime have been rambunctious of late, and the police force has its hands full coping with the rampage. With killer ma-

chines, the criminals can destroy the forces of law and order. Hop into your blue Cruiser and round up the bank robbers before they get their Robot Rammers onto the streets and turn orderly traffic into a demolition derby. Price is \$19.95. Reader Service number 444.

# Hey Diddle Diddle

Hey Diddle Diddle, a collection of 30 classic nursery rhymes, is offered by Spinnaker Software, 215 First Street, Cambridge, MA 02142.

Hey Diddle Diddle is designed to help children understand how words and rhymes create poetry. It lets children take fragmented thoughts and rearrange them into coherent verse.

There are three different ways for children to play and learn. For pre-readers, Storytime is a continuous display of 30 rhymes with pictures and music. Storybook lets beginning readers see each rhyme formed in slow motion with words and pictures. For more advanced readers, Rhymegame presents two levels of play. The child can choose to unscramble either the first four lines or the entire eight-line rhyme. Price is \$29.95. Reader Service number 445.

# Quadrilaterals

A new program from Reader's Digest Services Inc., Pleasantville, NY 10570, combines the sounds and graphics of a video game with textbook quality instruction that introduces students to the basic properties of quadrilaterals.

The Quadrilaterals program is composed of 15 instructional units that cover all aspects of quadrilaterals—from types (squares, rectangles, parallelograms and trapezoids) and parts (vertices, sides, angles and diagonals) to related mathematical theorems. The program uses action illustrations to demonstrate different geometric concepts covered in the individual instructional units. Price is \$34.95. Reader Service number 447.

# Graph 'N' Calc

Desktop Computers Software, 303 Potrero St., Santa Cruz, CA 95060, offers a new Apple III version of Graph 'N' Cale, a graphics and statistical analysis program. Graph 'N' Cale allows Apple III users to prepare a variety of stacked and side-by-side bar charts, line charts, pie charts and combined line and bar charts.

The program includes a set of commonly used statistical and financial calculations. Complex calculations such as exponential smoothing, linear regression, net present value and internal rate of return are executed with a single keystroke. Price is \$249. Reader Service number 449.

#### Get the Idea

Getting the Main Idea is an educational game for the Apple II/II Plus that takes players around the world. As players pass each city, a graphic depicting an aspect of the city is displayed. When players land on designated spaces, they are given the opportunity to read a selection and give an answer.

In Context Clues, a player attempts to uncover a hidden treasure by winding in and out of paths leading to four different treasure sites. When landing on designated spots, the player gains a chance to define a word taken from a short reading selection. Both games are \$49.95. Contact Learning Well, 200 South Service Rd., Roslyn Heights, NY 11577. Reader Service number 448.

minal during time sharing operations. Supermodem may be modified for a variety of interactive environments through the use of Configurator, the second module. There are standard menu selections for interfacing with Compu-Serve. The program integrates video, keyboard and modem output devices. Contact Single Source Solution, 2699 Clayton Rd., Concord, CA 94519. Price is \$99.95. Reader Service number 450.

# Roll-a-File

Roll-a-File is a program that stores, retrieves and searches an electronic card

Circle 70 on Reader Service card.

1-800-431-1953 x831

file. Designed for salesmen, businessmen and other professionals who want to keep track of their clients on an electronic filing system, it allows the user to search for clients according to criteria such as name, age, account number and zip code.

Print-a-File is an adjunct to Roll-a-File. It allows the user to print mailing lists and phone lists using the same selection techniques as Roll-a-File.

Both programs run on the Apple II and are priced at \$79 and \$99, respectively. Contact Sophisticated Software, 650 Foothill Blvd., La Canada, CA 91011. Reader Service number 452.

# Stock Analyzer

N-Squared Computing, 5318 Forest Ridge Rd., Silverton, OR 97381, offers the Stock Analyzer. The program incorporates major technical analysis functions for a detailed study of individual stocks.

Capabilities include high-low-close-volume displays with linear or semilog auto-scaling, price-volume indicators, relative strengths, momentums, smoothing, averaging and point and figure charting. Price is \$295. Reader Service number 451.

### Flex-I-Term

Flex-I-Term is a telecommunications package that performs terminal support functions.

The first module—Supermodem—is a machine language terminal program that operates the ter-

# **Statistical Software** ELF and TWG/ARIMA statistical software **ELF** For Apple and CP/M ☐ factor analysis ☐ discriminant analysis ☐ stepwise regression with residuals and forecasting crosstabs ☐ uses Basic commands for transformations ☐ hi-res scattergram means, standard deviations, etc. □correlation coefficients □ 1 and 2 way ANOVA ☐ report writer ☐ t-test on means database manager WG/ARIMA For Apple □ Box-Jenkins package ☐ seasonal and non-seasonal models ☐ Box-Cox transformations ☐ identification, estimation and forecasting statistics. SSE grid, confidence intervals, etc. ☐ database manager Visa and Master Charge accepted. Call or write for information: THE WINCHENDON GROUP

3907 Lakota Rd. PO Box 10114 Alexandria, VA 22310.

1-800-942-1935 x831 (in New York)

# What's eating your Apple?

# Find out with Apple-Cillin II™

If you use your Apple for your business or profession, you probably rely on it to save you time and money. You can't afford to guess whether it is working properly or not. Now you don't have to guess. Now you can find out with Apple-Cillin II.

Apple-Cillin II is the comprehensive diagnostic system developed by XPS to check the performance of your Apple II computer system. Apple-Cillin II contains 21 menu driven utilities including tests for RAM memory, ROM memory, Language Cards, Memory Cards, DISK system, Drive Speed, Keyboard, Printer, CPU, Peripherals, Tape Ports, Monitors and more. These tests will thoroughly test the operation of your Apple, and either identify a specific problem area or give your system a clean bill of health. You can even log the test results to your printer for a permanent record.

Apple-Cillin II works with any 48K Apple system equipped with one or more disk drives.

To order Apple-Cillin II - and to receive information about our other products - Call XPS Toll-Free: 1-800-233-7512. In Pennsylania: 1-717-243-5373.

Apple-Cillin II: \$49.95. PA residents add 6% State Sales Tax.



# XPS, Inc.

323 York Road Carlisle, PA 17013

800-233-7512 717-243-5373

Apple is a registered trademark of Apple Computer Inc.

# CodeWriter

CodeWriter allows Apple II Plus and IIe users to design their own application programs without knowledge of computer programming. It automatically translates English into machine language.

Applications that can be developed by CodeWriter include payables and receivables, mailing lists, invoicing and inventory and production tracking. Price is \$399. Contact Dynatech Microsoftware Inc., 7847 N. Caldwell Ave., Niles, IL 60648. Reader Service number 453.

# **Attendance System**

Attendance Reporting System II provides reports that account for student absenteeism and tardiness.

It can accommodate a school of any size and provides eight user-defined absence categories such as illness, truancy and so on. Enrollment/withdrawal statistics are computed. Reports include the Daily Attendance Report, The Student History Report, and a wide variety of homeroom summary reports. Price is \$600. Contact School Office Software Systems, 3408 Dover Road, Durham, NC 27707. Reader Service number 455.

#### Disk Fixer

The Disk Fixer is a utility for manipulating, repairing and protecting data stored on disks. The full screen editor allows the user to examine and change any portion of a

disk, correct the space usage within files and lock out bad tracks on disks. Directories may be alphabetized for easy location of desired files. The display and search capabilities show where specific hex or ASCII data is located. The user can modify any data including binary files.

Disk Fixer can also be used to resurrect a deleted file, if that file has not been written over. The program is written in machine code for fast operation. Disk Fixer runs on the Apple II and IIe and is priced at \$49.95. Contact RCI Marketing, 19517 Business Center Drive, Northridge, CA 91324. Reader Service number 456.

# **Accounting System**

CMA Micro Computer, 55722 Santa Fe Trail, Yucca Valley, CA 92284, offers a new general ledger and payroll system for the Apple IIe, Success Desk Accounting System.

The system features a user-definable 200 account general ledger with a payroll element. The payroll element can handle weekly, bi-weekly, semi-monthly and monthly payroll with up to ten user-definable deduction fields. Current federal tax and Social Security tables are furnished, and federal law changes can be handled by user tax table changes. Three tax tables can be programmed for state or local taxes. Reports include a payroll journal, monthly deposit reports, quarterly audit reports and annual payroll re-caps. Price is \$349.95. Reader Service number 454.

# WITH THE ELECTRONIC BREADBOARD

- Determine causes of circuit failure, reducing time spent troubleshooting.
- Test and analyze analog circuits.
- Evaluate voltages, currents, impedance and frequency response of any circuit.
- Save circuit designs on cassette tape.
- Learn and verify electronic theory by entering sample circuits.

And much more. This CAD program is one of the best you can buy. Ideal for any electronic doughboy. Order your Electronic Breadboard today.



STOP WASTING HALF OF YOUR **DISKETTES!** 



Double your Diskette capacity by adding a second write protect notch - Perfectly, every time - with the new ALDERPUNCH.

At just \$29.95 (plus \$1.75 for shipping, handling, and insurance) the premium quality Alderpunch will pay for itself with your first box of Diskettes. Plus, our one-year unconditional warranty is your assurance of absolute satisfaction.

51/4" soft sector diskettes only (ie: Apple II/III, Commodore, Future Data, TI)

1100	ERSHOT'S 3 High Vista Drive nardson, Texas 75080	
Fill out the	his coupon & mail today.	IC783
YES, Send me	Alderpunches today!	10763
Name:		
Address:	City:	-
		·
Enclosed is a check of	or money order for \$29.9	5 for each


Alderpunch plus \$1.75 for shipping, handling and insurance. Texas residents must add 5% sales tax.

ALDERSHOT'S / 1103 High Vista Dr. / Richardson, Texas 75080

# Voice Machine Communications Inc.

# VOICE INPUT MODULE

for Apple II® & Apple II-E®



# DESCRIPTION

The VIM converts spoken words to commands or data for your application programs. The Voice Input Module has unexcelled spoken word recognition accuracy at an unmatchable price.



For ordering or information contact:

VOICE MACHINE COMMUNICATIONS, INC. 1000 S. Grand Avenue, Santa Ana, CA 92705

Phone (714) 639-6150

Trade Mark

# **FEATURES**

No application programming necessary Near perfect recognition 98%+ Unlimited vocabulary using eighty word/phrase subsets Recognizes anybody's voice

Multi-lingual recognition

Allows simultaneous input of voice and keyboard

# APPLICATIONS

The VIM is designed to add voice input to ANY existing Apple II application:

- Word Processing
- Education
- Business
- Graphics
- · Industrial Automation
- Programming
- · Data Input and Retrieval · Measurement, Inspection and Testing
  - Control Systems
  - · Games and Entertainment
  - · Aid for Handicapped

# VIM FOR APPLE II CONTAINS:

# Voice Input Module 2020C with:

- · 16 channel audio spectrum analyzer
- 6803 high speed microcomputer
- · 8K Bytes of RAM, 4K Bytes of ROM

# Voice Utility Diskette with:

- Vocabulary builder/editor
- Recognition software
- · Prompting vocabulary trainer · Vocabulary tester

Microphone, Users Manual, cables and connectors.

Mastercard Visa Accepted Dealer Inquiry Invited.

# 

Circle 5 on Reader Service card.

# CAPTURE

# COMPLETELY REDESIGNED. NOW, THE GRAPPLER + .

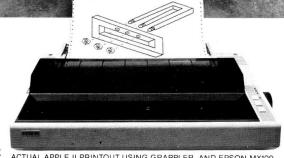
The original Grappler was the first graphics interface to give you hi-res screen dumps from your keyboard. The new Grappler + adds flexibility with on-board printer selection and 23 different commands for text and graphics. Exclusive *Dual Hi-Res Graphics* allow a side-by-side printout of graphics pages 1 and 2.

The Grappler + is compatible with the Apple II, II + , IIe and III\* computers. Its extensive printer menu has been expanded to include the Apple Dot Matrix, Okidata 84 and Star Gemini, along with most popular printers. In addition, the IDS Grappler + is currently available with color capability, including color graphics screen dumps.

**UP TO 64K BUFFER OPTION** An optional Bufferboard can now be added to all existing Grappler and Grappler + interfaces. See your Apple Dealer for details.


\*Requires additional software driver.

© Orange Micro, Inc. 1983



ACTUAL APPLE II PRINTOUT USING GRAPPLER AND EPSON MX100.

# **Printer Interface**



Apple is a registered trademark of Apple Computer, Inc.

# **NOW AVAILABLE** THE BUFFERE GRAPPLER

The best of both worlds...the **Buffered Grappler +** 


All of the popular Grappler + features with the time-saving benefits of a printer buffer.

- 16K of Buffer
- Expandable to 64K
- Interfaces with all popula matrix printers

Make the most of your Apple a printer, with the Grappler + or Buffered Grappler + .

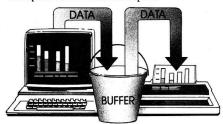


1400 N. Lakeview Ave., Anaheim, CA 92807 U.S.A. (714) 779-2772 Telex: 183511 CSM Foreign Dealer Inquiries Welcome



# If your printer uses your Apple more than you do, you need The Bufferboard.


If your Apple is locked into the "PRINT" mode so much that you've taken up solitaire to kill the boredom, you need a buffer. And if your computer is the Apple II or III, the only buffer for you is The Bufferboard. Expandable to 64K of storage, The Bufferboard stores an instantaneous **bucketful** of print data from your computer. Then it feeds the data to your printer at its own printing rate. Your Apple is set free from driving your printer and is ready for more data from you.



### Take your existing interface and buffer it!

Only The Bufferboard has a simple Interface-Docking System. No bulky boxes

or expensive power supplies are needed because The Bufferboard fits right into your Apple—and **docks** onto your existing printer interface. The result is convenient



and economical buffering of most popular printer interfaces, including the Grappler +  $^{\text{IM}}$  interface, Epson interface, and Apple printer interface. Thirty seconds and a single hook-up are all you need to end the printer waiting game forever.

# Up to 20 letter-size pages stored at a time.

The Bufferboard comes standard with 16K, and is expandable to 32K or 64K of buffering capacity with the addition of

memory chips. This "bucket" will hold up to 20 pages of a print job, allowing you freedom to use your Apple.

# The Bufferboard—designed exclusively for the Apple Computer. Specifications:

• Versions for Grappler + interface, Epson interface, Apple interface, and other popular printer interfaces • 16K buffer standard • Upgradeable to 32K or 64K • Automatic memory configuration • Automatic self test • Includes interface docking cable.

The Bufferboard is made by Ōrange Micro, Inc.; the same people who brought you the popular Grappler + printer interface. Both the Grappler + and The Bufferboard are now available at your local Apple dealer.




1400 N. Lakeview, Anaheim, CA 92807 U.S.A. (714) 779-2772 TELEX: 183511 CSMA

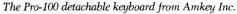





# **New Products**

# edited by Tom Woods







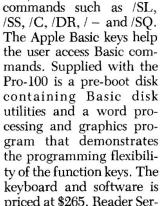
The FD-810 from Algol Technology Inc.

# Detachable Keyboard

Amkey Inc., 220 Ballardvale St., Wilmington, MA 01887, offers the Pro-100, a detachable keyboard for the Apple II/II Plus.

The Pro-100 offers 100 keys supporting all existing Apple functions. It includes horizontal and vertical cursor movement, separate number pad with enter key, auto-key, power-on indicator, 22 Visi-Calc keys and 25 Apple Basic keys.

The VisiCalc keys help the user access VisiCalc priced at \$265. Reader Service number 460.



# Disk Drive

The FDD-810 disk drive features a rear-panel, locked switch that overrides the write-protect notch on disks. The switch allows use of the reverse side of disks. It comes with a cable and connector for direct plug-in to the Apple. Price is \$350. Contact Algol Technology Inc., 303-3 Convention Way, Redwood City, CA 94063. Reader Service number 478.

# Fan-fold Checks

Synergistic Solutions, 4715 Shepherd Rd., Mulberry, FL 33860, offers fan-fold checks and accessories designed for use in the home or small cottage business.

The checks are 91/2 inches wide and are fanfolded three to a page. They can be used on any tractor, pin or friction feed printer capable of printing 10 characters per inch, 80 columns per line. Accessories include a data ring

checkbook for storage and dual window envelopes. A package of 200 checks, checkbook, dual window envelopes and a cassette version of the Checkbook-Checkwriter II program is priced at \$59.95. Reader Service number 474.


# Video Board

A video board that provides the Apple IIe with RGB video signals that enhance the resolution and color quality of the supplied composite video is available from Telemax Inc., 780 Lorraine Dr., Box 339, Warrington, PA 18976.

The VCB-2e can be used with 80-column text so that color graphics and text are displayed on one RGB monitor. Price is \$169. Reader Service number 475.

#### eRAM

Quadram Corporation, 4357 Park Drive, Norcross, GA 30093, offers eRAM-80, a peripheral card designed to double the



Fan-fold checks from Synergistic Software.



amount of text that can be displayed on the Apple IIe.

With eRAM 80 the display screen can be programmed for either standard 40-column or extended 80-column text display. It allows IIe users to switch between the two formats. It adds 40 extra characters to the IIe's regular 40-character format, allowing display of 80 characters per line. Price is \$159. Reader Service number 470.

# SooperSpooler

The SooperSpooler printer buffer contains 16K bytes of memory, one parallel input port and one parallel output port. Up to 127 character spaces can be converted to one byte to increase memory space for columnar documents.

Pages can be formatted to almost any parameters, and titles of up to 70 characters can be added to each page. Continuous readout of the amount of data stored—or the amount still to be printed—is indicated on the face of the Super-Spooler. The unit contains its own power supply and cabinet. Price is \$349. Contact Compulink Cor-

poration, 1840 Industrial Circle, Longmont, CO 80501. Reader Service number 476.

# Grappler

Orange Micro Inc., 1400 N. Lakeview Ave., Anaheim, CA 92087, offers a new printer interface, the Buffered Grappler Plus.

Memory expansion on the Buffered Grappler Plus is achieved with the installation of additional memory chips. Two chips increase buffering to 32K; six chips can boost printer memory to 64K. At 64K, 20 pages of text can be stored for printing, leaving the Apple ready for its next task.

Graphics features, accessible by command codes, include 90 degree rotation, double sizing and inverted printing. Text features include screen dumping, margin and page length setting, and wordaround. The Buffered Grappler Plus Mixed Mode Screen Dump allows graphics and text to be printed together. It is compatible with most dot matrix printers. Price is \$175. Reader Service number 477.

# P1 Printer

NEC Information Systems, 5 Militia Drive, Lexington, MA 02173, offers the PinWriter P1 dot matrix printer. The P1 is capable of printing at 180 characters per second in a high speed mode, and 90 characters per second in high density mode.

The P1 offers Centronics type interface; proportional spacing, bold face printing, elongated characters and continuous underline are standard features. Maximum print line length is 136 characters, and vertical line spacing can be set for three, four, six or eight lines per inch. Price is \$700. Reader Service number 472.

# APPIC/G

SSM Microcomputer Inc., 2190 Paragon Dr., San Jose, CA 95131, offers a parallel printer interface, the APPIC/G, for the Apple II and IIe. APPIC/G includes an APPIC interface card, cable and Graph-It graphics software.

The APPIC parallel interface works with any standard parallel printer.


With Graph-It, the user can print graphs, charts, equations, grids, logos and hi-res graphics. The APPIC/G package is \$129. Reader Service number 463.

# **EPS Keyboard**

The EPS Detachable Keyboard features 12 special function keys that give up to 48 commands when used with EPS PROM-WARE Modules. Each module comes with a special function label strip that identifies the commands programmed into the special function keys. The keyboard has a complete word processing layout with travel key switches and multi-function edit keys. Price is \$399. Contact Executive Peripheral Systems Inc., 800 San Antonio Rd., Palo Alto, CA 94303. Reader Service number 479.

# **Arcade Board**

The Arcade Board is a peripheral board that upgrades the color graphics and sound generating ca-



The SooperSpooler intelligent printer interface from Compulink Corporation.



The Pinwriter P1 Printer from NEC Information Systems Inc.

# ANOTHER DISCOVERY FOR **orangeers**

# THE ORANGEPEEL™ POWERFUL. EXPANDABLE. AT \$790, REMARKABLE.



Yesterday, buying a computer meant compromising. Powerful units carried powerful prices. Affordable units were little more than toys.

Today, there's the ORANGEPEEL. The powerful, expandable, highly versatile microcomputer priced at a remarkable \$790.

- FULLY APPLE II® COMPATIBLE.
- LANGUAGE FLEXIBILITY —
   Modular design permits the use of all disc based Apple II software, CP/M® UCSD-p\*
- MULTIPLE CPU's (as available).

- 76K RAM.
  - DISC BASED requiring standard Apple II drive.
    - DETACHED KEYBOARD Full ASCII upper and lower case.
      - HIGH AND LOW RESOLUTION B/W GRAPHICS.
      - 3 I/O SLOTS EXPANDABLE TO 7.
      - ORANGE BUS FOR INTERNAL EXPANDABILITY.
    - 6 MONTH REPLACEMENT WARRANTY (Extended one year optional).

THE **ORANGEPEEL** COMPUTER. We anticipate the future.

See your local ORANGE dealer today.

U.S.A. Distributor Compusource Inc. 3112 Hennepin Avenue South Minneapolis, Minn. 55408 612-827-2951

O

orange computers inc.
orange computers inc.
10-1495 bonhill road
misslssauga, ontario 15t 1m2
(416) 677-7782

\*Apple II is a registered trademark of Apple Computers Inc.
\*CP/M is a trademark of Digital Research Inc.
\*UCSD-p is a trademark of The Regents of The University of California.

Available in Canada, USA, Hong Kong, Singapore, Aus<u>tralia and Japan</u>




Your secretary types reports and revises project budgets on an Apple microcomputer. Why should you be stuck with the same pen and ink used by medieval alchemists? An ALIS automation system together with your Apple II can eliminate manual recording and setting of instruments. ALIS systems can work with pH meters, strain gauges, timers, positioners, microbalances, flow meters, BCD devices — in short almost ANY device which accepts or generates an analog or digital signal.

# ALIS makes automation easy

Each ALIS system is complete with preassembled hardware, from Apple interface to cabling, terminal box and test switches — as easy to install as a printer. ALIS' interface software lets your Applesoft programs talk directly with the real world at up to 10,000 data points per second. You can display your results immediately or off-line with ALIS' modifiable hi-res graphing system. Each ALIS system is thoroughly documented with over 150 pages of readable

manuals, including sample programs and application notes to assist in automating your lab.



# ALIS automation systems are available NOW in the following configurations:

 Precision Analog Input: ALIS/A12 \$1517 (16 channels, 0.024% Prec., 8 ranges, 100mV min)

 Analog Input: ALIS/A08 \$1149 (16 channels, 0.39% Prec., 5 Volts Full Scale)

• Analog Output: ALIS/AO (2 channels, 0.39% Prec., 10 Volts Full Scale)

Digital Input/Output: ALIS/DIO \$1600 (32 bi-directional channels, quad timers, interrupts)

 $\label{eq:Available soon: ALIS/MX256-256} \textbf{Available soon: ALIS/MX256-256} \ \textbf{channel analog input}.$ 

ALIS systems require a 48K APPLE, APPLESOFT, DOS 3.2/3 For detailed specifications and complete price schedule see your Apple dealer, or contact:

eco-tech, inc.

2990 Lake Lansing Rd. • P.O. Box 776 • East Lansing, MI 48823 (517) 337-9226

ALIS is a trademark of Eco-Tech, Inc. APPLE & APPLESOFT are trademarks of Apple Computer, Inc.



The EPS Detachable Keyboard features 12 special function keys.

pabilities of the Apple II. Some coin operated arcade machines (i.e., Moon Patrol, Star Gate and Donkey Kong) use the same video and sound chips that are used in the Arcade Board. The Arcade Board can be programmed entirely in Basic as well as machine language. Contact Third Millennium Engineering Corporation, 1015 Gayley Ave., Suite 394, Los Angeles, CA 90024. Price is \$250. Reader Service number 480.


#### Selectone Interface

Selectone Corporation, Computer Products Division, 28301 Industrial Blvd., Hayward, CA 94545, offers the AP-1 printer interface card for the Apple II Plus.

The AP-1, designed for use with the Selectone Micro-Typer System, features standard Centronics parallel protocol, including a cable assembly and connector for direct connection to the Micro-Typer interface kit. The AP-1 plugs directly into any one of the peripheral slots of the II Plus. Price is \$95. Reader Service number 471.

# Word Processing

In Word Processing with your Microcomputer, an introduction to word processing, readers learn how



The AP-1 printer interface from Selectone Corporation.

# HUNTINGTON COMPUTING

16K Ramboard (limited supply)	\$39.99
ATV RF Modulator	\$29.99
All CMS at a discount	•
All Compucovers at a disco	unt
All Hartley at a discount	
All Leraning Co. at a discou	ınt
All Math Čity at a discoun	t
All Sensible at a discoun	t

£155

£64

	All CMS at a discount	
	All Compucovers at a discou	unt
	All Hartley at a discount	
	All Leraning Co. at a discou	
	All Math City at a discount	
	All Sensible at a discount	
£3257	Alpha Plot	\$34.69
£3054	Apple Barrel II	\$17.69
£8982	Apple Key Chain	\$5.00
£8980	Apple Lapel Pin	\$3.00
£3259	Apple Mechanic	\$24.99
£1600	Apple Necklace	\$10.00
£1963	Apple Panic	\$25.39
£1668	Apple Spice	\$26.89
£3901	Apple Writer Extended	\$29.69
£154	Arcade Adapter	\$35.59
£1967	Arcade Machine	\$49.99
£1220	Atlantis	\$33.99
£2005	Bag of Tricks	\$33.89
£1960	Bank Street Writer	\$50.89
£3251	Beagle Bag	\$24.99
£1068	Beer Run	\$19.99
£2010	Beneath Apple Dos book	\$16.89
£2003	Beneath Apple Manor	\$25.39
£1223	Bolo	\$29.69
1921	Bomb Alley	\$50.89
19601	Bug Byter	\$40.29
17960	Business Pac 100	\$89.99
1458	Carverns of Freitag	\$25.39
18360	Ceemac	\$63.69
:8999	Child's Play	\$19.99
19860	Chinese Lessons	\$26.29
1707	City Dies at Night, A	\$25.39
19423	Comparative Shopping	\$26.29
17980	Compu Poem	\$15.95
1917	Comput-Math Algebra	\$33.89
1917	Computer Almanac	\$17.99
1763	Crimewave	\$14.99
		\$29.69
1222	Crisis Mountain	\$29.69
£7140 £6380	Cross Clues (SRA)	\$39.99
1720	Crossword Magic	\$29.69
		179.00
1607		\$33.89
11108	Dark Crystal	
17234	Delta Drawing	\$50.89
11126	Dictionary, The	\$79.99
17155	Diet Planning	\$21.19
4000	Disk Storage box (90 disks)	\$19.99
6509	Dolch Vocabulary	\$33.89
£3250	Doss Boss	\$20.39
16753	Dracula (educational)	\$29.69
±9015	ESP	\$14.99
13652	Electric Duet	\$25.39
12026	Electricity	\$10.19
17233	Face Maker	\$29.69
£6021	Family Roots	169.00
1131	Fiberbilt Case for Apple	\$59.00
13252	Flex Text	\$25.39
£68	Flip Sort disk holder	\$24.00
13260	Frame-Up	\$24.99
11106	French Mystery House	\$21.19
11131	Frogger	\$29.69
19017	GGA Lower Case Chip	\$14.99
1992	Galactic Adventure	\$50.89
9600	Game Show	\$34.29
9008	Generic Games	\$9.99
133	Gibson Light Pen \$	296.59

# Softlights

By Barbara Huntington

This ad should break in July so we'll talk about children's programs in honor of our daughter Melody's 4th birthday.

We really are getting good stuff for kids— Sticky Bear ABC, Sticky Bear Numbers, Sticky Bear Bop and Old Ironsides, all from Xerox are \$33.89 each.

We also have the prestigious Plato series from Control Data. Each one is \$50.99 (list is \$60). Some titles are French Vocabulary, German, Spanish, Computer Literacy, Fractions, Whole Numbers, Basic Number Facts, Physics Florentees. Decimals and Physics-Elementary Mechanics.

We had a holdup on the documentation for Child's Play, (We've got our daughter, Melody, on the cover naturally.) but by the time you read this it will finally be out. Melody loves the little ant that runs through a maze in one of the programs. We're moving with the trend for lower software prices so Child's Play is only \$19.99. It's great for preschoolers.

Also for preschoolers is Software Production's Alpha Beasts and Co. (ABC) (#7291) and Versa's Alphabet Squares (#7953), each at \$25.39. ABC has beautiful graphics. Alphabet Squares teaches beginning letters with a little face that moves. When your child moves the face onto the picture of an Indian for the letter I, the picture fills the whole screen. If the wrong answer is chosen, nothing happens — only positive reinforcement. We carry Spinnaker, Learning Company, DCM and many other educational products. For older kids, Harcourt-Brace has a good SAT program we sell for \$59.39 (#7080).

PROGRAMMERS

Fred likes the program Buywork from

Fred likes the program **Busywork** from Datum Consultants. It takes some of the drudgery out of programming by offering ready-to-use subroutines for your own program. Writing input routines, checking input, centering titles, writing title pages and menus are included. It has a 60-page booklet. a demo and gobs of good subroutines. #8400 for \$35.99. Lets hear it for Dale Ludwig, the author.

TAKING A STAND

Need a good stand that matches your Apple, holds drives, monitor and leaves room for your Super Fan? We have the (#34) Micro Stand 2.2 with solid steel construction still for only \$38.99 plus shipping. (We only charge \$2.00 shipping for software anywhere in the U.S., but we gotta charge more for hardware.)

Betty, Barbara, Becky, Sally, Pat, Madge, and Fred say "Hi!"

-Barb H

•	#9543	Integer Fix									 \$19.99
	#7975	Investment Decisions .									\$84.99
	#0000	Invoice Factory									\$99.99
	#6100	J&S Gradebook									\$29.29
	#87	Joystick, Kraft									\$55.19
	#6280	Kennedy Flight Planner									\$43.89
	#2151	Krell MÍT LOGO									\$76.39
	#8774	Learning to Understand	(	a	rd	C	af	a	lo	q	\$13.99
	#3350	Letter Perfect (special)									\$99.89
	#6022	Lineages									\$89.00
	#8261	Lovers and Strangers .									 \$25.39
	#1135	Lunar Leep (special) .									 \$19.99

		_
#2700	MCE Buying Wisely	\$38.19
#1866	MECC Historic Simulations	\$38.19
#6001	MX-100 Ribbon	\$9.99
#6000	MX-80 Ribbon	\$4.99
#6001	MX-80 Ribbon	\$4.99
#3391	Mastertype	\$33.89
#9380	Menu Generator	\$29.99
#2150	Micro Deutsch	152.89
#7550	Microaccountant	\$42.39
#1206	Microbe	\$38.89
#1640	Micro Cookbook	\$33.89
#1866	Miner 2049	\$33.99
#6450	Mother Goose Rhymes	\$22.39
#2108	Multiplan	199.00
#2662	Munch-a-bug	\$42.39
#9411	Nutrition	\$26.29
#8984	Pacman Ghost Pin	\$2.50
#1760	Pie Man	\$14.99
#1164	Pie Writer 80 col	
#3401	Pinball Construction Set	\$33.89
#6710	Population	\$21.09
#7650	Pornopoly	\$25.39
#9061	Prism	\$16.89
#3249	Pronto Doss	\$24.99
#923	RDF 1985	\$33.89
#8440	Rana Drive	
#9500	Recipe Handler	\$35.09
#1068	Repton	\$33.89
#1504	Rescue at Rigel (special)	\$17.99
#1421	Roadblock	\$25.39
#1475	Robot War	\$33.99
#300	S.C. Macroassembler	\$68.00
#1150	Sargon II	\$29.69
#1105	Screen Writer II	\$99.99
#1667	Sea Dragon	\$29.69
#1974	Sea Fox	\$25.39
#2908	Sensible Speller	
#7006	Sentence Diagramming	\$21.19
#1971	Serpentine	\$29.69
#2184	Sherwood Forest	\$29.69
#9019	Shift Key Mod	\$9.99
#1064	Sneakers	\$25.39
#7230	Snooper Troops #1	\$38.19
#1231	Snooper Troops #2	\$38.19
#1121	Soft Porn Adventure	\$25.39
#1780	Space Cadette	\$29.69
#6452	Spanish Hangman	\$26.99
#3654	Spider Raid	\$25.39



# UNTINGTON COMPUTING

Gibson Light Pen . . . . . . . . . . . . . . . \$296.59

ost Office Box 1297 orcoran, California 93212

oreign Orders 209-992-4481 In California 800-692-4146

Apple is a registered trademark of Apple Computer State Stat of Apple Computer, Inc

Outside Calif. 800-344-5106

We take MasterCard, American Express or VISA (Include card # and expiration date). California residents add 6% tax. Include \$2.00 for postage. Foreign and hardware extra. Foreign (excluding Canada): remit U.S. currency, checks on U.S. banks, use listed charge cards, or make direct wire transfers through Security Pacific Bank, Corcoran, for a \$6.00 charge. All overseas orders shipped by air. Send for free catalog. Prices subject to change without notice



# Daisy wheel quality without daisy wheel expense.

You need the quality print that a daisy wheel printer provides but the thought of buying one makes your wallet wilt. *The Selectric*<sup>TM</sup> *Interface*, a step-by-step guide to interfacing an IBM Selectric I/O Writer to your microcomputer, will give you that quality at a fraction of the price. George Young, co-author of *Microcomputing* magazine's popular "Kilobaud Klassroom" series, offers a low-cost alternative to buying a daisy wheel printer.

The Selectric™ Interface includes:

- step-by-step instructions
- ●tips on purchasing a used Selectric<sup>TM</sup>
- ●information on various Selectric™ models, including the 2740, 2980, and Dura 1041
- driver software for Z80, 8080, and 6502 chips
- •tips on interfacing techniques

With *The Selectric Interface* and some background in electronics, you can have a high-quality, low-cost, letter-quality printer. Petals not included.

Credit card orders call TOLL-FREE 1-800-258-5473. Or mail your order with payment plus \$1.50 shipping and handling to: Wayne Green Inc. Attn: Retail Book Sales, Peterborough, NH 03458.

Dealer inquiries invited.

ISBN 0-88006-051-4

128 pages

\$12.97

☐ Yes, I want <b>Selectr</b> copy plus \$1.50 for ship			8). Enclose	ed is \$12.97 per
□MASTER		□VISA		□AMEX
Card #		Е	xpires	
Signature				
Name	H. H.			
Address				
City		Ni El		
State and Zip				337B5S

microcomputers can be used to type business letters, keep track of mailing lists, help children with homework and keep a variety of records. Features standard to most word processors are discussed, and an overview of word processing software currently on the market is provided. Printers, special hardware and other supplies used in word processing are discussed. The book is \$19.95 (hardback) and \$13.95 (paperback). It is available at book stores or from Tab Books Inc., Blue Ridge Summit, PA 17214. Reader Service number 466.

panel provides audible and visual signals to the operator regarding paper movement, and a microprocessor based serial interface controller enables the user to access different baud rates and protocols.


ZIYAD Inc. also offers a Z-300 paper processor for the Qume 9 printer that provides all of the capabilities of the Z-200, as well as envelope feeding from an integral envelope tray. Price is \$2195 for the Z-200 and \$2695 for the Z-300. Reader Service number 465.

# **Paper Processors**

ZIYAD Inc., 100 Ford Rd., Denville, NJ 07834, offers the Z-200 paper processor for the Qume 5 printer. The Z-200 feeds sheets of paper into serial RS-232C letter quality impact printers from either of two paper trays. The Z-200 feeds cut paper of variable lengths and widths. The paper tray hold up to 200 sheets of paper. A control

#### Starwriter

The Starwriter F-10 printer features 8 bit parallel or RS-232C interfaces, built-in IEEE 488 interface, optional 2K buffer, low-noise operation and standard friction feed with optional bidirectional tractor feed. Price is \$1895. Contact Leading Edge Products Inc., 225 Turnpike St., Canton, MA 02021. Reader Service number 464.



The Z-300 and Z-200 paper processors atop a Qume Sprint 5 and Sprint 9 printers.

All orders shipped UPS if complete street address is given.

# **Power Supply**

High Technology Software Inc., Box 60406, 1611 NW 23rd St., Oklahoma City, OK 73146, offers a reserve power supply for the Franklin Ace computer.

The RBS-DC supplies instantaneous backup power for the computer and its peripherals during power outages and brownouts. Enough time (1 hour 45 minutes) is available to allow uninterrupted computer operation through temporary power failures. Price is \$325. Reader Service number 461.

# **Space Saver**

Compco Industries Inc., 159 W. Walnut St., Painesville, OH 44077, offers a home-use computer table that organizes microcomputer disk drives, monitor, printer, keyboard and manuals into one area. Features include a built-in printer slot and built-in cord and ribbon slot for tangle-free wires. The Compu-Table is made of steel with woodgrain tops. Price is \$53.95. Reader Service number 468.

#### **Taxan Interface**

TSK Electronics Corporation, 18005 Cortney Court, City of Industry, CA 91748, offers the Taxan 410-80, an 80-column and RGB interface card.

The card connects all Taxan RGBvision monitors with the Apple IIe. It gives the user a third color cursor for the use in text editing; 16 color, 40-column foreground/background; 16

color LORES with option of mixing 40-column fore-ground/background text; and 16 color MERES with option of mixing 80-column switch selectable color text. Price is \$199. Reader Service number 467.

# Voice Input Module

The Voice Input Module converts spoken words to commands or data and is designed to allow voice input with any Apple software including database management, word processing, graphics, business, education and games. Application vocabularies such as Applesoft Basic, Pilot and Controller can be

generated.

The Apple Voice Utility Software allows the user to build a vocabulary for specific application software. The user defines two character strings; the first is the spoken word or phrase to be understood by VIM, and the second interacts with the application program in response to a spoken word or phrase. The VIM 1 is designed for the Apple II and includes 2020C Printed Circuit Board, Voice Utility Program, DX-121 microphone and ribbon cables and connectors. Price is \$845. Contact Voice Machine Communications Inc., 10522 Covington Circle, Villa Park, CA 92667. Reader Service number 473.

Circle 93 on Reader Service card.

# If you're serious about VISICALC®, then you should know about


# VZ-A-CON"

That's because VIZ-A-CON is the exciting new consolidation system for VisiCalc users. Using your VisiCalc database, and without learning a new system, VIZ-A-CON will:

- Perform Consolidations—Automatic roll-ups of weeks into months into years, or departments into divisions into regions.
- Allow "What If" Questions in Three Dimensions— Get answers at any level of consolidation.
- Act as a Report Writer-To your VisiCalc database, with word processor interface.

VIZ-A-CON is another imagination enhancing product brought to you by **ABACUS ASSOCIATES**, (713) 666-8146, 6565 W. Loop S., Suite 240, Dept. 11, Bellaire, TX 77401. See your software dealer or order directly, (800) 547-5995, ext. 170. Visa/Mastercard accepted. Dealer inquiries invited.

Apple II, II+, IIE, TRS-80 I, III---\$ 99.95 + 3.95 S&H Apple III, TRS-80 II 12/16, IBM PC--\$139.95 + 3.95 S&H



The Compu-Table from Compco Industries Inc.

It's about cutting programming time by 60% or more, when you work with high level business or technical software on the Apple II and Apple IIe.

Imagine how nice it will be to have a hardware/ software combination that instantly cuts both processing and disk I/O time, without tax-

ing your patience or draining your computer.

Time is money and with your investment in vital hardware/software probably exceeding \$3000, we help reduce costs by speeding programs up to  $2\frac{1}{2}$  times or more. That's what we do for programs

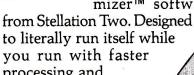
like PFS:FILE and many more.

It's about time for VITAMILL.™ Introducing the second generation co-processor board with Invisible Optimizer™ software

processing and

I/O delivery. Suggested retail \$449.00.

Other compatible programs include: Apple Graphics & Senior Analyst from Apple Computer, DSS/F-Addison Wesley, Business Software from Denver Software, Broderbund, State of the Art, Software Publishing and Versaform from Applied Software Tech.



Dealer inquiries welcomed. Send for our free brochure.

**■PROGRAM COMPLETED** 

EXECUTION TIME

M/O VITAMILL

ENTER YOUR SELECTION

2 MIN 40 SEC

**STELLATION TWO:** The Lobero Building Box 2342 · Santa Barbara, CA 93120 (805) 966-1140 · Telex 658439

Apple is a trademark of Apple Computer Corp. PFS is a trademark of Software Publishing.



# FREE

A six-pack of tasty

Apple\* Posters













Look for this poster display at your computer store.

Here's your chance to get any or all of these beautiful 16 x 24 posters Free! except for just a small postage/handling charge! Commissioned by Datamost, and painted by well-known computer artist, Art Huff, each is a unique experience in design that will grace your home or office.

To get your posters, visit your favorite computer store and pick up a coupon where you see the counter display shown below. Fill out the coupon and mail it to Datamost. For each individual poster you want Free, include a registration card from any Datamost software package. Send only \$1.75 postage/ handling fee with each order: (Note. Without a Datamost registration card, the Posters are available at only \$5.95 each, plus same postage/handling charge.)

Be the first to collect the entire series of these magnificent, exclusive, and FREE Apple\*posters from Datamost!



8943 Fullbright Ave., Chatsworth, CA 91311. (213) 709-1202 Copyright 1983 Datamost Inc.



\*The posters are exclusive products of Datamost, Inc. and are not connected with, or authorized by Apple Computer, Inc. Apple is a trademark of Apple Computer, Inc.

YES!	I Want To Participate in the Datamost
	FREE APPLE* POSTER OFFER

Please send me the posters indicated below at \$5.95 each plus postage/handling 61/2% sales tax for California residents Postage/handling charge \$1.75 Circle poster number:

Total: \_\_

Name\_ Address

State\_\_\_

\_\_\_\_\_Zip\_\_\_\_\_

Master\_ Send To:



8943 Fullbright Ave., Chatsworth, CA 91311 (213) 709-1202

